### West Virginia Business Report Card

Summary Data for Fiscal Year 2001-2002

January 15, 2003

1018 Kanawha Boulevard, East Suite 700 Charleston, WV 25301 **A Policy Commission Report** 

### West Virginia Higher Education Policy Commission

J. Michael Mullen, Chancellor

J. Thomas Jones, Chair Mary Clare Eros, Esq., Vice Chair Elliot G. Hicks, Esq., Secretary R. Ken Hall Kay Huffman Goodwin, Ex-Officio John R. Hoblitzell, Esq. Terry Sammons David L. Stewart, Ex-Officio Shawn R. Williams



### West Virginia Business Report Card

Summary Data for Fiscal Year 2001-2002

1018 Kanawha Boulevard, East • Suite 700 • Charleston, West Virginia 25301 • (304) 558-2101 • <a href="http://www.hepc.wvnet.edu">http://www.hepc.wvnet.edu</a>

Dr. John F. Thralls
Vice Chancellor for Administration

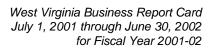
Mr. Richard B. Donovan Assistant Director of Facilities

Ms. Tahanna Adkins Purchasing Assistant II Mr. Roman Chuby
Data Systems Specialist Senior, WVNET



### **Table Of Contents**

Background on West Virginia Business Report Card	
Highlights on Efforts to Attract West Virginia Businesses	
Outreach Programs	
State of West Virginia Purchasing Card	
Bid Networks	
Bidder's Lists and Newspaper Advertisements	
Semi-annual Higher Education Purchasing Conferences	3
Legislative Changes in Higher Education Reform Legislation	3
Purchasing Rules and Procedures	5
West Virginia Business Report Card Format, Organization and Data	. 5
General Comments	. 5
Summary Reports (in this booklet)	
Institution Reports (in separate notebooks on file in the House and Senate Finance Committee Offices)	7
Institutional Recommendations for Improving Purchasing Procedures	. 9
Summary Expenditure Reports Institutions of Higher Education, Policy Commission Office and WVNET	. 11
Consolidated Report for the Higher Education Policy Commission	. 12
Bluefield State College	. 15
Concord College	. 17
Eastern WV Community and Technical College	. 19
Fairmont State College	
Glenville State College	
Marshall University	. 25
Shepherd College	. 27
Southern West Virginia Community & Technical College	. 29
West Liberty State College	
West Virginia Northern Community College	
West Virginia State College	
West Virginia School of Osteopathic Medicine	
West Virginia University	
· ·	





Potomac State College of West Virginia University	4
West Virginia University Institute of Technology	
West Virginia University at Parkersburg	4
Policy Commission Office	4
West Virginia Network for Educational Telecomputing	4



#### **Background on West Virginia Business Report Card**

The West Virginia Higher Education Policy Commission is pleased to submit the eighth annual West Virginia Business Report Card to the Finance Committees of the House of Delegates and the Senate pursuant to West Virginia Code §18B-5-8. This report provides information from all sixteen public colleges and universities, the Higher Education Policy Commission Office (Policy Commission) and West Virginia Network for Educational Telecomputing (WVNET) about:

- P the number of in-state, out-of-state and out-of-state vendors with West Virginia branches that the colleges, universities, Policy Commission and WVNET did business with during the 2001-02 fiscal year;
- P the dollar amount paid from state accounts to these vendors; and
- P the category of expenditures for which payments were made.

On July 1, 1999, Marshall University began using the SCT Banner Financial System (Banner), Shepherd College began using it on July 1, 2000, and as of July 1, 2002, all remaining institutions except West Virginia University and its regional campuses converted from the College and University Financial System (CUFS) to Banner. This is the last year CUFS will be used to generate reports for the West Virginia Business Report Card. CUFS was originally purchased in 1980 as the state-wide financial system for higher education and until FY 1999-00, it was used by all institutions except the Policy Commission, West Virginia Northern Community College and Eastern West Virginia Community and Technical College. This year the Commission Office, Northern and Eastern used the State's Financial

Information Management System (FIMS) to generate their reports as they have done in past years. Shepherd College also used FIMS this year.

WVU is using an Oracle financial system which was brought on line for the Main Campus in Morgantown and Potomac State College in FY 1999-00. WVU - Parkersburg and WVU Institute of Technology plan to convert to Oracle July 1, 2002.

Data in this year's Report Card indicates that, during the 2001-02 fiscal year, the Policy Commission, WVNET and the colleges and universities:

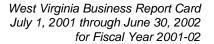
- P conducted business with 19,657 vendors:
- P paid \$218,185,759 to all vendors for goods and services; and
- P paid 60% of the total dollars spent for goods and services, almost \$131,196,000, to in-state vendors and out-of-state vendors with West Virginia branches.

#### <u>Highlights on Efforts to Attract West Virginia Businesses</u>

Efforts to reach West Virginia businesses and encourage them to do business with higher education institutions continued in FY 2002. Highlights of these efforts from the institutions that reported include:

#### Outreach Programs

- P <u>Marshall University</u>:
  - Uses the West Virginia Minority and Woman Owned Business Directory when sending out requests for bids.





- Advertised bids over \$25,000 in both the Huntington and Charleston newspapers.
- Hosted several product demonstrations on campus for local vendors.
- In mid-December 2001, hosted an open-house for more than 40 participating vendors.
- In March 2002, attended the vendor trade show at the Charleston Civic Center.
- Sent buyers to visit local vendors to promote doing business with Marshall.
- Sent representatives to the annual conference and product demonstration hosted by the National Association of Educational Buyers.

#### P West Virginia University:

- Several times in 2002, WVU hosted in-house training sessions for suppliers to explain how to do business with WVU. Specific examples were discussed with each supplier on how to improve their market share with the University.
- WVU utilized a database of minority and women owned West Virginia businesses in conjunction with the Small Business Administration to afford them the opportunity to bid on WVU solicitations.

### P Shepherd College:

 Maintains a vendor database of goods and services which is made available to departments within the college.

### P West Virginia School of Osteopathic Medicine:

 Meets periodically with vendors to ascertain the goods and services they offer, makes this information available to all departments within the institution to promote purchases from local vendors.

#### P WVNET:

- The WVNET 2001 conference, "Portal to the Future" was held September 24-26, 2002, at Lakeview Scanticon Resort in Morgantown. There were 38 vendors exhibiting products and many of these vendors were West Virginia businesses. Approximately 300 participants attended representing higher education, state, county and local governments, K-12, libraries, courtrooms and the public.
- WVNET established and awarded multiple vendor contracts, some with West Virginia vendors, for Compaq desktops, laptops, handhelds, and departmental and enterprise servers. These contracts allow the higher education institutions to purchase at the best educational discounts.
- P <u>State of West Virginia Purchasing Card</u>: The state VISA purchasing card has enabled the colleges and universities to purchase more from local businesses and to do it more efficiently, especially after the limit was increased to \$2,500. Increasing the limit to \$5,000 would be even more beneficial.
- Bid Networks: Marshall, WVU and many of the colleges continue to use the services of the two bid networks in West Virginia for major purchases. These networks serve only West Virginia businesses. The Regional Contracting Assistance Center (RCAC) and the Procurement Technical Assistance Center (PTAC) together reach all 55 counties. The West Virginia High Tech Consortium Foundation offers similar services to in-state vendors and is used by some institutions to distribute bid notices. The Policy Commission encourages institutions to use these bid networks as a convenient way to notify in-state businesses of



bidding opportunities.

- P <u>Bidder's Lists and Newspaper Advertisements</u>: All college and university purchasing offices place a strong emphasis on adding more West Virginia suppliers to their bidder's lists and they encourage departments within their institutions to purchase from in-state suppliers. All purchases requiring legal advertisements are run in local newspapers and/or West Virginia newspapers with regional and state-wide circulation.
- P Semi-annual Higher Education Purchasing Conferences: The higher education purchasing officers and buyers meet twice a year to discuss issues relevant to higher education purchasing. One of the major topics of discussion in these conferences is how to do more business with local and state-wide vendors.

#### Legislative Changes in Higher Education Reform Legislation

Higher Education reform legislation passed in the mid-nineties contained a number of positive changes relating to higher education purchasing in West Virginia Code §18B-5-4 through §18B-5-8. Many of these changes, or flexibility measures, were recommended by higher education officials to make purchasing more efficient and easier to manage, and to encourage more business with in-state vendors. Some portions of these Code Sections were amended by Senate Bill 653 passed in the 2000 legislative session, mainly to accommodate changes in the governance structure enacted elsewhere in SB 653. In the 2001 legislative session, Senate Bill 703 expanded on SB 653. In the purchasing area, SB 703 provided even greater flexibility to higher education institutions. Major provisions in the West Virginia Code governing higher education purchasing include:

- P The Commission and each governing board, under the coordination of the Vice Chancellor for Administration, has authority to purchase or acquire materials, supplies, equipment and printing.
- P The Commission is to promulgate rules governing and controlling acquisition and purchases in accordance with West Virginia Code §18B-5-4.
- P The Commission and/or governing boards must advertise for bids on all purchases exceeding \$25,000, and purchase through sealed competitive bidding or other acceptable governmental methods and practices.
- P Competitive bids are not required for purchases of \$5,000 and less.
- P Bids for printing services exceeding \$5,000 are to be advertised to any print shop affiliated with an institution of higher education and operated by classified employees.
- The Commission or each governing board, through the Vice Chancellor for Administration, may issue a check in advance to a company supplying postage meters for postage used by the boards and their institutions.
- P The Commission and governing boards are to maintain purchasing files for their purchases, and original purchasing documentation may be archived on microfilm or another equivalent method of duplication after being held for one year.
- P The Commission shall prescribe qualifications to be met by those

January 15, 2003



employed as buyers in accordance with West Virginia Code §18B-5-4.

- P Contracts and change orders to these contracts which in total do not exceed \$50,000, use terms and conditions or standardized forms previously approved by the Attorney General, and do not make substantive changes in the terms and conditions, are not required to be approved by the Attorney General. A list of those changes which the Attorney General deems to be substantive is to be published in the State Register.
- P Contracts that exceed \$15,000 are required to be filed with the State Auditor, but all contracts are available to the Auditor upon request.
- P Any governing board or the Commission may request the facilities and services of the state Director of Purchasing in the purchase and acquisition of materials, supplies, equipment and printing.
- P The governing boards and the Commission shall permit private institutions of higher education to purchase from contracts issued by the governing boards or Commission.
- P The Commission and governing boards may make purchases from the federal government or from federal government contracts if it is the most financially advantageous manner of making the purchase.
- P Independent performance audits of purchasing functions are to be performed at each institution every fiscal year by the Joint Committee on Government and Finance and paid for from funds

appropriated to the governing boards.

- P The Commission shall require each institution to notify and inform vendors of the provisions of West Virginia Code §5A-3-54, the "Prompt Pay Act of 1990."
- Vendors selling goods and services in excess of \$15,000 to the Commission and governing boards must be registered with the Director of the State Purchasing Division and pay the annual vendor registration fee, in accordance with West Virginia Code §5A-3-12.
- P The Commission and governing boards may dispose of surplus items by sealed competitive bids to the highest bidder or at public auction.
- P The Policy Commission is to make an annual report to the Finance Committees of the House and Senate by January 15th, for the previous year, identifying the entities with which the governing boards contracted. The Commission is to also provide information regarding the number of out-of-state entities receiving contracts, the number of in-state firms receiving contracts, the dollar amount of each contract, the commodity or service for which the contract was let, and recommendations, if any, on the manner in which purchasing procedures can be improved.

The Policy Commission and institutions appreciate the purchasing flexibility measures granted by the Legislature. They have made the higher education purchasing process more efficient, and have helped in attracting more in-state vendors to do business with the colleges and universities, the Policy Commission and WVNET.



#### **Purchasing Rules and Procedures**

The Policy Commission's procedural rule for purchasing became effective August 1, 2002, and replaced the rules issued by the State College System and the University System. Also, a Higher Education Purchasing Procedures Manual is in use to guide the institutions in managing purchasing, receiving, inventory of equipment and furniture, disposal of surplus property, and in making timely payment to vendors. Our plans are to update the Manual this fiscal year to reflect recent changes in processes and procedures.

### West Virginia Business Report Card Format, Organization and Data

General Comments: The institutional reports in this year's Report Card were compiled from data in the College and University Financial System (CUFS) which is being used for the last time, except for those from Marshall University, West Virginia University, Potomac State College, WVU-Parkersburg, West Virginia Northern Community College, Policy Commission and Shepherd College. West Virginia Northern's, the Policy Commission's and Shepherd's data were compiled from WVFIMS, the accounting system used by state agencies. At the beginning of FY 1999-00, Marshall converted from CUFS to the SCT Banner Financial System and used Banner data for this Report Card. As of July 1, 2002, the Policy Commission and all remaining institutions except WVU and its regional campuses converted to Banner. In this Report Card, WVU's, Potomac State's and WVU-Parkersburg's data was compiled from WVU's new Oracle financial system. In next year's report, WVUIT will also use Oracle to generate their reports.

The Report Card is organized around the West Virginia Department of Administration's object categories and object classes which are updated every year and are published prior to the beginning of each fiscal year in the Expenditure Schedule Instructions. Not all object categories are included in the Report Card, only those that may deal with vendor expenditures. For example, personal services, employee benefits, employee travel reimbursement, and most other non-vendor classifications are excluded; although, some employee reimbursements do appear in the Report Card if the expenditures are coded in the object classifications listed below. In most cases, payments to state agencies are also excluded in this report. The following object classes and categories are included in the Report Card:

#### P Current Expenses

020 Office Expense

021 Printing and Binding

022 Rental Expense (real estate, buildings, office space and meeting rooms)

023 Utilities

024 Telecommunications

025 Contractual and Professional Services

029 Vehicle Rental

030 Rentals (machine and miscellaneous)

031 Association Dues and Professional Memberships

032 Fire, Auto, Bond and Other Insurance

033 Food Products

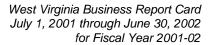
034 Clothing, Household and Recreational Supplies

035 Advertising and Promotional

036 Vehicle Maintenance Expense

037 Research, Educational and Medical

038 Maintenance Contracts





039 Manufacturing Supplies

040 Merchandise for Resale

042 Hospitality

043 Educational Training (Stipends)

045 Farm Expense

046 Subsistence

051 Miscellaneous

052 Training and Development

053 Postal and Freight

054 Computer Supplies

056 Attorney Legal Service Payments

057 Attorney Reimbursable Expenses

058 Miscellaneous Equipment Purchases

#### P Repairs and Alterations

061 Office and Communications Equipment Repairs

062 Research, Educational and Medical Equipment Repairs

063 Building and Household Equipment Repairs

064 Building Structure Repairs and Alterations

065 Vehicle Repairs

066 Routine Maintenance of Grounds

067 Farm and Construction Equipment Repairs

068 Other Repairs and Alterations

#### P Assets

070 Office and Communication Equipment

071 Medical Equipment

072 Research and Educational

073 Household Equipment and Furnishings

074 Building Equipment

075 Vehicles

076 Livestock, Farm and Construction Equipment

077 Books and Periodicals

078 Other Capital Equipment

120 Contractor Payments for Capital Asset Projects

121 Purchase of Materials and Supplies

122 Consultant Payments for Capital Asset Projects

143 Building Improvements

144 Reclamation of State Owned Property

148 Land Improvements

149 Land Purchases

150 Building Purchase or Construction

170 Computer Equipment

171 Computer Software

P Other Extraordinary Disbursements

088 Bond Sale Costs

089 Bank Costs

094 Miscellaneous Land Expense

153 Debt Service (Leases - Principal)

154 Debt Service (Leases - Interest)

All of the reports are divided into four main column headings which are titled:

P "West Virginia Vendors" -- vendors with a West Virginia "remit to" address.

P "Out-of-State Vendors" -- vendors with an out-of-state "remit to" address.

"Out of State Vendors with West Virginia Branch" -- vendors with an out-of-state "remit to" address that have branches in West Virginia.



P "Totals for all Vendors" -- reported in this column are the totals for all vendors.

Under the main column headings summarized above are three identical subheadings:

- P "Amount" -- identifies the total dollars expended.
- P "Percent" -- shows the percentage of the total dollars going to vendors for that particular grouping (object code).
- P "Number" -- shows the number of vendors or the number of transactions in the grouping (object code), depending on the report.

<u>Summary Reports (in this booklet)</u>: There are six summary reports listed below which include:

- P <u>Consolidated Report for the Higher Education Policy Commission</u>: This report consolidates the figures of the colleges, universities, the Policy Commission Office and WVNET, and presents consolidated totals and summaries for FY 2001-02 and for previous fiscal years.
- P Consolidated Report of Expenditures by Object Code and Object Class: This report summarizes expenditures by expenditure classification for all colleges, universities, the Policy Commission Office and WVNET using the data provided in the report below.
- P <u>Summaries of Expenditures for the Colleges, Universities, Policy</u> Commission Office and WVNET, by Object Category and Object

<u>Class</u>: These are the highest level summaries reported by expenditure classification (object class) and expenditure subclassification (object code) for the individual colleges, universities, the Policy Commission Office and WVNET.

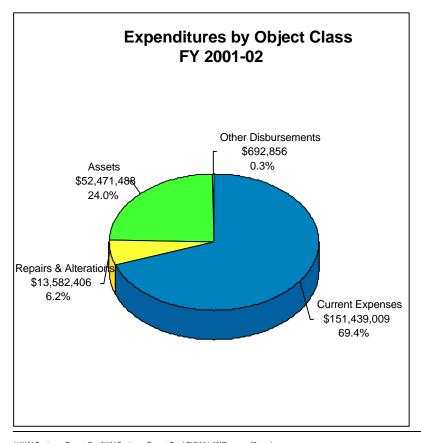
<u>Institution Reports (in separate notebooks on file in the House and Senate Finance Committee Offices)</u>: These notebooks contain the summary reports identified in the last bullet above, which are tabbed as "1" in the notebooks, as well as two other more detailed reports. The reports are explained as follows according to the tabs:

- P Tab 1: These are the highest level summaries reported by expenditure classification (object class) and expenditure subclassification (object code) for the individual colleges, universities, the Policy Commission Office and WVNET. This is the same report described in the last bullet above.
- P Tab 2: This report is a summary of expenditures for the colleges, universities, Policy Commission Office and WVNET by vendor name for each expenditure classification (object class) and expenditure subclassification (object code).
- P Tab 3: This report is a summary of expenditures (payments) by vendor name, sorted alphabetically, for the colleges, universities, Policy Commission Office and WVNET. It also identifies the number of transactions processed for each vendor throughout FY 2001-02.



#### **Observations**

Out of a total of 61 object codes included in this report, those in the Current Expenses object class account for the majority of dollars spent by the institutions.



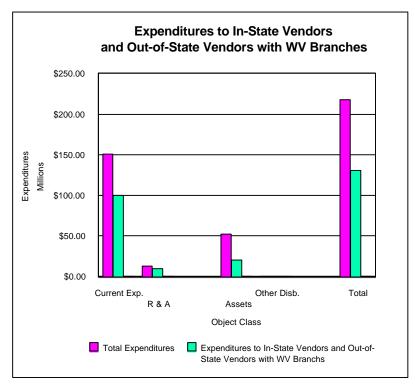
- P As indicated in the pie chart above, out of total expenditures of \$218,185,759, the Current Expenses object codes account for \$151,439,009, which is 69% of the total dollars spent by higher education institutions.
- P Repairs and Alterations object codes account for \$13,582,406, 6% of the total higher education expenditures.
- P Asset object codes account for \$52,471,488, 24% of total expenditures.
- P Other Disbursement object codes account for \$692,856, which is less than 1% of total expenditures.

The bar chart on the next page shows:

- P that 66% of Current Expense expenditures, \$100,409,673 out of a total of \$151,439,009, went to in-state vendors and out-of-state vendors with West Virginia branches.
- P for Repairs and Alterations, 74% of expenditures, \$9,982,442 out of a total of \$13,582,406, was paid to in-state vendors and out-of-state vendors with West Virginia branches.
- P 39% of total expenditures for Assets (equipment), more than \$20,390,114 out of a total of \$52,471,488, was paid to in-state vendors and out-of-state vendors with West Virginia branches.
- P 66% of total expenditures for Other Disbursements, \$413,767 out of \$692,856, was paid to in-state vendors and out-of-state vendors with West Virginia branches.



P Total expenditure for all categories was more than \$218,185,759. In-state vendors and out-of-state vendors with West Virginia branches received 60% of the total, more than \$131,196,000.



### <u>Institutional Recommendations for Improving Purchasing</u> Procedures

The institutions are pleased with the flexibility measures enacted by

the Legislature since the mid '90's. Overall, they have worked well in streamlining many of the purchasing processes, not only for the purchasing offices at the colleges and universities, but for vendors too. A Purchasing Advisory Council comprised of purchasing officers at the colleges, universities, Policy Commission and WVNET meets at least twice a year to work on and develop initiatives and programs of interest to higher education purchasing such as state-wide and open-end contracts, block purchases, continuing education and staff development, purchasing legislation, changes in the purchasing rules and policies of the Policy Commission, and revisions to the Higher Education Purchasing Manual.

Several recommendations, which are listed below, have been proposed by the institutions to improve purchasing procedures and processes. Almost all would require changes in the West Virginia Code to implement. Institutional recommendations include the following:

- P Increase the maximum limit for charges on the state issued VISA purchasing card from \$2,500 to \$5,000.
- P The West Virginia Code was modified two years ago so that Attorney General "approval as to form" is not required for purchases of \$50,000 and less if pre-approved terms and conditions or standardized forms are used. However, the Attorney General maintains that this does not apply to bonds and insurance for construction contracts and is requiring "approval as to form" for construction contracts less than \$50,000. The higher education Purchasing Officers believe this exemption should, as was the original intent of the Code change, apply to construction contracts of \$50,000 and less.



- P Allow the use of imaged documents to be sent electronically to state offices involved in the higher education procurement and payment process.
- P Provide for electronic transfer payments to vendors.
- P Allow institutions to enter or modify files directly in the Department of Finance and Administration's records without prior permission.
- P Allow faxed documents to serve as originals in processing state documents.
- P Allow higher education institutions to use the contracts issued by cooperative buying groups such as the American Hospital Association in the same manner as they are able to use contracts issued by the General Services Administration (GSA) and other federal agencies.
- P Allow higher education institutions to lease office space and other facilities directly.
- P Code provisions concerning encumbrance of higher education

- purchase orders should be changed to match the dollar threshold currently in Code for formal bidding of higher education purchases, or the threshold for "approval as to form" by the Attorney General.
- P The threshold for registering vendors with the State Purchasing Division should be changed to match the dollar threshold currently in Code for formal bidding of higher education purchases, or the threshold for "approval as to form" by the Attorney General, or eliminate it altogether.
- The threshold for filing contracts and purchase orders with the State Auditor should be changed to match the dollar threshold currently in Code for formal bidding of higher education purchases, or the threshold for "approval as to form" by the Attorney General. All contracts and purchase orders would still be available to the Auditor upon request.

The Purchasing Advisory Council will continue to appraise how the higher education purchasing system is meeting the needs of the institutions and make any recommendations concerning the outcome of this appraisal process to the Policy Commission and Legislative Committees.

10



Summary Expenditure Reports
Institutions of Higher Education, Policy Commission Office and WVNET

### Consolidated Report Higher Education Policy Commission

Summary Report Card of West Virginia Businesses for Fiscal Year 2001-02 July 1, 2001 through June 30, 2002

	West Virgi	nia Vendor	S	Out-of-State Vendors			Out-of-St with West V	ate Vendor 'irginia Bra	_	Totals for all Vendors			
	Amount	Percent	Number	Amount	Percent I	Number	Amount	Percent	Number	Amount	Percent	Number	
Bluefield State College	\$3,466,419.55	63%	386	\$1,723,963.51	31%	452	\$305.297.77	6%	9	\$5,495,680.83	100%	847	
Concord College	\$5,691,842.01	56%	675	\$3,120,679.04	31%	744	\$1,348,694.07	13%	41	\$10,161,215.12	100%	1,460	
Eastern WV Community & Tech. College	\$381,272.46	43%	112	\$511,691.90	57%	128	\$0.00	0%	0	\$892,964.36	100%	240	
Fairmont State College	\$6,025,856.22	44%	1,425	\$3,115,076.54	23%	608	\$4,410,249.44	33%	174	\$13,551,182.20	100%	2,207	
Glenville State College	\$1,893,358.19	44%	573	\$722,751.03	17%	111	\$1,671,721.89	39%	108	\$4,287,831.11	100%	792	
Marshall University	\$19,867,441.08	64%	1,547	\$8,020,272.03	26%	950	\$2,997,773.27	10%	129	\$30,885,486.38	100%	2,626	
Shepherd College	\$1,234,824.15	9%	500	\$12,847,174.32	91%	946	\$0.00	0%	0	\$14,081,998.47	100%	1,446	
Southern WV Community & Tech. College	\$2,515,623.00	56%	528	\$1,527,074.85	34%	401	\$429,373.48	10%	64	\$4,472,071.33	100%	993	
West Liberty State College	\$1,895,872.34	25%	890	\$5,562,263.73	75%	481	\$1,233.63	0%	2	\$7,459,369.70	100%	1,373	
West Virginia Northern Community College	\$487,998.91	28%	211	\$1,224,361.37	72%	231	\$0.00	0%	0	\$1,712,360.28	100%	442	
West Virginia State College	\$3,654,131.63	42%	456	\$3,565,497.48	41%	308	\$1,546,184.37	18%	35	\$8,765,813.48	100%	799	
WV School of Osteopathic Medicine	\$3,837,260.24	66%	373	\$1,524,422.91	26%	209	\$427,878.30	7%	25	\$5,789,561.45	100%	607	
West Virginia University	\$30,068,345.64	33%	1,798	\$35,799,629.89	40%	2,129	\$24,036,755.13	27%	195	\$89,904,730.66	100%	4,122	
Potomac State College of WVU	\$861,068.56	36%	157	\$483,883.69	20%	193	\$1,019,930.25	43%	55	\$2,364,882.50	100%	405	
WVU Institute of Technology	\$2,863,571.86	52%	377	\$1,300,572.00	24%	195	\$1,293,839.01	24%	16	\$5,457,982.87	100%	588	
West Virginia University at Parkersburg	\$815,845.37	32%	114	\$914,876.62	35%	107	\$858,665.26	33%	48	\$2,589,387.25	100%	269	
Policy Commission Office	\$963,420.96	39%	150	\$1,519,572.90	61%	120	\$0.00	0%	0	\$2,482,993.86	100%	270	
WV Network for Educational Telecomputing	\$2,337,594.72	30%	100	\$3,505,997.65	45%	45	\$1,986,654.51	25%	26	\$7,830,246.88	100%	171	
Totals for Fiscal Year 2001-02	\$88,861,746.89	41%	10,372	\$86,989,761.46	40%	8,358	\$42,334,250.38	19%	927	\$218,185,758.73	100%	19,657	

#### Comparison between data in this year's report and last seven years:

	West Virg	inia Vendo	ors	Out-of-St	-of-State Vendors Out-of-State Vendors with West Virginia Branch				Totals for	s		
	Amount	Percent	Number	Amount	Percent	Number	Amount	Percent	Number	Amount	Percent	Number
Totals for Fiscal Year 2001-02	\$88,861,746.89	41%	10,372	\$86,989,761.46	40%	8,358	\$42,334,250.38	19%	927	\$218,185,758.73	100%	19,657
Totals for Fiscal Year 2000-01	\$101,250,846.98	47%	11,228	\$84,430,684.08	39%	9,603	\$30,899,860.64	14%	770	\$216,536,391.70	100%	21,601
Totals for Fiscal Year 1999-00	\$123,172,013.87	55%	11,806	\$77,902,680.04	35%	10,521	\$23,138,142.36	10%	779	\$224,212,836.27	100%	23,106
Totals for Fiscal Year 1998-99	\$101,763,033.11	50%	12,237	\$82,702,860.30	40%	13,697	\$24,795,683.50	10%	1,058	\$209,261,576.91	100%	26,992
Totals for Fiscal Year 1997-98	\$91,288,151.20	47%	16,256	\$79,236,763.85	40%	21,033	\$25,733,711.16	13%	1,504	\$196,258,626.21	100%	38,793
Totals for Fiscal Year 1996-97	\$76,849,759.87	44%	16,443	\$74,104,875.77	42%	22,875	\$23,928,340.98	14%	1,507	\$174,882,976.62	100%	40,825
Totals for Fiscal Year 1995-96	\$72,721,375.35	42%	16,243	\$67,823,989.59	40%	23,386	\$30,966,836.64	18%	1,463	\$171,512,201.58	100%	41,092
Totals for Fiscal Year 1994-95	\$75,127,531.64	44%	16,710	\$68,017,924.00	40%	25,746	\$25,942,637.58	15%	1,318	\$169,088,093.22	100%	43,774
Difference between this year and last year	(\$12,389,100.09)	-6%	(856)	\$2,559,077.38	1%	(1,245)	\$11,434,389.74	5%	157	\$1,649,367.03		(1,944)

Note #1: The "Percent" columns above show the percentage of the total dollar amount of expenditures going to in-state vendors, out-of-state vendors and out-of state vendors with West Virginia branches.

## CONSOLIDATED REPORT OF EXPENDITURES BY OBJECT CODE AND OBJECT CLASS HIGHER EDUCATION REPORT CARD OF WEST VIRGINIA BUSINESSES EQUIPMENT, COMMODITIES AND SERVICES FOR FISCAL YEAR 2002 JULY 01, 2001 THROUGH JUNE 30, 2002

021 PRINTING & BINDING 1,920,909.52		
021 PRINTING & BINDING 1,920,909.52		
052 TRAINING & DEVELOPMENT       324,071.58       52%       451       266,305.01       42%       117       36,835.45       6%       11         053 POSTAL & FREIGHT       1,175,403.63       51%       143       586,596.81       25%       129       560,811.79       24%       39       2         054 COMPUTER SUPPLIES       300,693.04       13%       61       1,421,839.50       59%       221       667,992.27       28%       23       2	312,928.24 100% 2,366,301.68 100% 969,311.45 100% 955,304.63 100% 10,147.84 100% 4,317,987.43 100% 3,040,866.55 100% 964,088.97 100%	831 268 130 223 392 6,402 98 185 810 30 2 362 861 161 1,436 289 0 634 339 448 47 0 810 579 311 305 23
057 ATTORNEY REIMBURSABLE EXPENSES 15,120.77 75% 8 4,988.40 25% 1 0.00 0% 0	20,109.17 100%	9
	2,954,688.79 100%	487
TOTAL CURRENT EXPENSE \$64,445,908.19 43% 9,226 \$51,029,335.58 34% 6,570 \$35,963,765.22 24% 676 \$151,  REPAIRS & ALTERATIONS	1,439,008.99 100% 16	6,472
063 BUILDING & HOUSEHOLD EQUIP. REPAIRS 1,277,197.77 42% 111 525,706.83 17% 49 1,212,650.51 40% 30 3 064 ROUTINE MAINTENANCE OF BUILDINGS 3,545,169.29 52% 258 1,976,539.54 29% 100 1,296,490.13 19% 30 6 065 VEHICLE REPAIRS 168,569.35 32% 42 107,631.64 20% 22 251,169.04 48% 7	376,171.56 100% 308,356.79 100% 3,015,555.11 100% 6,818,198.96 100% 527,370.03 100% 1,291,123.89 100% 94,625.94 100%	106 104 190 388 71 123 25

## CONSOLIDATED REPORT OF EXPENDITURES BY OBJECT CODE AND OBJECT CLASS HIGHER EDUCATION REPORT CARD OF WEST VIRGINIA BUSINESSES EQUIPMENT, COMMODITIES AND SERVICES FOR FISCAL YEAR 2002 JULY 01, 2001 THROUGH JUNE 30, 2002

EQUIPMENT, COMMODITY OR SERVICE	WEST VIRGIN AMOUNT		OOR NUMBER	OUT OF STA AMOUNT		OOR NUMBER	OUT OF STA WITH WES BRANCH AMOUNT	T VIRGIN OFFICE	NIA	TOTALS FOR A AMOUNT		OORS NUMBER
ASSETS												
070 OFFICE & COMMUNICATIONS EQUIPMENT 071 MEDICAL EQUIPMENT 072 RESEARCH & EDUCATIONAL EQUIPMENT 073 HOUSEHOLD EQUIP. & FURNISHINGS 074 BUILDING EQUIPMENT 075 VEHICLES 076 LIVESTOCK, FARM & CONSTRUCTION EQUIPMENT 077 BOOKS & PERIODICALS 078 OTHER CAPITAL EQUIPMENT 120 CONTRACTOR PAYMENTS FOR CAPITAL ASSET PROJE 121 PURCHASE OF MATERIALS AND SUPPLIES 122 CONSULTANT PAYMENTS FOR CAPITAL ASSET PROJE 143 BUILDING IMPROVEMENTS 144 RECLAMATION OF STATE OWNED PROPERTY 148 LAND IMPROVEMENTS 149 LAND PURCHASES 150 BUILDING PURCHASE OR CONSTRUCTION 170 COMPUTER EQUIPMENT	1,026,873.72 9,100.07 1,232,169.31 1,204,170.05 1,382,794.89 1,035,229.74 250,588.57 267,830.08 194,760.23 23,200.00 0.00 1,222,653.80 2,834,731.96 0.00 658,517.02 2,281,236.81 2,621,053.50 1,85,979.55 47,327.82	46% 5% 15% 75% 83% 97% 57% 4% 100% 0% 77% 56% 0% 91% 100% 64% 9%	49 2 54 30 39 24 16 101 39 1 0 9 53 0 16 9	834,168.66 170,640.11 6,513,132.57 282,944.76 154,797.40 10,822.31 137,004.57 5,163,345.35 742,380.23 0.00 364,491.17 2,137,960.39 0.00 60,565.55 0.00 1,460,199.69 11,214,665.48 2,834,255.45	38% 93% 81% 18% 9% 1% 31% 83% 64% 0% 23% 42% 0% 36% 86% 86% 94%	71 9 345 23 12 2 10 547 85 0 0 7 17 0 3 0 3 143 149	361,671.88 3,569.50 338,865.19 123,222.97 118,563.38 21,636.75 50,034.54 783,885.42 224,120.84 0.00 0.00 67,749.91 0.00 1,440.00 0.00 0.00 0.00 696,533.71	2% 4% 8% 7% 2%	21 2 17 12 9 2 3 24 13 0 0 0 0 3 0 1 0 0	2,222,714.26 183,309.68 8,084,167.07 1,610,337.78 1,656,155.67 1,067,688.80 437,627.68 6,215,060.85 1,161,261.30 23,200.00 0.00 1,587,144.97 5,040,442.26 0.00 720,522.57 2,281,236.81 4,081,253.19 13,097,178.74	100% 100% 100% 100% 100% 100% 100% 100%	141 13 416 65 60 28 29 672 137 1 0 16 73 0 20 9 4 196
TOTAL ASSETS	\$17,478,217.12	33%	491	\$32,081,373.69	61%	1,426	\$2,911,897.10	6%	132	\$52,471,487.91	100%	2,049
OTHER DISBURSEMENTS												
088 BOND SALE COSTS 089 BANK COSTS 094 MISCELLANEOUS LAND EXPENSE 153 DEBT SERVICE (LEASES - PRINCIPAL) 154 DEBT SERVICE (LEASES - INTEREST)  TOTAL OTHER DISBURSEMENTS	0.00 374,824.12 5,925.00 0.00 0.00 \$380,749.12	0% 89% 100% 0% 0% 55%	0 9 6 0 0	0.00 11,126.90 0.00 160,638.05 107,323.83 \$279,088.78	0% 3% 0% 100% 100% 40%	0 7 0 4 4	0.00 33,018.21 0.00 0.00 0.00 \$33,018.21	0% 8% 0% 0% 0% 5%	0 4 0 0 0	0.00 418,969.23 5,925.00 160,638.05 107,323.83 \$692,856.11	0% 100% 100% 100% 100%	0 20 6 4 4 34
FISCAL YEAR TOTAL	\$88,861,746.89	41%	10,372	\$86,989,761.46	40%	8,358	\$42,334,250.38	19%	927	\$218,185,758.73	100%	19,657

### BLUEFIELD STATE COLLEGE HIGHER EDUCATION REPORT CARD OF WEST VIRGINIA BUSINESSES EQUIPMENT, COMMODITIES AND SERVICES FOR FISCAL YEAR 2002 JULY 01. 2001 THROUGH JUNE 30. 2002

OUT OF STATE VENDOR WITH WEST VIRGINIA OUT OF STATE VENDOR TOTALS FOR ALL VENDORS WEST VIRGINIA VENDOR **BRANCH OFFICE** EQUIPMENT. COMMODITY OR SERVICE AMOUNT PCT NUMBER AMOUNT PCT NUMBER AMOUNT PCT NUMBER **AMOUNT** PCT NUMBER **CURRENT EXPENSE** 020 OFFICE EXPENSE 101.296.20 77% 12 31.061.80 23% 0.00 0% 0 132.358.00 100% 35 47 021 PRINTING & BINDING 48.738.49 64% 9 27,056.26 36% 10 0.00 0% 0 75.794.75 100% 19 022 RENTAL EXPENSE 100.731.92 100% 3 0.00 0% 0 0.00 0% 0 100.731.92 100% 3 023 UTILITIES 221.944.60 48% 15 42.608.03 9% 1 196.560.80 43% 461 113 43 100% 17 1 024 TELECOMMUNICATIONS 171.460.97 22.529.02 13% 7 65.538.25 38% 4 83.393.70 49% 2 100% 13 025 CONTRACTUAL & PROFESSIONAL 508.889.88 86% 60 83.934.07 14% 40 0% 592.823.95 100% 100 0.00 0 029 VEHICLE RENTAL 7.343.99 100% 0% 0 0.00 0% 7.343.99 100% 4 0.00 0 4 030 RENTALS (MACHINES & MISC.) 2,768.27 72% 4 1,096.00 28% 2 0.00 0% 0 3,864.27 100% 6 031 ASSOC, DUES & PROFESSIONAL MEMBERSHIPS 16.550.00 33% 9 33.345.00 67% 26 0.00 0% 0 49.895.00 100% 35 032 FIRE, AUTO, BOND & OTHER INSURANCE 89% 2 74.995.00 1 9.188.17 11% 1 0.00 0% 0 84.183.17 100% 033 FOOD PRODUCTS 0% 0.00 0 0.00 0% 0 0.00 0% 0 0.00 0% 0 034 CLOTHING, HOUSEHOLD & RECREATION SUPPLIES 52,515.21 69% 24,122.09 31% 20 0.00 0% 76,637.30 100% 36 16 0 86,281.47 035 ADVERTISING & PROMOTION 88% 32 12% 16 20.39 0% 49 75,554.89 10,706.19 100% 036 VEHICLE OPERATING EXPENSE 27,830.27 72% 3 205.00 1% 10,648.30 28% 2 38,683.57 100% 6 1 037 RESEARCH, EDUCATIONAL & MEDICAL SUPPLIES 66.219.21 51% 18 62.676.15 49% 87 0.00 0% n 128.895.36 100% 105 038 ROUTINE MAINTENANCE CONTRACTS 40.967.57 61% 8 26.340.85 39% 5 0.00 0% n 67.308.42 100% 13 039 MANUFACTURING SUPPLIES 32.11 100% 0 0.00 0% 0 0.00 0% 0 32.11 100% 0 040 MERCHANDISE FOR RESALE 697.837.16 78% 47 53 192.554.81 22% 6 0.00 0% 0 890.391.97 100% 042 HOSPITALITY 10.727.28 6 9% 7 91% 1.084.00 1 0.00 0% 0 11.811.28 100% 043 EDUCATIONAL TRAINING (STIPENDS) 0.00 0% 0 0.00 0% 0 0.00 0% 0 0.00 0% 0 0 045 FARM EXPENSE 0.00 0% 0 0.00 0% 0 0.00 0% 0 0.00 0% 046 SUBSISTENCE 0.00 0% 0 0.00 0% 0 0.00 0% 0 0.00 0% 0 70 051 MISCELLANEOUS 96,344.37 85% 47 16,225.62 14% 22 960.00 1% 113,529.99 100% 2 052 TRAINING & DEVELOPMENT 6,118.03 49% 6,353.63 51% 1 0.00 0% 0 12,471.66 100% 3 053 POSTAL & FREIGHT 31,407.48 54% 4 26,659.73 46% 4 0.00 0% n 58,067.21 100% 8 054 COMPUTER SUPPLIES 2 84% 2,061.12 16% 10,501.21 12 0.00 0% Ω 12,562.33 100% 14 056 ATTORNEY LEGAL SERVICE PAYMENTS 22.709.98 100% 2 0.00 0% n 0.00 0% 0 22.709.98 100% 2 057 ATTORNEY REIMBURSABLE EXPENSES 438.20 100% 0 0.00 0% 0 0.00 0% 0 438.20 100% 0 058 MISCELLANEOUS EQUIPMENT PURCHASES 84,319.04 42% 24 117,915.13 58% 69 0.00 0% 0 202,234.17 100% 93 **TOTAL CURRENT EXPENSE** 294 38% 7 \$1,815,586.94 53% \$1,294,454.34 404 \$291.583.19 9% \$3,401,624.47 100% 705 **REPAIRS & ALTERATIONS** 061 OFFICE & COMMUNICATIONS EQUIP. REPAIRS 43,599.32 94% 6 2,771.23 6% 2 0.00 0% 0 46,370.55 100% 8 062 RESEARCH, EDUCATION & MED. EQUIP. REPAIRS 9,180.39 72% 7 3,500.01 28% 5 0.00 0% 0 12,680.40 100% 12 063 BUILDING & HOUSEHOLD EQUIP. REPAIRS 98% 4,270.50 2% 200,047.93 10 3 0.00 0% 0 204,318.43 100% 13 064 ROUTINE MAINTENANCE OF BUILDINGS 165,541.82 89% 29 6,574.88 4% 4 13,127.75 7% 185,244.45 100% 34 065 VEHICLE REPAIRS 18,047.77 100% 2 0.00 0% 0 0.00 0% 0 18,047.77 100% 2 066 ROUTINE MAINTENANCE OF GROUNDS 45,546.28 100% 0.00 0% 0 0.00 0% 45,546.28 100% 8 Ω 8 067 FARM & CONSTRUCTION EQUIP. REPAIRS 0.00 0% 0 0.00 0% 0 0.00 0% 0 0.00 0% 0 068 OTHER REPAIRS & ALTERATIONS 492,808.16 99% 14 6,613.01 1% 4 586.83 0% 1 500,008.00 100% 19 **TOTAL REPAIRS & ALTERATIONS** 96% 76 \$23,729.63 2% 18 \$13,714.58 2 \$1,012,215.88 100% 96 \$974,771.67 1%

## BLUEFIELD STATE COLLEGE HIGHER EDUCATION REPORT CARD OF WEST VIRGINIA BUSINESSES EQUIPMENT, COMMODITIES AND SERVICES FOR FISCAL YEAR 2002 JULY 01, 2001 THROUGH JUNE 30, 2002

EQUIPMENT, COMMODITY OR SERVICE	WEST VIRGIN AMOUNT	IIA VENDO PCT N		OUT OF STA AMOUNT	TE VENDO		OUT OF STA WITH WEST BRANCH AMOUNT	VIRGIN	IIA	TOTALS FOR A AMOUNT		DORS NUMBER
ASSETS												
070 OFFICE & COMMUNICATIONS EQUIPMENT 071 MEDICAL EQUPMENT 072 RESEARCH & EDUCATIONAL EQUIPMENT 073 HOUSEHOLD EQUIP. & FURNISHINGS 074 BUILDING EQUIPMENT 075 VEHICLES 076 LIVESTOCK, FARM & CONSTRUCTION EQUIPMENT 077 BOOKS & PERIODICALS 078 OTHER CAPITAL EQUIPMENT 120 CONTRACTOR PAYMENTS FOR CAPITAL ASSET PROJE 121 PURCHASE OF MATERIALS AND SUPPLIES 122 CONSULTANT PAYMENTS FOR CAPITAL ASSET PROJE 143 BUILDING IMPROVEMENTS 144 RECLAMATION OF STATE OWNED PROPERTY 148 LAND IMPROVEMENTS 149 LAND PURCHASES 150 BUILDING PURCHASE OR CONSTRUCTION	195,182.56 1,097.00 92,623.47 5,799.06 0.00 32,916.00 6,478.32 7,050.02 0.00 0.00 204,740.84 0.00 0.00 0.00	99% 100% 62% 100% 0% 100% 0% 13% 50% 0% 0% 100% 0% 0% 0%	5 0 3 0 0 0 0 1 3 0 0 0 0 0 0 0 0 0 0 0 0	1,521.44 0.00 57,117.72 0.00 0.00 0.00 0.00 44,769.13 7,039.34 0.00 0.00 0.00 0.00 0.00 0.00 0.00 0	1% 0% 38% 0% 0% 0% 50% 0% 0% 0% 0% 0% 0%	1 0 10 0 0 0 0 6 5 0 0 0	0.00 0.00 0.00 0.00 0.00 0.00 0.00 0.0	0% 0% 0% 0% 0% 0% 0% 0% 0% 0% 0% 0% 0% 0	0 0 0 0 0 0 0 0 0 0 0	196,704.00 1,097.00 149,741.19 5,799.06 0.00 32,916.00 51,247.45 14,089.36 0.00 0.00 0.00 204,740.84 0.00 0.00 0.00	100% 100% 0% 100% 0% 100% 0% 0% 0% 0% 0% 0% 0%	6 0 13 0 0 0 0 7 8 0 0 0 0 0 0 0 0 0 0 0 0 0 0
170 COMPUTER EQUIPMENT 171 COMPUTER SOFTWARE	123,892.47	31% 2%	3	281,108.91	69% 98%	6	0.00 0.00	0% 0%	0	405,001.38	100% 100%	9
TOTAL ASSETS	329.94 \$670,109.68	62%	16	14,223.00 \$405,779.54	38%	30	\$0.00	0%	0	14,552.94 \$1,075,889.22	100%	46
OTHER DISBURSEMENTS												
088 BOND SALE COSTS 089 BANK COSTS 094 MISCELLANEOUS LAND EXPENSES 153 DEBT SERVICE (LEASES - PRINCIPAL) 154 DEBT SERVICE (LEASES - INTEREST)  TOTAL OTHER DISBURSEMENTS	0.00 5,951.26 0.00 0.00 0.00 \$5,951.26	0% 100% 0% 0% 0% 100%	0 0 0 0 0	0.00 0.00 0.00 0.00 0.00 0.00	0% 0% 0% 0% 0%	0 0 0 0 0	0.00 0.00 0.00 0.00 0.00 0.00	0% 0% 0% 0% 0%	0 0 0 0 0	0.00 5,951.26 0.00 0.00 0.00 \$5,951.26	0% 100% 0% 0% 0%	0 0 0 0 0
FISCAL YEAR TOTAL	\$3,466,419.55	63%	386	\$1,723,963.51	31%	452	\$305,297.77	6%	9	\$5,495,680.83	100%	847

## CONCORD COLLEGE HIGHER EDUCATION REPORT CARD OF WEST VIRGINIA BUSINESSES EQUIPMENT, COMMODITIES AND SERVICES FOR FISCAL YEAR 2002 JULY 01, 2001 THROUGH JUNE 30, 2002

EQUIPMENT, COMMODITY OR SERVICE	WEST VIRGIN AMOUNT	OR NUMBER	OUT OF STATAMOUNT		OR IUMBER	OUT OF STA WITH WEST BRANCH AMOUNT	CVIRGII OFFICE	AIV	TOTALS FOR ALL VENDORS R AMOUNT PCT NUMBER				
CURRENT EXPENSE													
020 OFFICE EXPENSE 021 PRINTING & BINDING 022 RENTAL EXPENSE 023 UTILITIES 024 TELECOMMUNICATIONS 025 CONTRACTUAL & PROFESSIONAL 029 VEHICLE RENTAL 030 RENTALS (MACHINES & MISC.) 031 ASSOC. DUES & PROFESSIONAL MEMBERSHIPS 032 FIRE, AUTO, BOND & OTHER INSURANCE 033 FOOD PRODUCTS 034 CLOTHING, HOUSEHOLD & RECREATION SUPPLIES 035 ADVERTISING & PROMOTION 036 VEHICLE OPERATING EXPENSE 037 RESEARCH, EDUCATIONAL & MEDICAL SUPPLIES 038 ROUTINE MAINTENANCE CONTRACTS 039 MANUFACTURING SUPPLIES 040 MERCHANDISE FOR RESALE 042 HOSPITALITY 043 EDUCATIONAL TRAINING (STIPENDS) 045 FARM EXPENSE 046 SUBSISTENCE 051 MISCELLANEOUS 052 TRAINING & DEVELOPMENT 053 POSTAL & FREIGHT 054 COMPUTER SUPPLIES	77,059.86 87,067.78 31,459.25 299,862.05 3,974.72 2,190,229.93 37,398.71 28,168.91 14,432.40 157,679.00 0.00 83,036.71 66,098.25 38,347.36 52,910.94 42,684.60 0.00 9,024.08 12,581.76 0.00 0.00 252,329.13 47,551.83 35,131.44 23,896.19 43.75 0.00	59% 51% 100% 32% 2% 79% 37% 37% 33% 0% 34% 58% 98% 32% 1% 100% 0% 95% 75% 21% 100% 0%	48 8 2 8 11 139 12 6 11 1 0 27 33 11 40 5 0 9 12 0 0 9 6 17 7 7	53,300.23 85,267.11 0.00 146,782.47 22,493.71 301,081.16 1,108.32 25,301.22 24,633.20 59,152.30 0.00 130,793.47 48,085.89 965.07 112,772.25 14,305.14 0.00 923,291.53 0.00 0.00 0.00 0.00 0.00 12,271.36 15,045.57 11,281.15 102,421.43 0.00 0.00 0.00	41% 49% 0% 15% 11% 11% 33% 63% 27% 0% 53% 42% 2% 68% 0% 0% 0% 0% 55% 24% 7% 66% 0%	51 7 0 2 10 79 0 4 30 1 0 52 25 1 116 7 0 146 0 0 19 23 11 36 0 0	117.04 0.00 0.00 501,022.18 182,365.13 266,204.73 0.00	0% 0% 0% 53% 87% 10% 0% 0% 0% 0% 0% 0% 0% 0% 0% 0% 0% 0% 13% 0% 0% 0% 0% 0% 13% 0% 0% 0% 0% 13% 0% 0% 0% 0% 0% 0% 0% 0% 0% 0% 0% 0% 0%	1 0 0 2 7 2 0 3 0 0 0 0 0 0 0 0 0 0 0 0 0 0 0 0 0	130,477.13 172,334.89 31,459.25 947,666.70 208,833.56 2,757,515.82 38,507.03 76,396.04 39,065.60 216,831.30 0.00 244,608.27 114,184.14 39,312.43 165,683.19 111,280.11 0.00 932,315.61 12,581.76 0.00 0.00 0.00 0.00 0.00 264,600.49 63,487.40 166,412.59 154,522.76 43.75 0.00	100% 100% 100% 100% 100% 100% 100% 100%	100 15 2 12 28 220 12 13 41 2 0 80 58 12 156 20 0 155 12 0 0 115 86 29 45 0 0	
057 ATTORNEY REIMBURSABLE EXPENSES 058 MISCELLANEOUS EQUIPMENT PURCHASES	238,331.40	58%	32	162,094.31	39%	44	11,392.62	0% 3%	3	411,818.33	100%	79	
TOTAL CURRENT EXPENSE	\$3,829,300.05	52%	597	\$2,252,446.89	31%	664	\$1,218,191.21	17%	31	\$7,299,938.15	100%	1,292	
REPAIRS & ALTERATIONS													
061 OFFICE & COMMUNICATIONS EQUIP. REPAIRS 062 RESEARCH, EDUCATION & MED. EQUIP. REPAIRS 063 BUILDING & HOUSEHOLD EQUIP. REPAIRS 064 ROUTINE MAINTENANCE OF BUILDINGS 065 VEHICLE REPAIRS 066 ROUTINE MAINTENANCE OF GROUNDS 067 FARM & CONSTRUCTION EQUIP. REPAIRS 068 OTHER REPAIRS & ALTERATIONS	1,841.13 3,134.36 4,718.92 1,365,492.04 1,819.90 194,984.23 955.43 41.88	42% 81% 18% 79% 100% 97% 100%	2 1 4 41 1 8 0	1,954.50 746.37 20,267.35 310,281.80 0.00 5,890.71 0.00 5,894.99	45% 19% 79% 18% 0% 3% 0% 99%	2 1 3 18 0 4 0	538.00 0.00 589.80 49,440.38 0.00 0.00 0.00	12% 0% 2% 3% 0% 0% 0%	1 0 1 4 0 0 0	4,333.63 3,880.73 25,576.07 1,725,214.22 1,819.90 200,874.94 955.43 5,936.87	100% 100% 100% 100% 100% 100% 100%	5 2 8 63 1 12 0	
TOTAL REPAIRS & ALTERATIONS	\$1,572,987.89	80%	58	\$345,035.72	18%	29	\$50,568.18	3%	6	\$1,968,591.79	100%	93	

## CONCORD COLLEGE HIGHER EDUCATION REPORT CARD OF WEST VIRGINIA BUSINESSES EQUIPMENT, COMMODITIES AND SERVICES FOR FISCAL YEAR 2002 JULY 01, 2001 THROUGH JUNE 30, 2002

EQUIPMENT, COMMODITY OR SERVICE  ASSETS	WEST VIRGIN AMOUNT		OOR NUMBER	OUT OF STA AMOUNT		OOR NUMBER	OUT OF STA WITH WES BRANCH AMOUNT	T VIRGII I OFFICE	NIA	TOTALS FOR A AMOUNT		DORS NUMBER
070 OFFICE & COMMUNICATIONS EQUIPMENT 071 MEDICAL EQUPMENT 072 RESEARCH & EDUCATIONAL EQUIPMENT 073 HOUSEHOLD EQUIP. & FURNISHINGS 074 BUILDING EQUIPMENT 075 VEHICLES 076 LIVESTOCK, FARM & CONSTRUCTION EQUIPMENT 077 BOOKS & PERIODICALS 078 OTHER CAPITAL EQUIPMENT 120 CONTRACTOR PAYMENTS FOR CAPITAL ASSET PROJE 121 PURCHASE OF MATERIALS AND SUPPLIES 122 CONSULTANT PAYMENTS FOR CAPITAL ASSET PROJE 143 BUILDING IMPROVEMENTS 144 RECLAMATION OF STATE OWNED PROPERTY 148 LAND IMPROVEMENTS 149 LAND PURCHASES 150 BUILDING PURCHASE OR CONSTRUCTION 170 COMPUTER EQUIPMENT	50,009.93 0.00 62,536.00 7,749.37 43,123.00 0.00 10,435.91 16,740.98 17,377.02 0.00 0.00 21,668.00 7,050.00 0.00 0.00 0.00 0.00 0.00 0.00 0.00 0.00 0.00 1,000 0.00	89% 0% 44% 5% 100% 0% 21% 31% 0% 77% 100% 0% 0% 0% 0% 33% 62%	4 0 2 2 2 0 0 0 0 2 3 0 0 0 2 2 3 0 0 0 0	6,122.00 0.00 78,126.56 93,262.63 0.00 0.00 0.00 64,694.66 35,648.43 0.00 0.00 6,481.38 0.00 0.00 0.00 0.00 0.00 0.00 0.00 229,224.77 9,636.00	11% 0% 56% 54% 0% 0% 79% 63% 0% 0% 0% 0% 0% 0% 0% 0%	3 0 8 6 0 0 0 19 4 0 0 0 0 0 0 0 0 0 0 0 0 0 0 0 0 0 0	0.00 0.00 0.00 70,978.52 0.00 0.00 0.00 3,196.80 0.00 0.00 0.00 0.00 0.00 0.00 0.00	0% 0% 0% 41% 0% 0% 0% 0% 0% 0% 0% 0% 0% 0%	0 0 0 2 0 0 0 0 0 0 0 0 0 0 0 0 0 0 0 0	56,131.93 0.00 140,662.56 171,990.52 43,123.00 0.00 10,435.91 81,435.64 56,222.25 0.00 0.00 28,149.38 7,050.00 0.00 0.00 0.00 0.00 0.00 0.00 0.	100% 0% 100% 100% 100% 100% 100% 100% 1	7 0 10 10 0 0 0 21 8 0 0 2 0 0 0 0 0 0 0 0 0 0 0 0 0 0 0 0
TOTAL ASSETS	\$260,318.58	30%	19	\$523,196.43	61%	51	\$79,934.68	9%	4	\$863,449.69	100%	74
OTHER DISBURSEMENTS  088 BOND SALE COSTS 089 BANK COSTS 094 MISCELLANEOUS LAND EXPENSES 153 DEBT SERVICE (LEASES - PRINCIPAL) 154 DEBT SERVICE (LEASES - INTEREST)  TOTAL OTHER DISBURSEMENTS	0.00 29,235.49 0.00 0.00 0.00 \$29,235.49	0% 100% 0% 0% 0%	0 1 0 0 0	0.00 0.00 0.00 0.00 0.00 0.00	0% 0% 0% 0% 0%	0 0 0 0 0	0.00 0.00 0.00 0.00 0.00 0.00	0% 0% 0% 0% 0%	0 0 0 0 0	0.00 29,235.49 0.00 0.00 0.00 \$29,235.49	0% 100% 0% 0% 0%	0 1 0 0 0
FISCAL YEAR TOTAL	\$5,691,842.01	56%	675	\$3,120,679.04	31%	744	\$1,348,694.07	13%	41	\$10,161,215.12	100%	1,460

# EASTERN WEST VIRGINIA COMMUNITY AND TECHNICAL COLLEGE HIGHER EDUCATION REPORT CARD OF WEST VIRGINIA BUSINESSES EQUIPMENT, COMMODITIES AND SERVICES FOR FISCAL YEAR 2002 JULY 01, 2001 THROUGH JUNE 30, 2002

EQUIPMENT, COMMODITY OR SERVICE	WEST VIRGIN AMOUNT	OR IUMBER	OUT OF STA AMOUNT	OUT OF STAT WITH WEST BRANCH AMOUNT	VIRGIN	IA	TOTALS FOR ALL VENDORS AMOUNT PCT NUMBER					
CURRENT EXPENSE												
020 OFFICE EXPENSE 021 PRINTING & BINDING 022 RENTAL EXPENSE 023 UTILITIES 024 TELECOMMUNICATIONS 025 CONTRACTUAL & PROFESSIONAL 029 VEHICLE RENTAL 030 RENTALS (MACHINES & MISC.) 031 ASSOC. DUES & PROFESSIONAL MEMBERSHIPS 032 FIRE, AUTO, BOND & OTHER INSURANCE 033 FOOD PRODUCTS 034 CLOTHING, HOUSEHOLD & RECREATION SUPPLIES 035 ADVERTISING & PROMOTION 036 VEHICLE OPERATING EXPENSE 037 RESEARCH, EDUCATIONAL & MEDICAL SUPPLIES 038 ROUTINE MAINTENANCE CONTRACTS 039 MANUFACTURING SUPPLIES 040 MERCHANDISE FOR RESALE 042 HOSPITALITY 043 EDUCATIONAL TRAINING (STIPENDS) 045 FARM EXPENSE 046 SUBSISTENCE 051 MISCELLANEOUS 052 TRAINING & DEVELOPMENT 053 POSTAL & FREIGHT 054 COMPUTER SUPPLIES	801.87 5,670.00 171,159.60 3,235.72 10,915.43 75,051.19 61.23 0.00 200.00 0.00 0.00 48,120.21 1,951.69 29,932.81 5,419.89 0.00 0.00 1,129.95 0.00 0.00 6,817.97 0.00 968.00 0.00	3% 20% 100% 38% 55% 0% 0% 0% 0% 27% 0% 26% 0% 0% 24% 0% 0% 22% 0%	6 2 5 3 5 26 1 0 2 0 0 0 18 14 3 2 0 0 0 4 0 0 0 7 0 0 0 0 0 0 0 0 0 0 0 0	26,230.29 23,008.80 0.00 5,321.97 25,728.01 62,375.20 143.99 1,414.53 2,436.00 0.00 2,733.13 13,416.17 4,343.53 79,108.32 15,688.92 0.00 0.00 3,487.46 0.00 0.00 24,077.05 5,964.61 13,153.99 11,649.83	97% 80% 0% 62% 70% 45% 45% 45% 0% 100% 92% 0% 100% 22% 69% 73% 0% 0% 76% 0% 0% 78% 0% 93% 100%	6 4 0 2 13 10 1 3 6 0 0 3 10 5 14 2 0 0 0 1 0 0 0 0 0 0 0 0 0 0 0 0 0 0 0	0.00 0.00 0.00 0.00 0.00 0.00 0.00 0.00 0.00 0.00 0.00 0.00 0.00 0.00 0.00 0.00 0.00 0.00 0.00 0.00	0% 0% 0% 0% 0% 0% 0% 0% 0% 0% 0% 0% 0% 0	0 0 0 0 0 0 0 0 0 0 0 0 0 0 0 0 0 0 0	27,032.16 28,678.80 171,159.60 8,557.69 36,643.44 137,426.39 205.22 1,414.53 2,636.00 0.00 2,733.13 61,536.38 6,295.22 109,041.13 21,108.81 0.00 0.00 4,617.41 0.00 0.00 30,895.02 5,964.61 14,121.99 11,649.83	100% 100% 100% 100% 100% 0% 0% 100% 100	12 6 5 5 18 36 2 3 8 0 0 3 28 19 17 4 0 0 5 0 0 0 0 0 0 0 0 0 0 0 0 0 0 0 0
056 ATTORNEY LEGAL SERVICE PAYMENTS 057 ATTORNEY REIMBURSABLE EXPENSES	1,681.08 320.21	100% 100%	1 1	0.00 0.00	0% 0%	0 0	0.00 0.00	0% 0%	0 0	1,681.08 320.21	100% 100%	1 1
058 MISCELLANEOUS EQUIPMENT PURCHASES	8,506.82	40%	4	12,751.76	60%	6	0.00	0%	0	21,258.58	100%	10
TOTAL CURRENT EXPENSE	\$371,943.67	53%	109	\$333,033.56	47%	110	\$0.00	0%	0	\$704,977.23	100%	219
REPAIRS & ALTERATIONS												
061 OFFICE & COMMUNICATIONS EQUIP. REPAIRS 062 RESEARCH, EDUCATION & MED. EQUIP. REPAIRS 063 BUILDING & HOUSEHOLD EQUIP. REPAIRS 064 ROUTINE MAINTENANCE OF BUILDINGS 065 VEHICLE REPAIRS 066 ROUTINE MAINTENANCE OF GROUNDS 067 FARM & CONSTRUCTION EQUIP. REPAIRS 068 OTHER REPAIRS & ALTERATIONS	0.00 0.00 0.00 0.00 78.35 0.00 0.00	0% 0% 0% 0% 20% 0% 0%	0 0 0 0 1 0 0	3,957.39 6,275.00 4,525.00 0.00 309.00 0.00 0.00	100% 100% 100% 0% 80% 0% 0%	5 1 1 0 1 0 0	0.00 0.00 0.00 0.00 0.00 0.00 0.00	0% 0% 0% 0% 0% 0% 0%	0 0 0 0 0 0	3,957.39 6,275.00 4,525.00 0.00 387.35 0.00 0.00	100% 100% 100% 0% 100% 0% 0%	5 1 1 0 2 0 0
TOTAL REPAIRS & ALTERATIONS	\$78.35	1%	1	\$15,066.39	99%	8	\$0.00	0%	0	\$15,144.74	100%	9

#### EASTERN WEST VIRGINIA COMMUNITY AND TECHNICAL COLLEGE HIGHER EDUCATION REPORT CARD OF WEST VIRGINIA BUSINESSES EQUIPMENT, COMMODITIES AND SERVICES FOR FISCAL YEAR 2002 JULY 01, 2001 THROUGH JUNE 30, 2002

	WEST VIRGIN	IIA VENDO	<b>7</b> P	OUT OF STA	TE VENDO	<b>7</b> D	OUT OF STATE WITH WEST BRANCH	VIRGIN		TOTALS FOR ALL VENDORS				
EQUIPMENT, COMMODITY OR SERVICE	AMOUNT	PCT N		AMOUNT	PCT N			PCT NU	JMBER	AMOUNT		NUMBER_		
ASSETS														
070 OFFICE & COMMUNICATIONS EQUIPMENT	3,384.00	73%	1	1,276.80	27%	1	0.00	0%	0	4,660.80	100%	2		
071 MEDICAL EQUPMENT	0.00	0%	0	0.00	0%	0	0.00	0%	0	0.00	0%	0		
072 RESEARCH & EDUCATIONAL EQUIPMENT	0.00	0%	0	159,205.57	100%	6	0.00	0%	0	159,205.57	100%	6		
073 HOUSEHOLD EQUIP. & FURNISHINGS	0.00	0%	0	0.00	0%	0	0.00	0%	0	0.00	0%	0		
074 BUILDING EQUIPMENT 075 VEHICLES	0.00 0.00	0%	0	0.00 0.00	0% 0%	0	0.00 0.00	0% 0%	0	0.00 0.00	0% 0%	0 0		
076 LIVESTOCK. FARM & CONSTRUCTION EQUIPMENT	0.00	0% 0%	0 0	0.00	0%	0 0	0.00	0% 0%	0 0	0.00	0%	0		
077 BOOKS & PERIODICALS	0.00	0%	0	0.00	0%	0	0.00	0%	0	0.00	0%	0		
078 OTHER CAPITAL EQUIPMENT	0.00	0%	0	1.809.58	100%	2	0.00	0%	0	1,809.58	100%	2		
120 CONTRACTOR PAYMENTS FOR CAPITAL ASSET PROJE	0.00	0%	Ö	0.00	0%	0	0.00	0%	Ô	0.00	0%	0		
121 PURCHASE OF MATERIALS AND SUPPLIES	0.00	0%	Ö	0.00	0%	Ō	0.00	0%	Ō	0.00	0%	Ō		
122 CONSULTANT PAYMENTS FOR CAPITAL ASSET PROJE	0.00	0%	0	0.00	0%	0	0.00	0%	0	0.00	0%	0		
143 BUILDING IMPROVEMENTS	0.00	0%	0	0.00	0%	0	0.00	0%	0	0.00	0%	0		
144 RECLAMATION OF STATE OWNED PROPERTY	0.00	0%	0	0.00	0%	0	0.00	0%	0	0.00	0%	0		
148 LAND IMPROVEMENTS	0.00	0%	0	0.00	0%	0	0.00	0%	0	0.00	0%	0		
149 LAND PURCHASES	0.00	0%	0	0.00	0%	0	0.00	0%	0	0.00	0%	0		
150 BUILDING PURCHASE OR CONSTRUCTION	0.00	0%	0	0.00	0%	0	0.00	0%	0	0.00	0%	0		
170 COMPUTER EQUIPMENT	0.00	0%	0	0.00	0%	0	0.00	0%	0	0.00	0%	0		
171 COMPUTER SOFTWARE	0.00	0%	0	1,300.00	100%	1	0.00	0%	0	1,300.00	100%	1		
TOTAL ASSETS	\$3,384.00	2%	1	\$163,591.95	98%	10	\$0.00	0%	0	\$166,975.95	100%	11		
OTHER DISBURSEMENTS														
088 BOND SALE COSTS	0.00	0%	0	0.00	0%	0	0.00	0%	0	0.00	0%	0		
089 BANK COSTS	5,866.44	100%	1	0.00	0%	Ö	0.00	0%	Ö	5,866.44	100%	1		
094 MISCELLANEOUS LAND EXPENSES	0.00	0%	0	0.00	0%	0	0.00	0%	0	0.00	0%	0		
153 DEBT SERVICE (LEASES - PRINCIPAL)	0.00	0%	0	0.00	0%	0	0.00	0%	0	0.00	0%	0		
154 DEBT SERVICE (LEASES - INTEREST)	0.00	0%	0	0.00	0%	0	0.00	0%	0	0.00	0%	0		
TOTAL OTHER DISBURSEMENTS	\$5,866.44	100%	1	\$0.00	0%	0	\$0.00	0%	0	\$5,866.44	100%	1		
FISCAL YEAR TOTAL	\$381,272.46	43%	112	\$511,691.90	57%	128	\$0.00	0%	0	\$892,964.36	100%	240		

Note: This report was generated by WVFIMS, the State's Financial Information System. WVFIMS does not recognize the Out-of-State Vendor with West Virginia Branch Office parameter, so vendors in this category are included in the Out-of-State Vendor columns.

## FAIRMONT STATE COLLEGE HIGHER EDUCATION REPORT CARD OF WEST VIRGINIA BUSINESSES EQUIPMENT, COMMODITIES AND SERVICES FOR FISCAL YEAR 2002 JULY 01, 2001 THROUGH JUNE 30, 2002

EQUIPMENT, COMMODITY OR SERVICE	WEST VIRGIN AMOUNT	OR NUMBER	OUT OF STA' AMOUNT	OUT OF STA WITH WEST BRANCH AMOUNT	T VIRGII OFFICE	NIA	TOTALS FOR ALL VENDORS AMOUNT PCT NUMBER					
CURRENT EXPENSE												
020 OFFICE EXPENSE 021 PRINTING & BINDING 022 RENTAL EXPENSE 023 UTILITIES 024 TELECOMMUNICATIONS 025 CONTRACTUAL & PROFESSIONAL 029 VEHICLE RENTAL 030 RENTALS (MACHINES & MISC.) 031 ASSOC. DUES & PROFESSIONAL MEMBERSHIPS 032 FIRE, AUTO, BOND & OTHER INSURANCE 033 FOOD PRODUCTS 034 CLOTHING, HOUSEHOLD & RECREATION SUPPLIES 035 ADVERTISING & PROMOTION 036 VEHICLE OPERATING EXPENSE 037 RESEARCH, EDUCATIONAL & MEDICAL SUPPLIES 038 ROUTINE MAINTENANCE CONTRACTS 039 MANUFACTURING SUPPLIES 040 MERCHANDISE FOR RESALE 042 HOSPITALITY 043 EDUCATIONAL TRAINING (STIPENDS) 045 FARM EXPENSE 046 SUBSISTENCE 051 MISCELLANEOUS 052 TRAINING & DEVELOPMENT 053 POSTAL & FREIGHT 054 COMPUTER SUPPLIES	6,000.09 48,882.98 210,219.19 89,177.14 2,767.76 2,099,295.86 5,791.59 0.00 16,652.00 0.00 41,942.67 130,074.18 0.00 38,189.11 11,160.00 0.00 106,033.59 18,286.41 0.00 0.00 0.00 8,980.33 40,462.46 4,188.35 5,258.00 2,056.08	2% 20% 100% 11% 1% 55% 0% 19% 0% 0% 19% 53% 0% 17% 17% 0% 0% 17% 17% 0% 0% 17% 17% 17% 18% 18% 18% 18% 18% 18% 18% 18% 18% 18	16 10 18 6 12 1,062 11 0 13 0 0 10 30 0 23 1 1 0 0 12 16 0 0 0 0 12 16 16 16 16 16 16 16 16 16 16 16 16 16	47,231.37 90,061.80 0.00 115.86 77,617.16 519,533.90 4,771.08 4,518.00 67,993.00 11,276.38 0.00 57,162.91 77,704.79 3,324.85 57,703.26 32,301.85 0.00 468,270.17 0.00 0.00 0.00 20,208.17 8,280.90 27,915.14 89,576.64 0.00	16% 36% 0% 0% 28% 14% 33% 79% 100% 26% 32% 17% 18% 9% 0% 76% 0% 0% 30% 14% 94% 0%	18 4 0 1 1 112 11 1 60 1 0 8 16 1 37 5 0 0 0 1 5 7 5 7 5 7 5 7 8 7 8 9 9 9 9 9 9 9 9 9 9 9 9 9	241,513.52 109,502.09 27.37 744,612.77 196,367.54 1,216,013.01 27,204.31 153,011.87 1,415.00 0.00 0.00 117,305.85 36,385.80 16,042.24 217,684.85 323,127.82 0.00 45,028.99 87,181.35 0.00 0.00 0.00 0.00 38,228.13 16,026.84 161,237.34 0.00	82% 44% 0% 89% 71% 32% 2% 0% 54% 15% 83% 69% 7% 83% 0% 0% 57% 25% 83% 0% 0% 0%	6 4 1 12 18 14 2 10 1 0 0 5 3 2 5 8 0 0 7 3 10 0 0 0 0 0 0 0 0 0 0 0 0 0 0 0 0 0	294,744.98 248,446.87 210,246.56 833,905.77 276,752.46 3,834,842.77 37,766.98 157,529.87 86,060.00 11,276.38 0.00 216,411.43 244,164.77 19,367.09 313,577.22 366,589.67 0.00 619,332.75 105,467.76 0.00 0.00 0.00 67,416.63 64,770.20 193,340.83 94,834.64 2,056.08	100% 100% 100% 100% 100% 100% 100% 100%	40 18 19 19 31 1,188 24 11 74 1 0 23 49 3 65 14 0 68 20 0 0 47 78 20 4 2
057 ATTORNEY REIMBURSABLE EXPENSES 058 MISCELLANEOUS EQUIPMENT PURCHASES	2,629.95 32,483.76	100% 15%	2 9	0.00 112,559.59	0% 52%	0 21	0.00 72,342.43	0% 33%	0 8	2,629.95 217,385.78	100% 100%	2 38
TOTAL CURRENT EXPENSE	\$2,920,531.50	34%	1,352	\$1,778,126.82	21%	378	\$3,820,259.12	45%	128	\$8,518,917.44	100%	1,858
REPAIRS & ALTERATIONS												
061 OFFICE & COMMUNICATIONS EQUIP. REPAIRS 062 RESEARCH, EDUCATION & MED. EQUIP. REPAIRS 063 BUILDING & HOUSEHOLD EQUIP. REPAIRS 064 ROUTINE MAINTENANCE OF BUILDINGS 065 VEHICLE REPAIRS 066 ROUTINE MAINTENANCE OF GROUNDS 067 FARM & CONSTRUCTION EQUIP. REPAIRS 068 OTHER REPAIRS & ALTERATIONS	332.00 306.50 2,786.80 111,154.47 3,877.26 31,806.83 52.14 0.00	1% 1% 26% 42% 67% 66% 2% 0%	2 1 2 17 2 6 1 0	6,757.64 9,000.15 0.00 23,837.38 0.00 929.44 0.00 304.00	13% 28% 0% 9% 0% 2% 0% 2%	6 3 0 5 0 1 0	44,910.84 22,723.43 7,842.29 129,813.20 1,926.52 15,615.26 3,045.47 19,002.98	86% 71% 74% 49% 33% 32% 98% 98%	5 1 2 5 1 1 1	52,000.48 32,030.08 10,629.09 264,805.05 5,803.78 48,351.53 3,097.61 19,306.98	100% 100% 100% 100% 100% 100% 100%	13 5 4 27 3 8 2 2
TOTAL REPAIRS & ALTERATIONS	\$150,316.00	34%	31	\$40,828.61	9%	16	\$244,879.99	56%	17	\$436,024.60	100%	64

## FAIRMONT STATE COLLEGE HIGHER EDUCATION REPORT CARD OF WEST VIRGINIA BUSINESSES EQUIPMENT, COMMODITIES AND SERVICES FOR FISCAL YEAR 2002 JULY 01, 2001 THROUGH JUNE 30, 2002

EQUIPMENT, COMMODITY OR SERVICE  ASSETS	WEST VIRGINIA VENDOR AMOUNT PCT NUMBER			OUT OF STATE VENDOR AMOUNT PCT NUMBER			OUT OF STATE VENDOR WITH WEST VIRGINIA BRANCH OFFICE AMOUNT PCT NUMBER			TOTALS FOR ALL VENDORS AMOUNT PCT NUMBER		
ASSETS												
070 OFFICE & COMMUNICATIONS EQUIPMENT 071 MEDICAL EQUIPMENT 072 RESEARCH & EDUCATIONAL EQUIPMENT 073 HOUSEHOLD EQUIP. & FURNISHINGS 074 BUILDING EQUIPMENT 075 VEHICLES 076 LIVESTOCK, FARM & CONSTRUCTION EQUIPMENT 077 BOOKS & PERIODICALS 078 OTHER CAPITAL EQUIPMENT 120 CONTRACTOR PAYMENTS FOR CAPITAL ASSET PROJE 121 PURCHASE OF MATERIALS AND SUPPLIES 122 CONSULTANT PAYMENTS FOR CAPITAL ASSET PROJE 143 BUILDING IMPROVEMENTS 144 RECLAMATION OF STATE OWNED PROPERTY	0.00 0.00 123,901.00 3,225.45 15,200.00 28,867.00 0.00 1,868.74 4,111.38 0.00 0.00 66,046.09 474,422.17	0% 0% 19% 17% 47% 100% 0% 1% 3% 0% 0% 100%	0 0 4 1 1 1 0 12 1 0 0 3 4	0.00 0.00 393,341.47 0.00 16,492.49 0.00 0.00 262,501.92 53,734.55 0.00 0.00 11,025.28 0.00	0% 0% 62% 0% 52% 0% 0% 84% 43% 0% 14% 0%	0 0 26 0 1 0 0 154 12 0 0 2	41,080.18 1,699.00 121,016.52 15,297.32 324.97 0.00 0.00 46,713.43 67,356.30 0.00 0.00 0.00	100% 19% 83% 1% 0% 0% 15% 54% 0% 0% 0%	2 1 3 2 1 0 0 10 4 0 0	41,080.18 1,699.00 638,258.99 18,522.77 32,017.46 28,867.00 0.00 311,084.09 125,202.23 0.00 0.00 77,071.37 474,422.17	100% 100% 100% 100%	2 1 33 3 3 1 0 176 17 0 0 5 4
148 LAND IMPROVEMENTS 149 LAND PURCHASES 150 BUILDING PURCHASE OR CONSTRUCTION 170 COMPUTER EQUIPMENT 171 COMPUTER SOFTWARE	42,101.91 1,756,400.00 0.00 432,914.98 0.00	97% 100% 0% 60% 0%	1 5 0 2 0	0.00 0.00 0.00 268,210.65 20,179.75	0% 0% 0% 37% 66%	0 0 0 4 6	1,440.00 0.00 0.00 17,759.40 10,500.00	3% 0% 0% 2%	1 0 0 2 1	43,541.91 1,756,400.00 0.00 718,885.03 30,679.75	100% 100% 0%	2 5 0 8 7
TOTAL ASSETS	\$2,949,058.72	69%	35	\$1,025,486.11	24%	205	\$323,187.12	8%	27	\$4,297,731.95	100%	267
OTHER DISBURSEMENTS												
088 BOND SALE COSTS 089 BANK COSTS 094 MISCELLANEOUS LAND EXPENSES 153 DEBT SERVICE (LEASES - PRINCIPAL) 154 DEBT SERVICE (LEASES - INTEREST)  TOTAL OTHER DISBURSEMENTS	0.00 25.00 5,925.00 0.00 0.00 \$5,950.00	0% 0% 100% 0% 0% 2%	0 1 6 0 0	0.00 2,673.12 0.00 160,638.05 107,323.83 \$270,635.00	0% 11% 0% 100% 100% 91%	0 1 0 4 4	0.00 21,923.21 0.00 0.00 0.00 \$21,923.21	89% 0% 0%	0 2 0 0 0	0.00 24,621.33 5,925.00 160,638.05 107,323.83 \$298,508.21	0% 100% 100% 100% 100%	0 4 6 4 4
FISCAL YEAR TOTAL	\$6,025,856.22	44%	1,425	\$3,115,076.54	23%	608	\$4,410,249.44	33%	174	\$13,551,182.20	100%	2,207

## GLENVILLE COLLEGE HIGHER EDUCATION REPORT CARD OF WEST VIRGINIA BUSINESSES EQUIPMENT, COMMODITIES AND SERVICES FOR FISCAL YEAR 2002 JULY 01, 2001 THROUGH JUNE 30, 2002

EQUIPMENT, COMMODITY OR SERVICE	WEST VIRGINIA VENDOR OUT OF STATE VENDOR AMOUNT PCT NUMBER AMOUNT PCT NUMBER						OUT OF STA WITH WES' BRANCH AMOUNT	T VIRGIN OFFICE	AIV	TOTALS FOR ALL VENDORS AMOUNT PCT NUMBER				
CURRENT EXPENSE														
020 OFFICE EXPENSE 021 PRINTING & BINDING 022 RENTAL EXPENSE 023 UTILITIES 024 TELECOMMUNICATIONS 025 CONTRACTUAL & PROFESSIONAL 029 VEHICLE RENTAL 030 RENTALS (MACHINES & MISC.) 031 ASSOC. DUES & PROFESSIONAL MEMBERSHIPS 032 FIRE, AUTO, BOND & OTHER INSURANCE 033 FOOD PRODUCTS 034 CLOTHING, HOUSEHOLD & RECREATION SUPPLIES 035 ADVERTISING & PROMOTION 036 VEHICLE OPERATING EXPENSE 037 RESEARCH, EDUCATIONAL & MEDICAL SUPPLIES 038 ROUTINE MAINTENANCE CONTRACTS 039 MANUFACTURING SUPPLIES 040 MERCHANDISE FOR RESALE 042 HOSPITALITY 043 EDUCATIONAL TRAINING (STIPENDS) 045 FARM EXPENSE 046 SUBSISTENCE 051 MISCELLANEOUS 052 TRAINING & DEVELOPMENT 053 POSTAL & FREIGHT 054 COMPUTER SUPPLIES	3,553.66 33,988.66 317,066.08 102,969.49 (1,448.98) 702,421.82 37,962.00 12,390.00 13,408.00 68,662.35 0.00 31,644.15 27,812.86 21,064.43 3,303.42 8,435.20 0.00 5,388.36 13,928.34 0.00 0.00 6,678.84 13,789.45 38,634.44 3,919.69 0.00	4% 32% 100% 17% -1% 58% 93% 85% 47% 79% 0% 24% 41% 60% 5% 13% 60% 0% 13% 65% 59% 4%	31 7 6 6 6 14 257 8 3 8 1 0 11 35 12 16 5 0 0 3 12 0 0 0 13 28 8 8	5,583.82 11,383.92 0.00 235,854.48 6,619.29 195,395.15 0.00 13,519.00 18,793.97 0.00 1,620.80 85.00 0.00 11,893.37 2,769.10 0.00 0.00 0.00 0.00 0.00 0.00 4,009.26 4,490.00 15,075.40 12,700.22	6% 11% 0% 39% 6% 16% 0% 47% 21% 0% 1% 0% 0% 0% 48% 21% 23% 15% 0%	5 2 0 2 3 32 0 0 17 1 0 3 3 0 0 5 2 0 0 0 0 0 0 0 0 0 0 0 0 0 0 0 0	80,869.29 60,856.69 0.00 271,148.35 98,284.24 310,939.88 2,901.00 0.00 100,387.98 39,126.82 13,794.42 48,954.56 52,663.35 0.00 23,453.70 42,838.34 0.00 0.00 41,722.95 3,086.24 11,226.34 70,598.40 5,276.25	6% 0% 0% 75% 58% 40% 76% 82% 0% 0% 0% 0% 14% 14% 17% 81%	6 3 0 4 8 17 1 1 2 5 0 0 4 7 4 2 2 4 0 0 0 0 0 0 0 0 0 0 0 0 0 0 0 0	90,006.77 106,229.27 317,066.08 609,972.32 103,454.55 1,208,756.85 40,863.00 14,563.74 28,607.00 87,456.32 0.00 133,652.93 67,024.68 34,858.85 64,151.35 63,867.65 0.00 28,842.06 56,766.68 0.00 0.00 0.00 52,411.05 21,365.69 64,936.18 87,218.31 5,276.25	100% 100% 100% 100% 100% 100% 100% 100%	42 12 6 12 25 306 9 5 30 2 0 18 45 16 23 11 0 5 14 0 0 23 32 14 9		
057 ATTORNEY REIMBURSABLE EXPENSES 058 MISCELLANEOUS EQUIPMENT PURCHASES	0.00 74,342.80	0% 43%	0 11	0.00 31,413.16	0% 18%	0 6	0.00 69,165.97	0% 40%	0 4	0.00 174,921.93	0% 100%	0 21		
TOTAL CURRENT EXPENSE	\$1,539,915.06	43%	499	\$571,205.94	16%	95	\$1,351,148.51	39%	4 87	\$3,462,269.51		681		
REPAIRS & ALTERATIONS	ψ1,000,910.00	77/0	700	ψ07 1,200.94	1070	33	ψ1,001,1 <del>1</del> 0.01	3370	o,	ψ0,402,203.01	100 /0	001		
061 OFFICE & COMMUNICATIONS EQUIP. REPAIRS 062 RESEARCH, EDUCATION & MED. EQUIP. REPAIRS 063 BUILDING & HOUSEHOLD EQUIP. REPAIRS 064 ROUTINE MAINTENANCE OF BUILDINGS 065 VEHICLE REPAIRS 066 ROUTINE MAINTENANCE OF GROUNDS 067 FARM & CONSTRUCTION EQUIP. REPAIRS 068 OTHER REPAIRS & ALTERATIONS	39.43 1,076.23 37,250.31 53,945.35 (1,146.90) 105,073.40 0.00 (21.38)	1% 80% 66% 40% -35% 72% 0% -0%	2 3 12 14 5 14 1	0.00 0.00 0.00 0.00 0.00 0.00 0.00	0% 0% 0% 0% 0% 0%	0 0 0 0 0 0	3,839.60 266.41 19,328.73 80,319.63 4,385.78 40,959.30 1,895.18 4,634.06	34% 60% 135% 28% 100%	1 1 3 1 1 1	3,879.03 1,342.64 56,579.04 134,264.98 3,238.88 146,032.70 1,895.18 4,612.68	100% 100% 100% 100% 100% 100%	3 4 13 17 6 15 2 2		
TOTAL REPAIRS & ALTERATIONS	\$196,216.44	56%	52	\$0.00	0%	0	\$155,628.69	44%	10	\$351,845.13	100%	62		

## GLENVILLE COLLEGE HIGHER EDUCATION REPORT CARD OF WEST VIRGINIA BUSINESSES EQUIPMENT, COMMODITIES AND SERVICES FOR FISCAL YEAR 2002 JULY 01, 2001 THROUGH JUNE 30, 2002

							OUT OF STATE	T VIRGIN				
EQUIPMENT, COMMODITY OR SERVICE	WEST VIRGIN AMOUNT		OR IUMBER	OUT OF STATAMOUNT	TE VENDO PCT N		BRANCH AMOUNT		: IUMBER	TOTALS FOR A AMOUNT		OORS NUMBER
ASSETS												
070 OFFICE & COMMUNICATIONS EQUIPMENT	2,804.70	7%	1	36,240.00	93%	1	0.00	0%	0	39,044.70	100%	2
071 MEDICAL EQUPMENT	0.00	0%	0	0.00	0%	0	0.00	0%	0	0.00	0%	0
072 RESEARCH & EDUCATIONAL EQUIPMENT	13,348.14	41%	2	19,155.00	59%	1	0.00	0%	0	32,503.14	100%	3
073 HOUSEHOLD EQUIP. & FURNISHINGS	8,501.67	85%	1	0.00	0%	0	1,549.50	15%	1	10,051.17	100%	2
074 BUILDING EQUIPMENT	0.00	0%	0	0.00	0%	0	0.00	0%	0	0.00	0%	0
075 VEHICLES	0.00	0%	0	1,067.27	100%	0	0.00	0%	0	1,067.27	100%	0
076 LIVESTOCK, FARM & CONSTRUCTION EQUIPMENT 077 BOOKS & PERIODICALS	0.00 (865.98)	0% -1%	0 9	0.00 88,318.47	0% 96%	0 11	0.00 4,751.64	0% 5%	3	0.00 92,204.13	0% 100%	0 23
078 OTHER CAPITAL EQUIPMENT	42.348.03	44%	3	0.00	0%	0	53,392.70	56%	3	95,740.73	100%	6
120 CONTRACTOR PAYMENTS FOR CAPITAL ASSET PROJE	0.00	0%	Ö	0.00	0%	0	0.00	0%	0	0.00	0%	0
121 PURCHASE OF MATERIALS AND SUPPLIES	0.00	0%	ő	0.00	0%	Ö	0.00	0%	ŏ	0.00	0%	ő
122 CONSULTANT PAYMENTS FOR CAPITAL ASSET PROJE	0.00	0%	0	0.00	0%	0	0.00	0%	0	0.00	0%	0
143 BUILDING IMPROVEMENTS	0.00	0%	0	0.00	0%	0	0.00	0%	0	0.00	0%	0
144 RECLAMATION OF STATE OWNED PROPERTY	0.00	0%	0	0.00	0%	0	0.00	0%	0	0.00	0%	0
148 LAND IMPROVEMENTS	0.00	0%	0	0.00	0%	0	0.00	0%	0	0.00	0%	0
149 LAND PURCHASES	0.00	0%	0	0.00	0%	0	0.00	0%	0	0.00	0%	0
150 BUILDING PURCHASE OR CONSTRUCTION	0.00	0%	0	0.00	0%	0	0.00	0%	0	0.00	0%	0
170 COMPUTER EQUIPMENT	83,721.39	44%	5	4,764.35	2%	2	103,950.85	54%	4	192,436.59	100%	11
171 COMPUTER SOFTWARE	0.00	0%	0	2,000.00	61%	1	1,300.00	39%	0	3,300.00	100%	1
TOTAL ASSETS	\$149,857.95	32%	21	\$151,545.09	32%	16	\$164,944.69	35%	11	\$466,347.73	100%	48
OTHER DISBURSEMENTS												
088 BOND SALE COSTS	0.00	0%	0	0.00	0%	0	0.00	0%	0	0.00	0%	0
089 BANK COSTS	7,368.74	100%	1	0.00	0%	Ō	0.00	0%	Ō	7,368.74	100%	1
094 MISCELLANEOUS LAND EXPENSES	0.00	0%	0	0.00	0%	0	0.00	0%	0	0.00	0%	0
153 DEBT SERVICE (LEASES - PRINCIPAL)	0.00	0%	0	0.00	0%	0	0.00	0%	0	0.00	0%	0
154 DEBT SERVICE (LEASES - INTEREST)	0.00	0%	0	0.00	0%	0	0.00	0%	0	0.00	0%	0
TOTAL OTHER DISBURSEMENTS	\$7,368.74	100%	1	\$0.00	0%	0	\$0.00	0%	0	\$7,368.74	100%	1
FISCAL YEAR TOTAL	\$1,893,358.19	44%	573	\$722,751.03	17%	111	\$1,671,721.89	39%	108	\$4,287,831.11	100%	792

## MARSHALL UNIVERSITY HIGHER EDUCATION REPORT CARD OF WEST VIRGINIA BUSINESSES EQUIPMENT, COMMODITIES AND SERVICES FOR FISCAL YEAR 2002 JULY 01, 2001 THROUGH JUNE 30, 2002

EQUIPMENT, COMMODITY OR SERVICE	WEST VIRGINIA VENDOR AMOUNT PCT NUMBER			OUT OF STAT	OOR NUMBER	OUT OF STA WITH WES BRANCH AMOUNT	T VIRGIN OFFICE	NIA	TOTALS FOR ALL VENDORS AMOUNT PCT NUMBER			
CURRENT EXPENSE												
020 OFFICE EXPENSE 021 PRINTING & BINDING 022 RENTAL EXPENSE 023 UTILITIES 024 TELECOMMUNICATIONS 025 CONTRACTUAL & PROFESSIONAL 029 VEHICLE RENTAL 030 RENTALS (MACHINES & MISC.) 031 ASSOC. DUES & PROFESSIONAL MEMBERSHIPS 032 FIRE, AUTO, BOND & OTHER INSURANCE 033 FOOD PRODUCTS 034 CLOTHING, HOUSEHOLD & RECREATION SUPPLIES 035 ADVERTISING & PROMOTION 036 VEHICLE OPERATING EXPENSE 037 RESEARCH, EDUCATIONAL & MEDICAL SUPPLIES 038 ROUTINE MAINTENANCE CONTRACTS 039 MANUFACTURING SUPPLIES 040 MERCHANDISE FOR RESALE 042 HOSPITALITY 043 EDUCATIONAL TRAINING (STIPENDS) 045 FARM EXPENSE 046 SUBSISTENCE 051 MISCELLANEOUS 052 TRAINING & DEVELOPMENT 053 POSTAL & FREIGHT 054 COMPUTER SUPPLIES	11,833.78 398,563.36 147,373.91 3,463,005.71 8,842.03 7,273,572.80 23,994.36 200,593.26 5,678.00 3,446.50 97.43 223,862.93 280,308.19 1,259.14 37,443.97 183,122.00 0.00 8,424.64 75,938.58 159,441.00 0.00 131,402.65 15,550.04 522,602.42 10,838.73 3,006.50	1% 83% 100% 89% 1% 874% 65% 3% 100% 54% 83% 12% 18% 0% 76% 98% 91% 0% 32% 47% 95%	41 14 20 16 14 395 10 11 11 3 1 15 68 7 63 23 0 1 89 436 0 45 25 14	1,298,809.02 57,808.47 0.00 97,542.03 214,782.07 737,905.81 8,420.00 58,845.05 201,141.32 5,200.30 0.00 83,417.10 56,366.46 10,956.56 268,923.55 547,224.04 0.00 2,732.37 740.00 13,386.25 0.00 276,668.39 17,144.00 1,022.85 282,045.88 53.11	96% 12% 0% 2% 21% 9% 26% 19% 97% 5% 0% 20% 17% 26% 88% 54% 67% 52% 0% 67% 52% 0% 96% 2%	64 8 0 3 6 160 1 9 107 3 0 8 35 2 179 25 0 2 4 7 0 0 48 14 8 8 14 9	47,729.51 22,520.61 480.45 349,487.60 808,747.84 394,545.83 0.00 51,174.03 0.00 96,058.12 0.00 106,313.89 2,992.80 30,687.36 682.16 292,484.19 0.00 0.00 1,127.30 2,100.00 0.00 4,628.09 400.00 29,118.73 146.00 0.00	4% 5% 0% 9% 78% 5% 0% 16% 0% 92% 1% 72% 0% 29% 0% 1% 1% 1% 0% 1% 1% 0% 0%	5 2 1 2 5 22 0 4 0 1 0 5 4 2 4 9 0 0 5 5 0 0 4 1 1 5 0 0 0 0 0 0 0 0 0 0 0 0 0 0 0 0 0	1,358,372.31 478,892.44 147,854.36 3,910,035.34 1,032,371.94 8,406,024.44 32,414.36 310,612.34 206,819.32 104,704.92 97.43 413,593.92 339,667.45 42,903.06 307,049.68 1,022,830.23 0.00 11,157.01 77,805.88 174,927.25 0.00 0.00 412,699.13 33,094.04 552,744.00 293,030.61 3,059.61	100% 100% 100% 100% 100% 100% 100% 100%	110 24 21 21 25 577 11 24 118 7 1 28 107 11 246 57 0 3 98 448 0 0 97 40 27 32 3
057 ATTORNEY REIMBURSABLE EXPENSES 058 MISCELLANEOUS EQUIPMENT PURCHASES	0.00 123,041.12	0% 29%	0 37	0.00 226,123.84	0% 53%	0 45	0.00 78,851.40	0% 18%	0 10	0.00 428,016.36	0% 100%	0 92
TOTAL CURRENT EXPENSE	\$13,313,243.05	66%	1,371	\$4,467,258.47	22%	760	\$2,320,275.91	12%	97	\$20,100,777.43		2,228
REPAIRS & ALTERATIONS												
061 OFFICE & COMMUNICATIONS EQUIP. REPAIRS 062 RESEARCH, EDUCATION & MED. EQUIP. REPAIRS 063 BUILDING & HOUSEHOLD EQUIP. REPAIRS 064 ROUTINE MAINTENANCE OF BUILDINGS 065 VEHICLE REPAIRS 066 ROUTINE MAINTENANCE OF GROUNDS 067 FARM & CONSTRUCTION EQUIP. REPAIRS 068 OTHER REPAIRS & ALTERATIONS	3,134.97 1,675.06 43,260.21 85,767.34 8,498.36 95,095.19 0.00 95.50	58% 33% 59% 31% 100% 79% 0% 2%	5 3 7 19 3 8 0 2	195.00 3,438.40 0.00 14,309.26 0.00 24,572.27 0.00 5,113.21	4% 67% 0% 5% 0% 21% 0% 98%	1 2 0 6 0 2 0 2	2,106.00 0.00 29,643.53 174,840.19 0.00 0.00 0.00	39% 0% 41% 64% 0% 0% 0%	2 0 3 4 0 0 0	5,435.97 5,113.46 72,903.74 274,916.79 8,498.36 119,667.46 0.00 5,208.71	100% 100% 100% 100% 100% 0% 100%	8 5 10 29 3 10 0 4
TOTAL REPAIRS & ALTERATIONS	\$237,526.63	48%	47	\$47,628.14	10%	13	\$206,589.72	42%	9	\$491,744.49	100%	69

### MARSHALL UNIVERSITY HIGHER EDUCATION REPORT CARD OF WEST VIRGINIA BUSINESSES EQUIPMENT, COMMODITIES AND SERVICES FOR FISCAL YEAR 2002 JULY 01. 2001 THROUGH JUNE 30. 2002

OUT OF STATE VENDOR WITH WEST VIRGINIA OUT OF STATE VENDOR TOTALS FOR ALL VENDORS WEST VIRGINIA VENDOR **BRANCH OFFICE** EQUIPMENT. COMMODITY OR SERVICE AMOUNT PCT NUMBER AMOUNT PCT NUMBER AMOUNT PCT NUMBER **AMOUNT** PCT NUMBER **ASSETS** 070 OFFICE & COMMUNICATIONS EQUIPMENT 146,636.70 60% 6 37,834.89 15% 10 60,485.03 25% 8 244.956.62 100% 24 071 MEDICAL EQUPMENT 8.003.07 47% 2 9,109.63 53% 2 0.00 0% 0 17,112.70 100% 4 072 RESEARCH & EDUCATIONAL EQUIPMENT 195.465.68 26% 11 548.305.77 72% 35 14.352.05 2% 3 758.123.50 100% 49 073 HOUSEHOLD EQUIP. & FURNISHINGS 128.451.45 99% 4 1.456.33 1% 1 0.00 0% 0 129.907.78 100% 5 074 BUILDING EQUIPMENT 79% 7% 2 142.698.36 19 12,479,00 24.440.74 14% 2 179.618.10 100% 23 075 VEHICLES 142.068.00 100% 0.00 0% 0 0.00 0% 0 142.068.00 100% 4 4 076 LIVESTOCK, FARM & CONSTRUCTION EQUIPMENT 4.945.91 100% 0% 0 0.00 0% 0 4.945.91 100% 0.00 1 077 BOOKS & PERIODICALS 9,473.22 4% 12 209,013.83 96% 79 122.09 0% 218,609.14 100% 92 078 OTHER CAPITAL EQUIPMENT 59.918.56 57% 8 22.198.98 21% 6 23.330.00 22% 105,447.54 100% 15 120 CONTRACTOR PAYMENTS FOR CAPITAL ASSET PROJE 0.00 0% 0 0.00 0% 0 0.00 0% 0 0.00 0% 0 121 PURCHASE OF MATERIALS AND SUPPLIES 0% 0% 0 0% 0 0.00 0 0.00 0.00 0% 0 0.00 122 CONSULTANT PAYMENTS FOR CAPITAL ASSET PROJE 0% 0 913,815.36 100% 0.00 0% 913,815.36 100% 3 3 0.00 0 37 138,883.90 143 BUILDING IMPROVEMENTS 1,079,901.86 84% 11% 6 5% 3 1,286,535.67 100% 46 67,749.91 144 RECLAMATION OF STATE OWNED PROPERTY 0% 0 0% 0 0.00 0% 0 0.00 0.00 0 0.00 0% 148 LAND IMPROVEMENTS 338.573.27 99% 8 2.133.11 1% 2 0.00 0% n 340.706.38 100% 10 149 LAND PURCHASES 522.640.00 100% 4 0.00 0% 0 0.00 0% n 522.640.00 100% 4 150 BUILDING PURCHASE OR CONSTRUCTION 2.400.000.00 94% 1 140,932.11 6% 0.00 0% 0 2,540,932.11 100% 2 1 170 COMPUTER EQUIPMENT 2% 5 2.201.134.17 87% 8 280.427.82 2.530.265.54 18 48.703.55 11% 5 100% 171 COMPUTER SOFTWARE 7.299.00 2 180.652.42 23 187.951.42 100% 25 4% 96% 0.00 0% 0 **TOTAL ASSETS** \$6.148.593.99 61% 127 \$3.504.134.14 35% 175 \$470.907.64 5% 23 \$10.123.635.77 100% 325 OTHER DISBURSEMENTS 088 BOND SALE COSTS 0.00 0.00 0% 0 0% 0 0.00 0% 0 0% 0 0.00 089 BANK COSTS 168.077.41 99% 2 1.251.28 1% 2 0.00 0% 0 169.328.69 100% 4 094 MISCELLANEOUS LAND EXPENSES 0.00 0% 0 0.00 0% 0 0.00 0% 0 0.00 0% 0 153 DEBT SERVICE (LEASES - PRINCIPAL) 0.00 0% 0 0.00 0% 0 0.00 0% 0 0.00 0% 0 154 DEBT SERVICE (LEASES - INTEREST) 0.00 0% 0 0.00 0% 0 0.00 0% 0 0.00 0% 0 TOTAL OTHER DISBURSEMENTS 2 2 4 \$168,077.41 99% \$1,251.28 1% \$0.00 0% 0 \$169,328.69 100% **FISCAL YEAR TOTAL** \$19,867,441.08 64% 1.547 \$8.020.272.03 26% 950 \$2,997,773.27 10% 129 \$30,885,486.38 100% 2.626

## SHEPHERD COLLEGE HIGHER EDUCATION REPORT CARD OF WEST VIRGINIA BUSINESSES EQUIPMENT, COMMODITIES AND SERVICES FOR FISCAL YEAR 2002 JULY 01, 2001 THROUGH JUNE 30, 2002

EQUIPMENT, COMMODITY OR SERVICE	WEST VIRGIN AMOUNT	OR IUMBER	OUT OF STA AMOUNT	OUT OF STAT WITH WEST BRANCH AMOUNT	VIRGINI	IA	TOTALS FOR ALL VENDORS AMOUNT PCT NUMBER					
CURRENT EXPENSE												
020 OFFICE EXPENSE 021 PRINTING & BINDING 022 RENTAL EXPENSE 023 UTILITIES 024 TELECOMMUNICATIONS 025 CONTRACTUAL & PROFESSIONAL 029 VEHICLE RENTAL 030 RENTALS (MACHINES & MISC.) 031 ASSOC. DUES & PROFESSIONAL MEMBERSHIPS 032 FIRE, AUTO, BOND & OTHER INSURANCE 033 FOOD PRODUCTS 034 CLOTHING, HOUSEHOLD & RECREATION SUPPLIES 035 ADVERTISING & PROMOTION 036 VEHICLE OPERATING EXPENSE 037 RESEARCH, EDUCATIONAL & MEDICAL SUPPLIES 038 ROUTINE MAINTENANCE CONTRACTS 039 MANUFACTURING SUPPLIES 040 MERCHANDISE FOR RESALE 042 HOSPITALITY 043 EDUCATIONAL TRAINING (STIPENDS) 045 FARM EXPENSE 046 SUBSISTENCE 051 MISCELLANEOUS 052 TRAINING & DEVELOPMENT 053 POSTAL & FREIGHT 054 COMPUTER SUPPLIES	6,755.27 13,021.70 14,976.00 190,544.72 3,598.68 398,882.48 48,369.65 2,525.00 12,020.00 700.00 11,888.53 14,542.18 1,947.83 28,402.74 12,261.05 0.00 22,142.80 583.48 0.00 0.00 8,301.23 26,463.01 34,036.45 155.42 1,681.08	2% 6% 6% 15% 1% 38% 76% 0% 4% 9% 3% 8% 8% 0% 0% 0% 0% 0% 0% 0% 0% 29% 21% 0% 91%	17 7 7 2 1 224 2 2 10 1 0 7 26 3 22 3 0 10 6 0 0 0 3 2 6 7 6 6 7 6 7 6 7 6 7 6 7 6 7 6 7 6 7	319,856.01 208,379.44 233,162.40 1,041,441.31 434,370.07 664,114.78 15,244.74 50,974.73 67,681.40 10,636.16 0.00 314,828.21 143,671.79 58,261.32 323,369.82 148,717.18 0.00 0.34,834.01 0.00 0.00 0.00 0.00 102,666.96 64,743.23 129,072.94 158,315.87	98% 94% 94% 85% 99% 62% 24% 95% 85% 94% 0% 97% 92% 92% 92% 92% 0% 0% 0% 0% 0% 0% 10% 93% 71% 79%	31 15 3 6 17 205 7 6 63 2 0 22 84 5 98 10 0 110 3 0 0 110 13 17 17	0.00 0.00	0% 0% 0% 0% 0% 0% 0% 0% 0% 0% 0% 0% 0% 0		326,611.28 221,401.14 248,138.40 1,231,986.03 437,968.75 1,062,997.26 63,614.39 53,499.73 79,701.40 11,336.16 0.00 326,716.74 158,213.97 60,209.15 351,772.56 160,978.23 0.00 2,413,003.31 35,417.49 0.00 0.00 110,968.19 91,206.24 163,109.39 158,471.29 1,838.58	100% 100% 100% 100% 100% 100% 100% 100%	48 22 10 8 18 429 9 8 73 3 0 29 110 8 120 13 0 0 120 9 0 0 48 88 19 19 19 10 10 10 10 10 10 10 10 10 10 10 10 10
057 ATTORNEY REIMBURSABLE EXPENSES	320.21	100%	1	0.00	0%	0	0.00	0%	Ō	320.21	100%	1
058 MISCELLANEOUS EQUIPMENT PURCHASES  TOTAL CURRENT EXPENSE	46,181.66 \$900,301.17	24% 11%	9 467	145,987.23 \$7,061,347.61	76% 89%	15 770	0.00 \$0.00	0% 0%	0	192,168.89 \$7,961,648.78	100% 100%	24 1,237
REPAIRS & ALTERATIONS	<del>\$9</del> 00,301.17	11%	407	<b>Ψ</b> 1,001,341.01	o <del>3</del> %	770	\$0.00	U7⁄0	U	\$1,901,048.18	100%	1,237
061 OFFICE & COMMUNICATIONS EQUIP. REPAIRS 062 RESEARCH, EDUCATION & MED. EQUIP. REPAIRS 063 BUILDING & HOUSEHOLD EQUIP. REPAIRS 064 ROUTINE MAINTENANCE OF BUILDINGS 065 VEHICLE REPAIRS 066 ROUTINE MAINTENANCE OF GROUNDS 067 FARM & CONSTRUCTION EQUIP. REPAIRS 068 OTHER REPAIRS & ALTERATIONS  TOTAL REPAIRS & ALTERATIONS	0.00 1,868.53 9,963.25 31,371.13 1,381.30 438.75 941.84 1,126.00 \$47.090.80	0% 6% 44% 3% 25% 0% 100% 10%	0 5 3 4 1 1 3	3,453.56 31,953.92 12,888.58 1,038,933.76 4,142.08 256,613.63 0.00 10,601.17 \$1,358,586.70	100% 94% 56% 97% 75% 100% 0% 90%	1 8 2 21 2 8 0 6	0.00 0.00 0.00 0.00 0.00 0.00 0.00 0.0	0% 0% 0% 0% 0% 0% 0%	0 0 0 0 0 0	3,453.56 33,822.45 22,851.83 1,070,304.89 5,523.38 257,052.38 941.84 11,727.17	100% 100% 100% 100% 100% 100%	1 13 5 25 3 9 1 9
TOTAL REPAIRS & ALTERATIONS	φ4 <i>1</i> ,090.60	370	10	φ1,300,000.70	3170	40	φυ.00	070	U	φ1,400,077.50	10070	00

## SHEPHERD COLLEGE HIGHER EDUCATION REPORT CARD OF WEST VIRGINIA BUSINESSES EQUIPMENT, COMMODITIES AND SERVICES FOR FISCAL YEAR 2002 JULY 01, 2001 THROUGH JUNE 30, 2002

EQUIPMENT, COMMODITY OR SERVICE  ASSETS	WEST VIRGINIA VENDOR AMOUNT PCT NUMBER			OUT OF STATE VENDOR AMOUNT PCT NUMBER			OUT OF STA WITH WES' BRANCH AMOUNT	T VIRGIN OFFICE	IIA	TOTALS FOR ALL VENDORS AMOUNT PCT NUMBER		
AGGLIG												
070 OFFICE & COMMUNICATIONS EQUIPMENT	16,733.00	21%	1	64,277.89	79%	11	0.00	0%	0	81,010.89	100%	12
071 MEDICAL EQUPMENT 072 RESEARCH & EDUCATIONAL EQUIPMENT	0.00 0.00	0% 0%	0	0.00 61.773.04	0% 100%	0 20	0.00 0.00	0% 0%	0 0	0.00 61.773.04	0% 100%	0 20
072 RESEARCH & EDOCATIONAL EQUIPMENT 073 HOUSEHOLD EQUIP. & FURNISHINGS	0.00	0%	0	44,762.72	100%	4	0.00	0%	0	44,762.72		4
074 BUILDING EQUIPMENT	17,300.00	53%	1	15,417.31	47%	2	0.00	0%	0	32.717.31	100%	3
075 VEHICLES	104,829.00	100%	3	0.00	0%	0	0.00	0%	Ō	104,829.00		3
076 LIVESTOCK, FARM & CONSTRUCTION EQUIPMENT	12,500.00	30%	1	28,867.11	70%	2	0.00	0%	0	41,367.11	100%	3
077 BOOKS & PERIODICALS	51.74	0%	3	272,308.90	100%	34	0.00	0%	0	272,360.64	100%	37
078 OTHER CAPITAL EQUIPMENT	7,640.00	29%	2	18,274.36	71%	8	0.00	0%	0	25,914.36	100%	10
120 CONTRACTOR PAYMENTS FOR CAPITAL ASSET PROJE	23,200.00	100%	1	0.00	0%	0	0.00	0%	0	23,200.00	100%	1
121 PURCHASE OF MATERIALS AND SUPPLIES 122 CONSULTANT PAYMENTS FOR CAPITAL ASSET PROJE	0.00 34,413.37	0% 10%	0 1	0.00 314.114.64	0% 90%	0 5	0.00 0.00	0% 0%	0	0.00 348.528.01	0% 100%	0 6
143 BUILDING IMPROVEMENTS	0.00	0%	0	1,601,486.37	100%	5	0.00	0%	0	1,601,486.37	100%	5
144 RECLAMATION OF STATE OWNED PROPERTY	0.00	0%	0	0.00	0%	0	0.00	0%	0	0.00	0%	0
148 LAND IMPROVEMENTS	0.00	0%	ő	44.833.50	100%	1	0.00	0%	ő	44.833.50		1
149 LAND PURCHASES	0.00	0%	0	0.00	0%	0	0.00	0%	0	0.00	0%	0
150 BUILDING PURCHASE OR CONSTRUCTION	0.00	0%	0	1,295,402.08	100%	1	0.00	0%	0	1,295,402.08	100%	1
170 COMPUTER EQUIPMENT	0.00	0%	0	560,115.24	100%	21	0.00	0%	0	560,115.24	100%	21
171 COMPUTER SOFTWARE	3,085.00	3%	1	105,606.85	97%	14	0.00	0%	0	108,691.85	100%	15
TOTAL ASSETS	\$219,752.11	5%	14	\$4,427,240.01	95%	128	\$0.00	0%	0	\$4,646,992.12	100%	142
OTHER DISBURSEMENTS												
088 BOND SALE COSTS	0.00	0%	0	0.00	0%	0	0.00	0%	0	0.00	0%	0
089 BANK COSTS	67,680.07	100%	1	0.00	0%	0	0.00	0%	0	67,680.07	100%	1
094 MISCELLANEOUS LAND EXPENSES	0.00	0%	0	0.00	0%	0	0.00	0%	0	0.00	0%	0
153 DEBT SERVICE (LEASES - PRINCIPAL)	0.00	0%	0	0.00	0%	0	0.00	0%	0	0.00	0%	0
154 DEBT SERVICE (LEASES - INTEREST)	0.00	0%	0	0.00	0%	0	0.00	0%	0	0.00	0%	0
TOTAL OTHER DISBURSEMENTS	\$67,680.07	100%	1	\$0.00	0%	0	\$0.00	0%	0	\$67,680.07	100%	1
FISCAL YEAR TOTAL	\$1,234,824.15	9%	500	\$12,847,174.32	91%	946	\$0.00	0%	0	\$14,081,998.47	100%	1,446

Note: This report was generated by WVFIMS, the State's Financial Information System. WVFIMS does not recognize the Out-of-State Vendor with West Virginia Branch Office parameter, so vendors in this category are included in the Out-of-State Vendor columns.

#### SOUTHERN WEST VIRGINIA COMMUNITY & TECHNICAL COLLEGE HIGHER EDUCATION REPORT CARD OF WEST VIRGINIA BUSINESSES EQUIPMENT, COMMODITIES AND SERVICES FOR FISCAL YEAR 2002 JULY 01, 2001 THROUGH JUNE 30, 2002

EQUIPMENT, COMMODITY OR SERVICE	WEST VIRGIN AMOUNT	OR IUMBER	OUT OF STAT	OUT OF STA WITH WES BRANCH AMOUNT	CVIRGIN OFFICE	AIA	TOTALS FOR ALL VENDORS AMOUNT PCT NUMBER					
CURRENT EXPENSE												
020 OFFICE EXPENSE 021 PRINTING & BINDING 022 RENTAL EXPENSE 023 UTILITIES 024 TELECOMMUNICATIONS 025 CONTRACTUAL & PROFESSIONAL 029 VEHICLE RENTAL 030 RENTALS (MACHINES & MISC.) 031 ASSOC. DUES & PROFESSIONAL MEMBERSHIPS 032 FIRE, AUTO, BOND & OTHER INSURANCE 033 FOOD PRODUCTS 034 CLOTHING, HOUSEHOLD & RECREATION SUPPLIES 035 ADVERTISING & PROMOTION 036 VEHICLE OPERATING EXPENSE 037 RESEARCH, EDUCATIONAL & MEDICAL SUPPLIES 038 ROUTINE MAINTENANCE CONTRACTS 039 MANUFACTURING SUPPLIES 040 MERCHANDISE FOR RESALE 042 HOSPITALITY 043 EDUCATIONAL TRAINING (STIPENDS) 045 FARM EXPENSE 046 SUBSISTENCE 051 MISCELLANEOUS 052 TRAINING & DEVELOPMENT 053 POSTAL & FREIGHT	66,572.69 40,440.32 14,464.00 34,610.14 39,281.77 990,490.32 3,333.87 56,386.52 5,697.97 0.00 0.00 31,335.60 109,708.87 1,993.60 60,359.33 22,802.50 0.00 78,704.68 41,951.94 0.00 0.00 82,080.95 20,318.58 13,284.74 61,729.68	60% 81% 100% 14% 30% 93% 31% 64% 17% 0% 98% 80% 15% 45% 70% 10% 98% 0% 0% 79% 63% 22%	40 10 10 9 15 128 4 2 14 0 0 7 42 15 25 8 0 6 30 0 0 51 26 126 126 127 127 128 129 129 129 129 129 129 129 129 129 129	38,521.56 9,366.79 0.00 23,917.62 773.23 36,612.79 7,477.46 3,207.84 28,706.00 0.00 420.38 26,458.84 7,154.71 68,483.82 2,096.78 0.00 692,917.76 368.18 0.00 0.00 17,561.56 10,514.24 1,705.73 151,920.55	35% 19% 0% 10% 1% 3% 69% 4% 83% 0% 1% 19% 54% 52% 6% 0% 90% 1% 0% 07% 33% 4% 4%	45 5 0 3 5 18 2 3 45 0 0 3 23 1 77 2 0 46 1 0 0 19 11 6 6 8	5,760.64	5% 0% 0% 77% 70% 4% 0% 0% 0% 1% 32% 3% 34% 0% 0% 0% 1% 0% 0% 0% 44% 44% 69%	2 0 1 2 9 4 0 7 0 0 0 2 2 3 1 9 2 0 0 0 0 0 0 0 0 0 0 0 0 0 0 0 0 0 0	110,854.89 49,807.11 14,504.00 251,037.58 132,546.98 1,068,480.12 10,811.33 87,425.87 34,403.97 0.00 31,857.54 137,394.18 13,367.95 132,696.95 32,636.28 0.00 772,973.83 42,858.87 0.00 0.00 103,854.63 32,151.99 48,521.63 214,137.62	100% 100% 100% 100% 100% 100% 100% 100%	87 15 11 14 29 150 6 12 59 0 0 12 68 17 111 12 0 54 33 0 0 74 41 26 44
056 ATTORNEY LEGAL SERVICE PAYMENTS 057 ATTORNEY REIMBURSABLE EXPENSES	27,168.77 0.00	100%	0	0.00 0.00	0% 0%	0 0	0.00 0.00	0% 0%	0	27,168.77 0.00	100%	0
057 ATTORNET REIMBURSABLE EXPENSES 058 MISCELLANEOUS EQUIPMENT PURCHASES	136,096.27	62%	12	82,587.47	37%	17	798.12	0%	1	219,481.86	100%	30
TOTAL CURRENT EXPENSE	\$1,938,813.11	54%	485	\$1,210,773.31	34%	360	\$419,386.53	12%	60	\$3,568,972.95	100%	905
REPAIRS & ALTERATIONS												
061 OFFICE & COMMUNICATIONS EQUIP. REPAIRS 062 RESEARCH, EDUCATION & MED. EQUIP. REPAIRS 063 BUILDING & HOUSEHOLD EQUIP. REPAIRS 064 ROUTINE MAINTENANCE OF BUILDINGS 065 VEHICLE REPAIRS 066 ROUTINE MAINTENANCE OF GROUNDS 067 FARM & CONSTRUCTION EQUIP. REPAIRS 068 OTHER REPAIRS & ALTERATIONS	1,592.44 2,652.32 72,871.72 75,830.39 1,650.71 2,178.88 67.10 374.50	100% 82% 91% 100% 100% 100% 100%	2 5 11 2 1 1	0.00 587.39 0.00 0.00 0.00 0.00 0.00 0.00	0% 18% 0% 0% 0% 0% 0%	0 1 0 0 0 0 0	0.00 0.00 7,590.21 0.00 0.00 0.00 0.00 0.00	0% 0% 9% 0% 0% 0% 0%	0 0 3 0 0 0	1,592.44 3,239.71 80,461.93 75,830.39 1,650.71 2,178.88 67.10 374.50	100% 100% 100% 100% 100% 100% 100%	2 3 8 11 2 1 1
TOTAL REPAIRS & ALTERATIONS	\$157,218.06	95%	25	\$587.39	0%	1	\$7,590.21	5%	3	\$165,395.66	100%	29

#### SOUTHERN WEST VIRGINIA COMMUNITY & TECHNICAL COLLEGE HIGHER EDUCATION REPORT CARD OF WEST VIRGINIA BUSINESSES EQUIPMENT, COMMODITIES AND SERVICES FOR FISCAL YEAR 2002 JULY 01, 2001 THROUGH JUNE 30, 2002

EQUIPMENT, COMMODITY OR SERVICE  ASSETS	WEST VIRGIN AMOUNT		OOR NUMBER	OUT OF STA AMOUNT		OOR NUMBER _	OUT OF STA WITH WES BRANCH AMOUNT	T VIRGIN I OFFICE	NIA	TOTALS FOR A AMOUNT		DORS NUMBER
070 OFFICE & COMMUNICATIONS EQUIPMENT 071 MEDICAL EQUPMENT 072 RESEARCH & EDUCATIONAL EQUIPMENT 073 HOUSEHOLD EQUIP. & FURNISHINGS 074 BUILDING EQUIPMENT 075 VEHICLES 076 LIVESTOCK, FARM & CONSTRUCTION EQUIPMENT 077 BOOKS & PERIODICALS 078 OTHER CAPITAL EQUIPMENT 120 CONTRACTOR PAYMENTS FOR CAPITAL ASSET PROJE 121 PURCHASE OF MATERIALS AND SUPPLIES 122 CONSULTANT PAYMENTS FOR CAPITAL ASSET PROJE 143 BUILDING IMPROVEMENTS 144 RECLAMATION OF STATE OWNED PROPERTY 148 LAND IMPROVEMENTS 149 LAND PURCHASES 150 BUILDING PURCHASE OR CONSTRUCTION 170 COMPUTER EQUIPMENT 171 COMPUTER SOFTWARE	27,247.30 0.00 260,515.00 0.00 48,919.15 0.00 25,900.47 102.57 0.00 0.00 0.00 44,838.80 0.00 0.00 0.00 0.00 0.00 7,660.80 0.00	84% 0% 73% 0% 00% 100% 31% 24% 0% 0% 0% 0% 0% 0% 0%	5 0 4 0 0 1 1 0 4 1 0 0 0 2 0 0 0 0 0 0 0 0 0 0 0 0 0 0 0	5,356.65 0.00 96,207.12 0.00 0.00 0.00 0.00 56,533.17 321.21 0.00 0.00 0.00 0.00 0.00 0.00 0.00	16% 0% 27% 0% 0% 0% 69% 76% 0% 0% 0% 0% 0% 0% 100%	1 0 6 0 0 0 0 23 1 0 0 0 0 0 0 0 0 0 0 0 0 0 0 0 0 0 0	0.00 0.00 2,396.74 0.00 0.00 0.00 0.00 0.00 0.00 0.00 0	0% 0% 1% 0% 0% 0% 0% 0% 0% 0% 0% 0% 0% 0% 0% 0%	0 0 1 0 0 0 0 0 0 0 0 0 0 0 0 0 0 0 0 0	32,603.95 0.00 359,118.86 0.00 0.00 48,919.15 0.00 82,433.64 423.78 0.00 0.00 0.00 44,838.80 0.00 0.00 0.00 0.00 158,379.60 6,577.20	100% 0% 100% 0% 100% 100% 100% 100% 0% 0% 0% 0% 0% 0% 100%	6 0 11 0 0 1 1 0 27 2 0 0 0 0 2 0 0 0 0 0 0 0 0 0 0 0
TOTAL ASSETS	\$415,184.09	57%	18	\$315,714.15	43%	40	\$2,396.74	0%	1	\$733,294.98	100%	59
OTHER DISBURSEMENTS  088 BOND SALE COSTS 089 BANK COSTS 094 MISCELLANEOUS LAND EXPENSES 153 DEBT SERVICE (LEASES - PRINCIPAL) 154 DEBT SERVICE (LEASES - INTEREST)  TOTAL OTHER DISBURSEMENTS	0.00 4,407.74 0.00 0.00 0.00 \$4,407.74	0% 100% 0% 0% 0%	0 0 0 0 0	0.00 0.00 0.00 0.00 0.00 0.00	0% 0% 0% 0% 0%	0 0 0 0 0	0.00 0.00 0.00 0.00 0.00 0.00	0% 0% 0% 0% 0%	0 0 0 0 0	0.00 4,407.74 0.00 0.00 0.00 \$4,407.74	0% 100% 0% 0% 0%	0 0 0 0 0
FISCAL YEAR TOTAL	\$2,515,623.00	56%	528	\$1,527,074.85	34%	401	\$429,373.48	10%	64	\$4,472,071.33	100%	993

## WEST LIBERTY STATE COLLEGE HIGHER EDUCATION REPORT CARD OF WEST VIRGINIA BUSINESSES EQUIPMENT, COMMODITIES AND SERVICES FOR FISCAL YEAR 2002 JULY 01, 2001 THROUGH JUNE 30, 2002

EQUIPMENT, COMMODITY OR SERVICE	WEST VIRGINIA VENDOR OUT OF STATE VENDO AMOUNT PCT NUMBER AMOUNT PCT NU						OUT OF STAT WITH WEST BRANCH AMOUNT	VIRGIN	IA	TOTALS FOR ALL VENDORS AMOUNT PCT NUMBER			
CURRENT EXPENSE													
020 OFFICE EXPENSE 021 PRINTING & BINDING 022 RENTAL EXPENSE 023 UTILITIES 024 TELECOMMUNICATIONS 025 CONTRACTUAL & PROFESSIONAL 029 VEHICLE RENTAL 030 RENTALS (MACHINES & MISC.) 031 ASSOC. DUES & PROFESSIONAL MEMBERSHIPS 032 FIRE, AUTO, BOND & OTHER INSURANCE 033 FOOD PRODUCTS 034 CLOTHING, HOUSEHOLD & RECREATION SUPPLIES 035 ADVERTISING & PROMOTION 036 VEHICLE OPERATING EXPENSE 037 RESEARCH, EDUCATIONAL & MEDICAL SUPPLIES 038 ROUTINE MAINTENANCE CONTRACTS 039 MANUFACTURING SUPPLIES 040 MERCHANDISE FOR RESALE 042 HOSPITALITY 043 EDUCATIONAL TRAINING (STIPENDS) 045 FARM EXPENSE 046 SUBSISTENCE 051 MISCELLANEOUS 052 TRAINING & DEVELOPMENT 053 POSTAL & FREIGHT 054 COMPUTER SUPPLIES 056 ATTORNEY REIMBURSABLE EXPENSES	861.17 9,208.76 8,040.00 122,614.01 621.71 1,137,535.80 11,901.89 55,831.26 12,425.00 0.00 10,383.48 13,453.05 0.000 6,062.29 6,936.77 0.00 0,00 0,00 0,00 2,999.65 8,775.45 0,00 6,062.29 6,936.77 0,00 0,00 0,00 2,928.24 7,284.39 5,591.76 26.29 5,881.00 23.14	0% 11% 70% 12% 0% 36% 39% 59% 29% 0% 10% 11% 0% 20% 0% 9% 11% 0% 6% 77% 8% 0% 100%	6 9 10 6 1 687 2 7 11 0 0 7 15 0 14 4 0 1 16 0 0 2 2 2 3 1 1 1 0 0 0 0 0 0 0 0 0 0 0 0 0 0 0 0	206,043.62 76,792.98 3,376.00 870,431.27 190,737.96 2,054,978.85 18,602.91 38,291.85 31,006.00 20,046.91 0.00 95,422.76 113,949.98 22,211.65 141,339.70 35,162.73 0.00 60,812.37 56,853.19 0.00 47,299.15 2,184.50 68,550.48 9,353.64 0.00 0.00	100% 89% 30% 88% 100% 64% 61% 41% 70% 90% 89% 100% 98% 80% 0% 91% 89% 0% 94% 23% 92% 100% 0%	17 6 1 5 12 206 5 7 49 0 0 10 25 4 13 6 0 0 12 4 0 0 0 17 5 5 4 0 0 0 0 0 0 0 0 0 0 0 0 0 0 0 0 0	0.00 0.00 0.00 0.00 0.00 0.00 0.00 0.0	0% 0% 0% 0% 0% 0% 0% 0% 0% 0% 0% 0% 0% 0	0 0 0 0 0 0 0 0 0 0 0 0 0 0 0 0 0 0 0	206,904.79 86,001.74 11,416.00 993,045.28 191,359.67 3,192,514.65 30,504.80 94,123.11 43,431.00 20,0461 0.00 105,806.24 127,403.03 22,211.65 144,398.18 43,938.18 0.00 66,874.66 63,789.96 0.00 0.00 0.00 0.00 50,227.39 9,468.89 74,142.24 9,379.93 5,881.00 23.14	100% 100% 100% 100% 100% 100% 100% 100%	23 15 11 11 13 893 7 14 60 0 0 17 40 4 28 10 0 0 13 20 0 0 0 0 0 13 20 0 0 0 0 0 0 0 0 0 0 0 0 0 0 0 0 0 0	
057 ATTORNEY REIMBURSABLE EXPENSES 058 MISCELLANEOUS EQUIPMENT PURCHASES	23.14 9,091.24	100% 4%	0 5	0.00 202,313.31	0% 96%	0 12	0.00 0.00	0% 0%	0 0	23.14 211,404.55	100% 100%	0 17	
TOTAL CURRENT EXPENSE	\$1,438,476.35	25%	849	\$4,365,761.81	75%	425	\$58.83	0%	1	\$5,804,296.99	100%	1,275	
REPAIRS & ALTERATIONS													
061 OFFICE & COMMUNICATIONS EQUIP. REPAIRS 062 RESEARCH, EDUCATION & MED. EQUIP. REPAIRS 063 BUILDING & HOUSEHOLD EQUIP. REPAIRS 064 ROUTINE MAINTENANCE OF BUILDINGS 065 VEHICLE REPAIRS 066 ROUTINE MAINTENANCE OF GROUNDS 067 FARM & CONSTRUCTION EQUIP. REPAIRS 068 OTHER REPAIRS & ALTERATIONS	30,566.26 4,895.80 43,099.40 212,945.97 0.00 1,665.70 0.00 0.00	74% 40% 58% 35% 0% 30% 0%	3 3 4 13 0 2 0 0	10,536.42 7,246.55 30,413.55 395,173.55 12,581.84 3,859.51 2,817.16 6,841.75	26% 60% 41% 65% 100% 70% 100%	3 2 1 5 0 0 0 2	0.00 0.00 1,174.80 0.00 0.00 0.00 0.00 0.00	0% 0% 2% 0% 0% 0% 0%	0 0 1 0 0 0	41,102.68 12,142.35 74,687.75 608,119.52 12,581.84 5,525.21 2,817.16 6,841.75	100% 100% 100% 100% 100% 100% 100%	6 5 6 18 0 2 0 2	
TOTAL REPAIRS & ALTERATIONS	\$293,173.13	38%	25	\$469,470.33	61%	13	\$1,174.80	0%	1	\$763,818.26	100%	39	

# WEST LIBERTY STATE COLLEGE HIGHER EDUCATION REPORT CARD OF WEST VIRGINIA BUSINESSES EQUIPMENT, COMMODITIES AND SERVICES FOR FISCAL YEAR 2002 JULY 01, 2001 THROUGH JUNE 30, 2002

EQUIPMENT, COMMODITY OR SERVICE  ASSETS	WEST VIRGIN AMOUNT		OOR NUMBER	OUT OF STA AMOUNT		OOR NUMBER	OUT OF STA WITH WES' BRANCH AMOUNT	T VIRGIN	IIA	TOTALS FOR A AMOUNT		DORS NUMBER
ASSETS												
070 OFFICE & COMMUNICATIONS EQUIPMENT 071 MEDICAL EQUPMENT 072 RESEARCH & EDUCATIONAL EQUIPMENT 073 HOUSEHOLD EQUIP. & FURNISHINGS 074 BUILDING EQUIPMENT 075 VEHICLES 076 LIVESTOCK, FARM & CONSTRUCTION EQUIPMENT 077 BOOKS & PERIODICALS 078 OTHER CAPITAL EQUIPMENT 120 CONTRACTOR PAYMENTS FOR CAPITAL ASSET PROJE 121 PURCHASE OF MATERIALS AND SUPPLIES 122 CONSULTANT PAYMENTS FOR CAPITAL ASSET PROJE 143 BUILDING IMPROVEMENTS 144 RECLAMATION OF STATE OWNED PROPERTY 148 LAND IMPROVEMENTS 149 LAND PURCHASES 150 BUILDING PURCHASE OR CONSTRUCTION	8,359.50 0.00 15,193.85 29,499.35 4,230.00 18,688.00 0.00 3,469.17 0.00 0.00 50,169.21 0.00 1,060.00 0.00	68% 0% 15% 71% 76% 100% 0% 20% 0% 0% 0% 12% 0% 7% 0%	2 0 3 2 2 0 0 0 1 0 0 0 5 0 0	3,886.06 0.00 86,150.68 12,041.03 1,310.86 0.00 31,713.78 74,461.04 14,045.59 0.00 0.00 32,869.87 382,590.12 0.00 13,598.94 0.00 23,865.50	32% 0% 85% 29% 24% 0% 100% 80% 0% 0% 0% 93% 0% 100%	0 0 11 1 0 0 2 15 3 0 0 0 5 0	0.00 0.00 0.00 0.00 0.00 0.00 0.00 0.0	0% 0% 0% 0% 0% 0% 0% 0% 0% 0% 0% 0%	0 0 0 0 0 0 0 0 0 0	12,245.56 0.00 101,344.53 41,540.38 5,540.86 18,688.00 31,713.78 74,461.04 17,514.76 0.00 0.00 32,869.87 432,759.33 0.00 14,658.94 0.00 23,865.50	100% 0% 100% 100% 100% 100% 100% 100% 0% 100% 100% 0% 100%	2 0 14 3 2 0 2 15 4 0 0 0 10 0
170 COMPUTER EQUIPMENT	13,600.00	25%	0	40,091.40	75%	3	0.00	0%	0	53,691.40		3
171 COMPUTER SOFTWARE	0.00	0%	0	10,406.72	100%	2	0.00	0%	0	10,406.72	100%	2
TOTAL ASSETS	\$144,269.08	17%	16	\$727,031.59	83%	43	\$0.00	0%	0	\$871,300.67	100%	59
OTHER DISBURSEMENTS												
088 BOND SALE COSTS 089 BANK COSTS 094 MISCELLANEOUS LAND EXPENSES 153 DEBT SERVICE (LEASES - PRINCIPAL) 154 DEBT SERVICE (LEASES - INTEREST)  TOTAL OTHER DISBURSEMENTS	0.00 19,953.78 0.00 0.00 0.00 \$19,953.78	0% 100% 0% 0% 0% 100%	0 0 0 0 0	0.00 0.00 0.00 0.00 0.00 0.00	0% 0% 0% 0% 0%	0 0 0 0 0	0.00 0.00 0.00 0.00 0.00 0.00	0% 0% 0% 0% 0%	0 0 0 0 0	0.00 19,953.78 0.00 0.00 0.00 \$19,953.78	0% 100% 0% 0% 0% 100%	0 0 0 0 0
FISCAL YEAR TOTAL	\$1,895,872.34	25%	890	\$5,562,263.73	75%	481	\$1,233.63	0%	2	\$7,459,369.70	100%	1,373

## WEST VIRGINIA NORTHERN COMMUNITY COLLEGE HIGHER EDUCATION REPORT CARD OF WEST VIRGINIA BUSINESSES EQUIPMENT, COMMODITIES AND SERVICES FOR FISCAL YEAR 2002 JULY 01, 2001 THROUGH JUNE 30, 2002

EQUIPMENT, COMMODITY OR SERVICE	WEST VIRGIN AMOUNT	OUT OF STA		OR IUMBER	OUT OF STA <sup>-</sup> WITH WEST BRANCH AMOUNT	VIRGINI	A	TOTALS FOR A AMOUNT		ORS IUMBER		
CURRENT EXPENSE												
020 OFFICE EXPENSE 021 PRINTING & BINDING 022 RENTAL EXPENSE 023 UTILITIES 024 TELECOMMUNICATIONS 025 CONTRACTUAL & PROFESSIONAL 029 VEHICLE RENTAL 030 RENTALS (MACHINES & MISC.) 031 ASSOC. DUES & PROFESSIONAL MEMBERSHIPS 032 FIRE, AUTO, BOND & OTHER INSURANCE 033 FOOD PRODUCTS 034 CLOTHING, HOUSEHOLD & RECREATION SUPPLIES 035 ADVERTISING & PROMOTION 036 VEHICLE OPERATING EXPENSE 037 RESEARCH, EDUCATIONAL & MEDICAL SUPPLIES 038 ROUTINE MAINTENANCE CONTRACTS 039 MANUFACTURING SUPPLIES 040 MERCHANDISE FOR RESALE 042 HOSPITALITY 043 EDUCATIONAL TRAINING (STIPENDS) 045 FARM EXPENSE 046 SUBSISTENCE 051 MISCELLANEOUS 052 TRAINING & DEVELOPMENT 053 POSTAL & FREIGHT 054 COMPUTER SUPPLIES	14,953.49 23,021.21 46,816.00 44,066.06 0.00 112,216.95 1,035.00 0.00 989.00 0.00 4,030.38 45,069.92 23.01 9,072.94 0.00 0.00 0.00 3,030.32 0.00 0.00 23,796.35 5,633.46 36,316.09 0.00	31% 70% 100% 19% 0% 35% 6% 0% 11% 0% 13% 61% 1% 5% 0% 0% 47% 0% 0% 47% 0% 0% 90% 300%	12 11 11 5 0 38 2 0 6 0 0 5 22 2 9 0 0 0 0 0 0 0 0 0 0 0 0 0 0 0 0	33,909.58 10,040.52 0.00 189,580.38 81,644.72 206,601.30 15,580.31 27,882.92 8,336.00 0.00 25,960.82 29,198.79 2,387.28 156,468.72 12,338.20 0.00 4,628.38 3,407.13 0.00 0.00 10,432.96 12,950.60 4,019.57 13,804.53 0.00	69% 30% 0% 81% 100% 65% 94% 100% 89% 0% 100% 39% 95% 100% 53% 0% 0% 100% 100% 100%	14 3 0 6 12 21 2 2 11 0 0 1 16 4 23 3 0 0 2 4 0 0 0 14 15 15 4 0 0 0 0 0 0 0 0 0 0 0 0 0 0 0 0 0 0	0.00 0.00 0.00 0.00 0.00 0.00 0.00 0.0	0% 0% 0% 0% 0% 0% 0% 0% 0% 0% 0% 0% 0% 0		48,863.07 33,061.73 46,816.00 233,646.44 81,644.72 318,818.25 16,615.31 27,882.92 9,325.00 0.00 29,991.20 74,268.71 2,410.29 165,541.66 12,338.20 0.00 4,628.38 6,437.45 0.00 0.00 34,229.31 18,584.06 40,335.66 13,804.53 0.00	100% 100% 100% 100% 100% 0% 0% 100% 100	26 4 11 11 12 59 4 2 17 0 0 6 38 6 32 3 0 2 18 0 0 0 0 0 0 0 0 0 0 0 0 0 0 0 0 0 0
057 ATTORNEY REIMBURSABLE EXPENSES 058 MISCELLANEOUS EQUIPMENT PURCHASES	0.00 16,899.95	0% 12%	0 6	0.00 118,918.31	0% 88%	0 9	0.00 0.00	0% 0%	0	0.00 135,818.26	0% 100%	0 15
TOTAL CURRENT EXPENSE	\$386,970.13	29%	178	\$968,091.02	71%	174	\$0.00	0%	0	\$1,355,061.15	100%	352
REPAIRS & ALTERATIONS												
061 OFFICE & COMMUNICATIONS EQUIP. REPAIRS 062 RESEARCH, EDUCATION & MED. EQUIP. REPAIRS 063 BUILDING & HOUSEHOLD EQUIP. REPAIRS 064 ROUTINE MAINTENANCE OF BUILDINGS 065 VEHICLE REPAIRS 066 ROUTINE MAINTENANCE OF GROUNDS 067 FARM & CONSTRUCTION EQUIP. REPAIRS 068 OTHER REPAIRS & ALTERATIONS	829.50 5,227.50 12,134.00 61,772.84 0.00 2,775.00 0.00	10% 70% 96% 56% 0% 67% 0%	2 4 2 13 0 1 0	7,547.28 2,280.89 485.44 49,117.31 1,555.53 1,344.00 0.00	90% 30% 4% 44% 100% 33% 0% 0%	4 3 1 6 1 1 0	0.00 0.00 0.00 0.00 0.00 0.00 0.00	0% 0% 0% 0% 0% 0% 0%	0 0 0 0 0 0	8,376.78 7,508.39 12,619.44 110,890.15 1,555.53 4,119.00 0.00	100%	6 7 3 19 1 2 0
TOTAL REPAIRS & ALTERATIONS	\$82,738.84	57%	22	\$62,330.45	43%	16	\$0.00	0%	0	\$145,069.29	100%	38

### WEST VIRGINIA NORTHERN COMMUNITY COLLEGE HIGHER EDUCATION REPORT CARD OF WEST VIRGINIA BUSINESSES EQUIPMENT, COMMODITIES AND SERVICES FOR FISCAL YEAR 2002 JULY 01, 2001 THROUGH JUNE 30, 2002

OUT OF STATE VENDOR

							OUT OF STA	VIRGINI				
EQUIPMENT, COMMODITY OR SERVICE	WEST VIRGIN AMOUNT	PCT N		OUT OF STATE		OR <u>IUMBER</u> _	BRANCH AMOUNT	PCT NU	JMBER_	TOTALS FOR A AMOUNT		NUMBER
ASSETS												
070 OFFICE & COMMUNICATIONS EQUIPMENT	3,849.00	49%	1	3,963.98	51%	1	0.00	0%	0	7,812.98	100%	2
071 MEDICAL EQUPMENT	0.00	0%	0	0.00	0%	0	0.00	0%	0	0.00	0%	0
072 RESEARCH & EDUCATIONAL EQUIPMENT	0.00	0%	0	33,831.03	100%	6	0.00	0%	0	33,831.03		6
073 HOUSEHOLD EQUIP. & FURNISHINGS 074 BUILDING EQUIPMENT	0.00 0.00	0% 0%	0	169.96 185.54	100% 100%	1	0.00 0.00	0% 0%	0 0	169.96 185.54		1
074 BOILDING EQUIPMENT 075 VEHICLES	0.00	0%	0	0.00	0%	0	0.00	0%	0	0.00	0%	0
076 LIVESTOCK, FARM & CONSTRUCTION EQUIPMENT	0.00	0%	0	0.00	0%	0	0.00	0%	0	0.00	0%	0
077 BOOKS & PERIODICALS	485.73	1%	5	74,693.20	99%	18	0.00	0%	Ö	75,178.93		23
078 OTHER CAPITAL EQUIPMENT	188.95	4%	1	4,276.58	96%	2	0.00	0%	Ö	4,465.53		3
120 CONTRACTOR PAYMENTS FOR CAPITAL ASSET PROJE	0.00	0%	0	0.00	0%	0	0.00	0%	0	0.00	0%	0
121 PURCHASE OF MATERIALS AND SUPPLIES	0.00	0%	0	0.00	0%	0	0.00	0%	0	0.00	0%	0
122 CONSULTANT PAYMENTS FOR CAPITAL ASSET PROJE	0.00	0%	0	0.00	0%	0	0.00	0%	0	0.00	0%	0
143 BUILDING IMPROVEMENTS	0.00	0%	0	15,000.00	100%	1	0.00	0%	0	15,000.00		1
144 RECLAMATION OF STATE OWNED PROPERTY	0.00	0%	0	0.00	0%	0	0.00	0%	0	0.00	0%	0
148 LAND IMPROVEMENTS 149 LAND PURCHASES	4,262.50	100% 0%	1	0.00	0%	0	0.00	0%	0	4,262.50		1
150 BUILDING PURCHASES OR CONSTRUCTION	0.00 0.00	0% 0%	0	0.00 0.00	0% 0%	0 0	0.00 0.00	0% 0%	0 0	0.00 0.00	0% 0%	0
170 COMPUTER EQUIPMENT	2,250.00	4%	1	49,206.65	96%	5	0.00	0%	0	51,456.65	100%	6
171 COMPUTER SOFTWARE	1,500.00	13%	1	9,785.46	87%	5	0.00	0%	0	11,285.46	100%	6
TOTAL ASSETS	\$12,536.18	6%	10	\$191,112.40	94%	40	\$0.00	0%	0	\$203,648.58	100%	50
OTHER DISBURSEMENTS												
088 BOND SALE COSTS	0.00	0%	0	0.00	0%	0	0.00	0%	0	0.00	0%	0
089 BANK COSTS	5,753.76	67%	1	2,827.50	33%	1	0.00	0%	0	8,581.26	100%	2
094 MISCELLANEOUS LAND EXPENSES	0.00	0%	0	0.00	0%	0	0.00	0%	0	0.00	0%	0
153 DEBT SERVICE (LEASES - PRINCIPAL)	0.00	0%	0	0.00	0%	0	0.00	0%	0	0.00	0%	0
154 DEBT SERVICE (LEASES - INTEREST)	0.00	0%	0	0.00	0%	0	0.00	0%	0	0.00	0%	0
TOTAL OTHER DISBURSEMENTS	\$5,753.76	67%	1	\$2,827.50	33%	1	\$0.00	0%	0	\$8,581.26	100%	2
FISCAL YEAR TOTAL	\$487,998.91	28%	211	\$1,224,361.37	72%	231	\$0.00	0%	0	\$1,712,360.28	100%	442

Note: This report was generated by WVFIMS, the State's Financial Information System. WVFIMS does not recognize the Out-of-State Vendor with West Virginia Branch Office parameter, so vendors in this category are included in the Out-of-State Vendor columns.

## WEST VIRGINIA STATE COLLEGE HIGHER EDUCATION REPORT CARD OF WEST VIRGINIA BUSINESSES EQUIPMENT, COMMODITIES AND SERVICES FOR FISCAL YEAR 2002 JULY 01, 2001 THROUGH JUNE 30, 2002

EQUIPMENT, COMMODITY OR SERVICE	WEST VIRGINIA VENDOR OUT OF STATE VENDOR AMOUNT PCT NUMBER AMOUNT PCT NUMB					OUT OF STA WITH WES BRANCH AMOUNT	T VIRGIN OFFICE	AIV	TOTALS FOR A AMOUNT	LL VENDO PCT N		
CURRENT EXPENSE												
020 OFFICE EXPENSE 021 PRINTING & BINDING 022 RENTAL EXPENSE 023 UTILITIES 024 TELECOMMUNICATIONS 025 CONTRACTUAL & PROFESSIONAL 029 VEHICLE RENTAL 030 RENTALS (MACHINES & MISC.) 031 ASSOC. DUES & PROFESSIONAL MEMBERSHIPS 032 FIRE, AUTO, BOND & OTHER INSURANCE 033 FOOD PRODUCTS 034 CLOTHING, HOUSEHOLD & RECREATION SUPPLIES 035 ADVERTISING & PROMOTION 036 VEHICLE OPERATING EXPENSE 037 RESEARCH, EDUCATIONAL & MEDICAL SUPPLIES 038 ROUTINE MAINTENANCE CONTRACTS 039 MANUFACTURING SUPPLIES 040 MERCHANDISE FOR RESALE 042 HOSPITALITY 043 EDUCATIONAL TRAINING (STIPENDS) 045 FARM EXPENSE 046 SUBSISTENCE 051 MISCELLANEOUS 052 TRAINING & DEVELOPMENT 053 POSTAL & FREIGHT 054 COMPUTER SUPPLIES 056 ATTORNEY REIMBURSABLE EXPENSES	129,695.35 12,330.69 7,172.80 226,536.33 6,023.33 355,456.89 20,566.01 96,273.66 26,502.00 0.00 175,110.02 171,904.83 35,627.92 193,585.54 67,925.60 0.00 179,544.99 225,590.49 0.00 0.00 109,619.35 7,892.66 113,536.34 35,266.84 160.00 0.00	65% 41% 100% 20% 2% 17% 67% 54% 30% 0% 95% 89% 83% 875% 47% 0% 13% 97% 0% 13% 19% 99% 100%	19 4 3 6 126 3 4 17 0 7 34 4 24 5 0 0 388 13 5 2 0 0	61,582.20 18,040.00 0.00 299,559.67 316,949.72 931,475.33 9,917.46 29,193.00 60,679.00 21,714.00 0.00 8,472.85 21,131.56 7,068.57 53,278.20 70,779.50 0.00 1,152,521.81 5,772.47 0.00 0.00 34,933.84 800.00 17,907.70 487.79 0.00 0.00	31% 59% 0% 27% 98% 45% 33% 16% 70% 5% 111% 17% 21% 49% 0% 86% 2% 0% 0% 23% 9% 12% 1% 0%	6 1 0 1 11 52 3 3 47 1 0 4 9 1 47 5 0 48 1 0 0 0 8 1 1 0 0 0 0 0 0 0 0 0 0 0 0	8,654.90 0.00 0.00 594,617.66 339.41 772,910.16 0.00 54,144.81 0.00 0.00 948.31 575.25 0.00 11,276.45 4,505.00 0.00 873.56 45.00 0.00 10,665.96 0.00 11,823.09 0.00 0.00 0.00 0.00 0.00 0.00 0.00	4% 0% 0% 53% 0% 38% 0% 0% 0% 1% 0% 0% 0% 0% 0% 0% 0% 0% 0% 0%	2 0 0 1 1 4 0 2 0 0 0 2 1 0 0 2 1 0 0 0 0 1 0 0 0 0	199,932.45 30,370.69 7,172.80 1,120,713.66 323,312.46 2,059,842.38 30,483.47 179,611.47 87,181.00 21,714.00 0.00 184,531.18 193,611.64 42,696.49 258,140.19 143,210.10 0.00 1,332,940.36 231,407.96 0.00 0.00 0.00 0.00 155,219.15 8,692.66 143,267.13 35,754.63 160.00 0.00	100% 100% 100% 100% 100% 100% 100% 100%	27 5 3 8 18 182 6 9 64 1 0 13 44 5 73 11 0 55 47 0 0 0 47 14 13 3 0
058 MISCELLANEOUS EQUIPMENT PURCHASES	225,023.24	83%	9	45,182.80	17%	5	0.00	0%	0	270,206.04	100%	14
TOTAL CURRENT EXPENSE	\$2,421,344.88	34%	378	\$3,167,447.47	45%	261	\$1,471,379.56	21%	23	\$7,060,171.91	100%	662
REPAIRS & ALTERATIONS												
061 OFFICE & COMMUNICATIONS EQUIP. REPAIRS 062 RESEARCH, EDUCATION & MED. EQUIP. REPAIRS 063 BUILDING & HOUSEHOLD EQUIP. REPAIRS 064 ROUTINE MAINTENANCE OF BUILDINGS 065 VEHICLE REPAIRS 066 ROUTINE MAINTENANCE OF GROUNDS 067 FARM & CONSTRUCTION EQUIP. REPAIRS 068 OTHER REPAIRS & ALTERATIONS	24,767.88 11,955.86 240,690.03 208,719.20 38,101.29 58,715.92 8,260.97 5,183.91	81% 100% 83% 89% 95% 82% 100% 72%	4 5 18 18 6 5 1 2	877.51 0.00 19,261.80 6,311.03 2,103.00 8,729.95 0.00 1,967.46	3% 0% 7% 3% 5% 12% 0% 28%	2 0 6 3 1 3 0 2	4,955.00 0.00 29,701.59 18,334.96 0.00 4,136.26 0.00 0.00	16% 0% 10% 8% 0% 6% 0%	1 0 6 2 0 1 0	30,600.39 11,955.86 289,653.42 233,365.19 40,204.29 71,582.13 8,260.97 7,151.37	100% 100% 100% 100% 100%	7 5 30 23 7 9 1 4
TOTAL REPAIRS & ALTERATIONS	\$596,395.06	86%	59	\$39,250.75	6%	17	\$57,127.81	8%	10	\$692,773.62	100%	86

## WEST VIRGINIA STATE COLLEGE HIGHER EDUCATION REPORT CARD OF WEST VIRGINIA BUSINESSES EQUIPMENT, COMMODITIES AND SERVICES FOR FISCAL YEAR 2002 JULY 01, 2001 THROUGH JUNE 30, 2002

EQUIPMENT, COMMODITY OR SERVICE  ASSETS	WEST VIRGIN AMOUNT		OOR NUMBER	OUT OF STA AMOUNT		OOR NUMBER	OUT OF STA WITH WES BRANCH AMOUNT		IIA	TOTALS FOR A AMOUNT		DORS NUMBER
A33E13												
070 OFFICE & COMMUNICATIONS EQUIPMENT 071 MEDICAL EQUPMENT 072 RESEARCH & EDUCATIONAL EQUIPMENT 073 HOUSEHOLD EQUIP. & FURNISHINGS 074 BUILDING EQUIPMENT 075 VEHICLES 076 LIVESTOCK, FARM & CONSTRUCTION EQUIPMENT 077 BOOKS & PERIODICALS 078 OTHER CAPITAL EQUIPMENT 120 CONTRACTOR PAYMENTS FOR CAPITAL ASSET PROJE 121 PURCHASE OF MATERIALS AND SUPPLIES 122 CONSULTANT PAYMENTS FOR CAPITAL ASSET PROJE 143 BUILDING IMPROVEMENTS 144 RECLAMATION OF STATE OWNED PROPERTY 148 LAND IMPROVEMENTS 149 LAND PURCHASES 150 BUILDING PURCHASE OR CONSTRUCTION	33,713.51 0.00 56,563.80 5,799.00 29,820.02 4,200.00 0.00 141,464.67 1,391.00 0.00 0.00 278,792.00 0.00 0.00 278,792.00 0.00 2,196.81 0.00	100% 0% 43% 100% 100% 51% 100% 0% 0% 0% 100% 0% 100%	2 0 7 0 2 0 0 4 0 0 0 0 1 0 0	0.00 0.00 60,345.33 0.00 0.00 6,500.00 136,761.98 0.00 0.00 0.00 0.00 0.00 0.00 0.00	0% 0% 46% 0% 0% 100% 49% 0% 0% 0% 0% 0%	0 0 5 0 0 0 0 17 0 0 0 0	0.00 0.00 14,931.00 0.00 0.00 0.00 0.00 0.00 0.00 0.00	0% 0% 11% 0% 0% 0% 0% 0% 0% 0% 0% 0% 0%	0 0 1 0 0 0 0 0 0 0 0 0 0	33,713.51 0.00 131,840.13 5,799.00 29,820.02 4,200.00 6,500.00 278,226.65 1,391.00 0.00 0.00 278,792.00 0.00 278,792.00 0.00 2,196.81 0.00	0% 100% 100% 100%	2 0 13 0 2 0 0 21 0 0 0 0 1 0 0
170 COMPUTER EQUIPMENT 171 COMPUTER SOFTWARE	40,379.16 7,557.87	22% 30%	2	137,494.45 17,697.50	76% 70%	4 4	2,746.00 0.00	2% 0%	1 0	180,619.61 25,255.37	100% 100%	7 5
TOTAL ASSETS	\$601,877.84	62%	19	\$358,799.26	37%	30	\$17,677.00	2%	2	\$978,354.10	100%	51
OTHER DISBURSEMENTS												
088 BOND SALE COSTS 089 BANK COSTS 094 MISCELLANEOUS LAND EXPENSES 153 DEBT SERVICE (LEASES - PRINCIPAL) 154 DEBT SERVICE (LEASES - INTEREST)  TOTAL OTHER DISBURSEMENTS	0.00 34,513.85 0.00 0.00 0.00 \$34,513.85	0% 100% 0% 0% 0% 100%	0 0 0 0 0	0.00 0.00 0.00 0.00 0.00 0.00	0% 0% 0% 0% 0%	0 0 0 0 0	0.00 0.00 0.00 0.00 0.00 0.00	0% 0% 0% 0% 0%	0 0 0 0 0	0.00 34,513.85 0.00 0.00 0.00 \$34,513.85	0% 100% 0% 0% 0% 100%	0 0 0 0 0
FISCAL YEAR TOTAL	\$3,654,131.63	42%	456	\$3,565,497.48	41%	308	\$1,546,184.37	18%	35	\$8,765,813.48	100%	799

## WEST VIRGINIA SCHOOL OF OSTEOPATHIC MEDICINE HIGHER EDUCATION REPORT CARD OF WEST VIRGINIA BUSINESSES EQUIPMENT, COMMODITIES AND SERVICES FOR FISCAL YEAR 2002 JULY 01, 2001 THROUGH JUNE 30, 2002

EQUIPMENT, COMMODITY OR SERVICE	WEST VIRGINIA VENDOR OUT OF STATE VENDOR					OUT OF STA WITH WES BRANCH AMOUNT	T VIRGIN OFFICE	AIA	TOTALS FOR A AMOUNT		ORS IUMBER	
CURRENT EXPENSE												
020 OFFICE EXPENSE 021 PRINTING & BINDING 022 RENTAL EXPENSE 023 UTILITIES 024 TELECOMMUNICATIONS 025 CONTRACTUAL & PROFESSIONAL 029 VEHICLE RENTAL 030 RENTALS (MACHINES & MISC.) 031 ASSOC. DUES & PROFESSIONAL MEMBERSHIPS 032 FIRE, AUTO, BOND & OTHER INSURANCE 033 FOOD PRODUCTS 034 CLOTHING, HOUSEHOLD & RECREATION SUPPLIES 035 ADVERTISING & PROMOTION 036 VEHICLE OPERATING EXPENSE 037 RESEARCH, EDUCATIONAL & MEDICAL SUPPLIES 038 ROUTINE MAINTENANCE CONTRACTS 039 MANUFACTURING SUPPLIES 040 MERCHANDISE FOR RESALE 042 HOSPITALITY 043 EDUCATIONAL TRAINING (STIPENDS) 045 FARM EXPENSE 046 SUBSISTENCE 051 MISCELLANEOUS 052 TRAINING & DEVELOPMENT 053 POSTAL & FREIGHT 054 COMPUTER SUPPLIES	34,617.63 25,410.48 3,897.10 36,574.84 3,901.57 1,534,315.52 0.00 13,151.71 50,100.00 136,929.75 0.00 43,921.59 14,155.71 3,264.09 5,492.62 27,582.75 0.00 200,562.67 37,313.49 0.00 0.00 0.00 50,728.00 12,569.59 4,771.55 10,200.57 2,101.29	42% 64% 63% 10% 4% 0% 14% 55% 100% 58% 52% 27% 9% 60% 0% 55% 74% 0% 0% 49% 33% 49% 310% 25%	8 3 3 6 5 202 0 0 2 2 2 0 0 3 8 5 7 1 0 11 18 0 0 28 7 6 6 6 6 7	1,404.60 80.19 0.00 322,860.10 63,539.70 189,746.32 0.00 37,988.24 40,727.00 0.00 400.00 400.00 8,251.32 18,529.95 3,839.00 0.00 162,185.92 0.00 0.00 48,058.72 10,045.00 41,001.56 4,429.70 0.00	2% 0% 0% 88% 63% 11% 0% 41% 45% 0% 1% 68% 0% 45% 0% 45% 0% 46% 11% 0%	2 2 0 1 7 71 0 2 16 0 0 0 1 1 35 2 0 0 0 0 0 0 0 0 0 0 0 0 0 0 0 0 0 0	46,346.19 14,448.26 2,326.77 6,591.36 34,115.52 34,705.60 0.00 40,696.26 0.00 32,400.49 12,880.94 660.08 34,109.86 14,375.77 0.00 0.00 13,109.66 0.00 0.00 5,338.64 15,113.20 2,111.08 25,778.65 0.00	2% 34% 2% 0% 044% 0% 0% 42% 47% 5% 59% 31% 0% 0% 26% 0% 0% 40% 40% 40% 40% 64% 0%	1 0 1 1 1 2 3 0 0 0 0 0 0 0 0 0 0 1 1 0 0 0 0 0 0 0	82,368.42 39,938.93 6,223.87 366,026.30 101,556.79 1,758,767.44 0.00 91,836.21 90,827.00 136,929.75 0.00 76,322.08 27,436.65 12,175.49 58,132.43 45,797.52 0.00 362,748.59 50,423.15 0.00 0.00 104,125.36 37,727.79 47,884.19 40,408.92 2,101.29	100% 100% 100% 100% 0% 100% 100% 100% 1	11 5 4 8 14 276 0 6 18 0 0 3 9 6 43 5 0 0 3 2 19 0 0 0 3 3 12 16 16 16 16 17 18 18 19 19 19 19 19 19 19 19 19 19 19 19 19
057 ATTORNEY REIMBURSABLE EXPENSES 058 MISCELLANEOUS EQUIPMENT PURCHASES	0.00 97,805.76	0% 52%	0 7	0.00 46,755.20	0% 25%	0 7	0.00 44,956.39	0% 24%	0 2	0.00 189,517.35	0% 100%	0 16
TOTAL CURRENT EXPENSE	\$2,349,368.28	63%	336	\$999,842.52	27%	189	\$380,064.72	10%	20	\$3,729,275.52	100%	545
REPAIRS & ALTERATIONS												
061 OFFICE & COMMUNICATIONS EQUIP. REPAIRS 062 RESEARCH, EDUCATION & MED. EQUIP. REPAIRS 063 BUILDING & HOUSEHOLD EQUIP. REPAIRS 064 ROUTINE MAINTENANCE OF BUILDINGS 065 VEHICLE REPAIRS 066 ROUTINE MAINTENANCE OF GROUNDS 067 FARM & CONSTRUCTION EQUIP. REPAIRS 068 OTHER REPAIRS & ALTERATIONS	2,964.26 0.00 82,438.09 10,173.03 787.48 7,770.18 534.20 1,136.74	30% 0% 82% 48% 36% 100% 100% 89%	4 0 4 5 2 2 1 3	0.00 580.74 16,278.00 9,965.00 0.00 0.00 0.00	0% 26% 16% 47% 0% 0% 0%	0 1 2 1 0 0 0	6,947.63 1,668.23 1,288.64 902.17 1,403.49 0.00 0.00 138.02	70% 74% 1% 4% 64% 0% 0% 11%	1 1 0 0 0 0 0	9,911.89 2,248.97 100,004.73 21,040.20 2,190.97 7,770.18 534.20 1,274.76	100% 100% 100% 100% 100%	5 2 6 6 2 2 1 3
TOTAL REPAIRS & ALTERATIONS	\$105,803.98	73%	21	\$26,823.74	19%	4	\$12,348.18	9%	2	\$144,975.90	100%	27

## WEST VIRGINIA SCHOOL OF OSTEOPATHIC MEDICINE HIGHER EDUCATION REPORT CARD OF WEST VIRGINIA BUSINESSES EQUIPMENT, COMMODITIES AND SERVICES FOR FISCAL YEAR 2002 JULY 01, 2001 THROUGH JUNE 30, 2002

EQUIPMENT, COMMODITY OR SERVICE  ASSETS	WEST VIRGIN AMOUNT		OOR NUMBER	OUT OF STA AMOUNT		OOR NUMBER _	OUT OF STA WITH WES BRANCH AMOUNT	T VIRGII I OFFICE	NIA	TOTALS FOR A AMOUNT		DORS NUMBER
070 OFFICE & COMMUNICATIONS EQUIPMENT 071 MEDICAL EQUPMENT 072 RESEARCH & EDUCATIONAL EQUIPMENT 073 HOUSEHOLD EQUIP. & FURNISHINGS 074 BUILDING EQUIPMENT 075 VEHICLES 076 LIVESTOCK, FARM & CONSTRUCTION EQUIPMENT 077 BOOKS & PERIODICALS 078 OTHER CAPITAL EQUIPMENT 120 CONTRACTOR PAYMENTS FOR CAPITAL ASSET PROJE 121 PURCHASE OF MATERIALS AND SUPPLIES 122 CONSULTANT PAYMENTS FOR CAPITAL ASSET PROJE 143 BUILDING IMPROVEMENTS 144 RECLAMATION OF STATE OWNED PROPERTY 148 LAND IMPROVEMENTS 149 LAND PURCHASES 150 BUILDING PURCHASE OR CONSTRUCTION 170 COMPUTER EQUIPMENT 171 COMPUTER SOFTWARE	0.00 0.00 18,536.00 6,781.81 5,286.00 17,250.00 1,800.00 17,317.45 3,505.00 0.00 108,579.16 687,792.08 0.00 272,519.34 0.00 221,053.50 6,594.00	0% 0% 51% 82% 100% 100% 100% 4% 0% 0% 100% 100% 100%	0 0 1 0 0 0 0 2 1 1 0 0 0 0 3 0 0 0 0 0 0 0 0 0 0 0 0 0	69,514.05 0.00 17,995.00 0.00 0.00 0.00 0.00 167,269.52 77,355.01 0.00 0.00 0.00 0.00 0.00 0.00 146,068.08 19,554.99	81% 0% 49% 0% 0% 0% 0% 0% 0% 0% 0% 0% 0% 0% 0% 0%	2 0 2 0 0 0 0 3 2 0 0 0 0 0 0 0 0 0 0 0	16,639.00 0.00 0.00 1,531.00 0.00 0.00 7,705.55 1,625.00 0.00 0.00 0.00 0.00 0.00 0.00 0.00	0% 0%	2 0 0 1 0 0 0 0 0 0 0 0 0 0 0 0 0 0 0 0	86,153.05 0.00 36,531.00 8,312.81 5,286.00 17,250.00 1,800.00 192,292.52 82,485.01 0.00 0.00 108,579.16 687,792.08 0.00 272,519.34 0.00 221,053.50 159,055.68 22,890.95	0% 100% 100% 100% 100% 100% 100% 0% 100% 100% 0%	4 0 3 1 0 0 0 5 3 0 0 0 0 5 5 0 0 0 0 7 4
TOTAL ASSETS	\$1,368,779.05	72%	16	\$497,756.65	26%	16	\$35,465.40	2%	3	\$1,902,001.10	100%	35
OTHER DISBURSEMENTS  088 BOND SALE COSTS 089 BANK COSTS 094 MISCELLANEOUS LAND EXPENSES 153 DEBT SERVICE (LEASES - PRINCIPAL)	0.00 13,308.93 0.00 0.00	0% 100% 0% 0%	0 0 0	0.00 0.00 0.00 0.00	0% 0% 0% 0%	0 0 0	0.00 0.00 0.00 0.00	0% 0% 0% 0%	0 0 0	0.00 13,308.93 0.00 0.00	0% 100% 0% 0%	0 0 0
153 DEBT SERVICE (LEASES - PRINCIPAL) 154 DEBT SERVICE (LEASES - INTEREST)  TOTAL OTHER DISBURSEMENTS	0.00 0.00 \$13,308.93	100%	0	0.00 0.00 \$0.00	0% 0% 0%	0	\$0.00	0% 0%	0 0	0.00 0.00 \$13,308.93	100%	0
FISCAL YEAR TOTAL	\$3,837,260.24	66%	373	\$1,524,422.91	26%	209	\$427,878.30	7%	25	\$5,789,561.45	100%	607

# WEST VIRGINIA UNIVERSITY HIGHER EDUCATION REPORT CARD OF WEST VIRGINIA BUSINESSES EQUIPMENT, COMMODITIES AND SERVICES FOR FISCAL YEAR 2002 JULY 01, 2001 THROUGH JUNE 30, 2002

EQUIPMENT, COMMODITY OR SERVICE	WEST VIRGINIA VENDOR AMOUNT PCT NUMBER			OUT OF STAT		OR NUMBER	OUT OF STA WITH WES' BRANCH AMOUNT	T VIRGII I OFFICE	NIA	TOTALS FOR A AMOUNT		OORS NUMBER
CURRENT EXPENSE												
020 OFFICE EXPENSE 021 PRINTING & BINDING 022 RENTAL EXPENSE 023 UTILITIES 024 TELECOMMUNICATIONS 025 CONTRACTUAL & PROFESSIONAL 029 VEHICLE RENTAL 030 RENTALS (MACHINES & MISC.) 031 ASSOC. DUES & PROFESSIONAL MEMBERSHIPS 032 FIRE, AUTO, BOND & OTHER INSURANCE 033 FOOD PRODUCTS 034 CLOTHING, HOUSEHOLD & RECREATION SUPPLIES 035 ADVERTISING & PROMOTION 036 VEHICLE OPERATING EXPENSE 037 RESEARCH, EDUCATIONAL & MEDICAL SUPPLIES 038 ROUTINE MAINTENANCE CONTRACTS 039 MANUFACTURING SUPPLIES 040 MERCHANDISE FOR RESALE 042 HOSPITALITY 043 EDUCATIONAL TRAINING (STIPENDS) 045 FARM EXPENSE 046 SUBSISTENCE 051 MISCELLANEOUS 052 TRAINING & DEVELOPMENT 053 POSTAL & FREIGHT 054 COMPUTER SUPPLIES	162,647.34 1,057,864.24 111,541.32 15,659,241.38 2,618,219.68 3,654,605.20 0.00 95,182.78 1,781.00 1,125.00 0.00 292,505.14 166,888.30 110,149.38 207,349.57 192,854.49 0.00 99,015.24 0.00 40,214.95 0.00 223,080.52 64,015.95 53,304.86	3% 37% 85% 93% 58% 23% 0% 11% 2% 0% 15% 20% 7% 9% 0% 33% 0% 0% 66% 0% 42% 67%	71 41 8 27 20 987 0 12 13 3 0 20 92 9 95 17 0 0 10 0 0 15 0 0 0 15 0 0 0 0 0 0 0 0	330,004.71 402,408.16 7,125.00 57,055.59 603,551.98 11,129,941.96 0.00 137,161.60 98,354.45 243,628.26 0.00 291,352.58 446,699.70 152,423.73 612,650.17 1,108,477.66 0.00 600,875.99 0.00 24,040.91 0.00 151,187.80 0.00 119,519.12 509,278.60 260.557.03	7% 14% 5% 0% 13% 70% 15% 93% 100% 0% 13% 40% 28% 20% 54% 0% 0% 7% 0% 21% 0% 23% 47% 42%	120 37 1 4 36 478 0 24 106 5 0 36 58 13 250 51 0 0 0 11 0 60 0 34 36 36 37 36 37 37 37 37 37 37 37 37 37 37	4,552,727.87 1,421,367.75 12,573.00 1,121,577.99 1,254,078.73 1,139,511.27 0,000 669,975.87 5,064.47 35.00 10,050.41 1,592,914.83 503,701.69 282,185.52 2,200,429.84 767,176.45 0,00 3,093,635.14 0.00 212,892.68 0,000 513,590.19 0,000 183,671.91 502,498.24 2.855.00	7% 0% 74% 5% 0% 100%	8 3 1 13 6 35 0 7 1 1 1 1 3 2 10 9 0 4 0 0 6 1 1 1	5,045,379.92 2,881,640.15 131,239.32 16,837,874.96 4,475,850.39 15,924,058.43 0.00 902,320.25 105,199.92 244,788.26 10,050.41 2,176,772.55 1,117,289.69 544,758.63 3,020,429.58 2,068,508.60 0.00 3,793,526.37 0.00 0,00 321,646.68 0.00 704,992.94 0.00 526,271.55 1,075,792.79 316,716.89	100% 100% 100% 100% 100% 100% 100% 100%	199 81 10 44 62 1,500 0 43 120 9 1 57 153 24 355 77 0 67 0 0 28 0 110 0 68 80 9
057 ATTORNEY REIMBURSABLE EXPENSES 058 MISCELLANEOUS EQUIPMENT PURCHASES	10,551.58	68% 0%	2 0	4,988.40 0.00	32% 0%	1 0	0.00	0% 0%	0	15,539.98	100%	3 0
TOTAL CURRENT EXPENSE	0.00 \$24.906.851.01	40%	1.531	\$17.291.283.40	28%	1.440	0.00 \$20.042.513.85	32%	129	0.00 \$62.240.648.26	100%	3.100
REPAIRS & ALTERATIONS	ψ24,000,001.01	4070	1,001	ψ11,201,200. <del>1</del> 0	2070	1,440	ΨΕΟ,ΟΠΕ,Ο10.00	<i>32</i> /0	120	ψ02,2±0,0±0.20	10070	0,100
061 OFFICE & COMMUNICATIONS EQUIP. REPAIRS 062 RESEARCH, EDUCATION & MED. EQUIP. REPAIRS 063 BUILDING & HOUSEHOLD EQUIP. REPAIRS 064 ROUTINE MAINTENANCE OF BUILDINGS 065 VEHICLE REPAIRS 066 ROUTINE MAINTENANCE OF GROUNDS 067 FARM & CONSTRUCTION EQUIP. REPAIRS 068 OTHER REPAIRS & ALTERATIONS  TOTAL REPAIRS & ALTERATIONS	1,467.90 42,635.98 412,845.19 541,830.68 48,524.37 87,243.90 4,499.70 75,779.92	1% 28% 25% 38% 13% 33% 9% 13%	6 3 27 52 10 18 2 13	61,025.12 72,680.58 246,831.35 101,297.89 85,958.54 17,788.66 2,281.70 355,331.23 \$943,195.07	51% 48% 15% 7% 24% 7% 5% 63%	15 26 25 23 16 4 2 23	56,086.77 34,806.13 996,197.17 794,516.50 226,230.93 158,559.27 42,084.72 137,162.52	60% 55% 63% 60% 86% 24%	3 1 9 8 3 2 1 4	118,579.79 150,122.69 1,655,873.71 1,437,645.07 360,713.84 263,591.83 48,866.12 568,273.67 \$4,603,666.72	100% 100% 100% 100% 100% 100%	24 30 61 83 29 24 5 40

# WEST VIRGINIA UNIVERSITY HIGHER EDUCATION REPORT CARD OF WEST VIRGINIA BUSINESSES EQUIPMENT, COMMODITIES AND SERVICES FOR FISCAL YEAR 2002 JULY 01, 2001 THROUGH JUNE 30, 2002

EQUIPMENT, COMMODITY OR SERVICE	WEST VIRGIN AMOUNT		OOR NUMBER	OUT OF STA AMOUNT		OOR NUMBER	OUT OF STA WITH WES BRANCH AMOUNT	T VIRGI I OFFICI	NIA	TOTALS FOR A		DORS NUMBER
ASSETS												
070 OFFICE & COMMUNICATIONS EQUIPMENT 071 MEDICAL EQUPMENT 072 RESEARCH & EDUCATIONAL EQUIPMENT 073 HOUSEHOLD EQUIP. & FURNISHINGS 074 BUILDING EQUIPMENT 075 VEHICLES 076 LIVESTOCK, FARM & CONSTRUCTION EQUIPMENT 077 BOOKS & PERIODICALS 078 OTHER CAPITAL EQUIPMENT 120 CONTRACTOR PAYMENTS FOR CAPITAL ASSET PROJE 121 PURCHASE OF MATERIALS AND SUPPLIES 122 CONSULTANT PAYMENTS FOR CAPITAL ASSET PROJE 143 BUILDING IMPROVEMENTS 144 RECLAMATION OF STATE OWNED PROPERTY 148 LAND IMPROVEMENTS 149 LAND PURCHASES 150 BUILDING PURCHASE OR CONSTRUCTION 170 COMPUTER EQUIPMENT	442,721.71 0.00 285,394.14 969,260.47 1,104,626.51 581,864.59 214,906.76 3,787.70 47,658.53 0.00 0.00 0.00 0.00 0.00 0.00 0.00 0	36% 0% 6% 88% 85% 95% 0% 0% 0% 0% 0% 0%	14 0 11 13 11 11 13 40 15 0 0 0 0 0	562,331.51 161,530.48 4,584,435.18 112,482.62 108,912.20 9,755.04 67,423.68 3,515,405.71 502,994.60 0.00 0.00 0.00 0.00 0.00 0.00 0.00	45% 99% 93% 10% 8% 20% 84% 81% 0% 0% 0% 0% 0% 0%	34 7 184 7 6 2 5 150 39 0 0 0 0 0 0	234,201.38 1,870.50 78,400.32 25,831.51 87,947.67 21,636.75 48,525.54 664,525.77 73,020.04 0.00 0.00 0.00 0.00 0.00 0.00 0.0	1% 2% 2% 7% 4% 15% 16% 12% 0% 0% 0% 0% 0% 0%	5 1 4 2 5 2 2 4 3 0 0 0 0 0 0	1,239,254.60 163,400.98 4,948,229.64 1,107,574.60 1,301,486.38 330,855.98 4,183,719.18 623,673.17 0.00 0.00 0.00 0.00 0.00 0.00 0.00 0	100% 100% 100% 100% 100% 100% 100% 0% 0% 0% 0% 0% 0% 0%	53 8 199 22 22 15 20 194 57 0 0 0 0 0
171 COMPUTER SOFTWARE  TOTAL ASSETS	4,680.00 \$3,946,666.99	0% 17%	1 136	1,282,887.09 \$17,560,776.42	95% 76%	61 552	68,760.50 \$1,537,502.27	5% 7%	4 33	1,356,327.59 \$23,044,945.68		66 721
OTHER DISBURSEMENTS  088 BOND SALE COSTS 089 BANK COSTS 094 MISCELLANEOUS LAND EXPENSES 153 DEBT SERVICE (LEASES - PRINCIPAL) 154 DEBT SERVICE (LEASES - INTEREST)  TOTAL OTHER DISBURSEMENTS	0.00 0.00 0.00 0.00 0.00 0.00	0% 0% 0% 0% 0%	0 0 0 0 0	0.00 4,375.00 0.00 0.00 0.00 \$4,375.00	0% 28% 0% 0% 0%	0 3 0 0 0	0.00 11,095.00 0.00 0.00 0.00 \$11,095.00	0% 0% 0%	0 2 0 0 0	0.00 15,470.00 0.00 0.00 0.00 \$15,470.00	100% 0% 0% 0%	0 5 0 0 0
FISCAL YEAR TOTAL	\$30,068,345.64	33%	1,798	\$35,799,629.89	40%	2,129	\$24,036,755.13	27%	195	\$89,904,730.66	100%	4,122

### POTOMAC STATE COLLEGE OF WEST VIRGINIA UNIVERSITY HIGHER EDUCATION REPORT CARD OF WEST VIRGINIA BUSINESSES EQUIPMENT, COMMODITIES AND SERVICES FOR FISCAL YEAR 2002 JULY 01, 2001 THROUGH JUNE 30, 2002

EQUIPMENT, COMMODITY OR SERVICE	WEST VIRGINIA VENDOR AMOUNT PCT NUMBER			OUT OF STATAMOUNT	TE VEND		OUT OF STA WITH WES' BRANCH AMOUNT	T VIRGIN OFFICE	NIA	TOTALS FOR A AMOUNT		ORS NUMBER
CURRENT EXPENSE												
020 OFFICE EXPENSE 021 PRINTING & BINDING	281.44 14.336.83	0% 31%	4 4	241.37 4.696.62	0% 10%	3	69,875.72 26.961.92		1	70,398.53 45,995.37	100% 100%	8 8
022 RENTAL EXPENSE	0.00	0%	0	0.00	0%	0	0.00	0%	Ó	0.00	0%	0
023 UTILITIES	385,554.94	89%	11	0.00	0%	0	49.912.60		4	435.467.54	100%	15
024 TELECOMMUNICATIONS	85,924.11	45%	2	47,518.73	25%	2	57,971.21	30%	2	191,414.05	100%	6
025 CONTRACTUAL & PROFESSIONAL	52,814.87	39%	57	55,486.15	41%	83	27,932.50	21%	5	136,233.52	100%	145
029 VEHICLE RENTAL	0.00	0%	0	0.00	0%	0	0.00	0%	0	0.00	0%	0
030 RENTALS (MACHINES & MISC.)	120.00	0%	2	25,260.51	81%	4	5,852.60	19%	1	31,233.11	100%	7
031 ASSOC. DUES & PROFESSIONAL MEMBERSHIPS	0.00	0%	0	4,757.44	84%	3	901.80	16%	1	5,659.24	100%	4
032 FIRE, AUTO, BOND & OTHER INSURANCE	0.00	0%	0	2,134.35	100%	2	0.00	0%	0	2,134.35	100%	2
033 FOOD PRODUCTS	0.00	0%	0	0.00	0%	0	0.00	0%	0	0.00	0%	0
034 CLOTHING, HOUSEHOLD & RECREATION SUPPLIES	9,681.07	9%	9	5,667.95	5%	8	96,916.02	86%	2	112,265.04	100%	19
035 ADVERTISING & PROMOTION	8,898.89	9%	10	19,725.96	20%	12	67,795.57	70%	1	96,420.42	100%	23
036 VEHICLE OPERATING EXPENSE	187.90	1%	1	19,639.58	80%	7	4,829.73		1 1	24,657.21	100%	9
037 RESEARCH, EDUCATIONAL & MEDICAL SUPPLIES 038 ROUTINE MAINTENANCE CONTRACTS	1,432.32 3.552.00	1% 14%	3 1	15,078.93 4.871.30	13% 19%	12 4	95,373.92 17.327.57	85% 67%	1	111,885.17 25.750.87	100% 100%	16 6
039 MANUFACTURING SUPPLIES	3,552.00 0.00	0%	0	4,671.30	0%	0	0.00	0%	0	-,	0%	0
040 MERCHANDISE FOR RESALE	1.313.09	0%	1	0.00	0%	0	277,124.84		1	0.00 278,437.93	100%	2
042 HOSPITALITY	0.00	0%	0	0.00	0%	0	0.00	0%	0	0.00	0%	0
043 EDUCATIONAL TRAINING (STIPENDS)	0.00	0%	0	0.00	0%	0	0.00	0%	0	0.00	0%	0
045 FARM EXPENSE	4.033.09	5%	7	47.000.09	62%	9	24.727.43	33%	2	75,760.61		18
046 SUBSISTENCE	0.00	0%	0	0.00	0%	0	0.00	0%	0	0.00	0%	0
051 MISCELLANEOUS	969.45	3%	11	2.020.02	7%	4	26,748.19	90%	2	29,737.66	100%	17
052 TRAINING & DEVELOPMENT	0.00	0%	0	0.00	0%	0	0.00	0%	0	0.00	0%	0
053 POSTAL & FREIGHT	3,097.88	6%	3	49,997.00	90%	2	2,621.18	5%	1	55,716.06	100%	6
054 COMPUTER SUPPLIES	80.00	1%	1	0.00	0%	0	10,795.68	99%	2	10,875.68	100%	3
056 ATTORNEY LEGAL SERVICE PAYMENTS	0.00	0%	0	0.00	0%	0	0.00	0%	0	0.00	0%	0
057 ATTORNEY REIMBURSABLE EXPENSES	0.00	0%	0	0.00	0%	0	0.00	0%	0	0.00	0%	0
058 MISCELLANEOUS EQUIPMENT PURCHASES	0.00	0%	0	0.00	0%	0	0.00	0%	0	0.00	0%	0
TOTAL CURRENT EXPENSE	\$572,277.88	33%	127	\$304,096.00	17%	158	\$863,668.48	50%	29	\$1,740,042.36	100%	314
REPAIRS & ALTERATIONS												
061 OFFICE & COMMUNICATIONS EQUIP. REPAIRS	14,591.07	53%	3	6,912.50	25%	1	6,249.45	23%	2	27,753.02	100%	6
062 RESEARCH, EDUCATION & MED. EQUIP. REPAIRS	0.00	0%	0	1,840.00	66%	2	946.67	34%	1	2,786.67	100%	3
063 BUILDING & HOUSEHOLD EQUIP. REPAIRS	4,232.93	12%	2	2,198.53	6%	2	30,333.76	83%	2	36,765.22	100%	6
064 ROUTINE MAINTENANCE OF BUILDINGS	225,862.50	84%	5	13,427.18	5%	5	30,457.76		2	269,747.44		12
065 VEHICLE REPAIRS	15,430.69	57%	4	0.00	0%	0	11,714.67	43%	1	27,145.36	100%	5
066 ROUTINE MAINTENANCE OF GROUNDS	9,775.70	36%	6	6,035.39	22%	2	11,717.82	43%	2	27,528.91	100%	10
067 FARM & CONSTRUCTION EQUIP. REPAIRS	2,554.90	10%	6	6,644.80	26%	2	16,575.58	64%	2	25,775.28	100%	10
068 OTHER REPAIRS & ALTERATIONS	0.00	0%	0	0.00	0%	0	747.68		1	747.68	100%	1
TOTAL REPAIRS & ALTERATIONS	\$272,447.79	65%	26	\$37,058.40	9%	14	\$108,743.39	26%	13	\$418,249.58	100%	53

## POTOMAC STATE COLLEGE OF WEST VIRGINIA UNIVERSITY HIGHER EDUCATION REPORT CARD OF WEST VIRGINIA BUSINESSES EQUIPMENT, COMMODITIES AND SERVICES FOR FISCAL YEAR 2002 JULY 01, 2001 THROUGH JUNE 30, 2002

EQUIPMENT, COMMODITY OR SERVICE  ASSETS	WEST VIRGIN AMOUNT		OOR NUMBER _	OUT OF STA AMOUNT		OOR NUMBER _	OUT OF STA WITH WES BRANCH AMOUNT	T VIRGII I OFFICE	NIA	TOTALS FOR A AMOUNT		DORS NUMBER
070 OFFICE & COMMUNICATIONS EQUIPMENT 071 MEDICAL EQUIPMENT 072 RESEARCH & EDUCATIONAL EQUIPMENT 073 HOUSEHOLD EQUIP. & FURNISHINGS 074 BUILDING EQUIPMENT 075 VEHICLES 076 LIVESTOCK, FARM & CONSTRUCTION EQUIPMENT 077 BOOKS & PERIODICALS 078 OTHER CAPITAL EQUIPMENT 120 CONTRACTOR PAYMENTS FOR CAPITAL ASSET PROJE 121 PURCHASE OF MATERIALS AND SUPPLIES 122 CONSULTANT PAYMENTS FOR CAPITAL ASSET PROJE 143 BUILDING IMPROVEMENTS 144 RECLAMATION OF STATE OWNED PROPERTY 148 LAND IMPROVEMENTS 149 LAND PURCHASES 150 BUILDING PURCHASE OR CONSTRUCTION 170 COMPUTER EQUIPMENT 171 COMPUTER SOFTWARE	0.00 0.00 0.00 13,842.90 0.00 0.00 2,499.99 0.00 0.00 0.00 0.00 0.00 0.00 0.0	0% 0% 0% 56% 0% 0% 0% 0% 0% 0% 0% 0%	0 0 0 3 0 0 1 0 0 0 0 0 0 0 0 0 0 0 0 0	1,084.95 0.00 63,507.00 8,010.26 0.00 0.00 2,500.00 47,696.38 4,682.00 0.00 0.00 0.00 0.00 0.00 0.00 0.00 13,398.70 1.850.00	31% 0% 95% 32% 0% 0% 38% 57% 100% 0% 0% 0% 0% 0% 0%	1 0 5 2 0 0 1 9 1 0 0 0 0 0 0 0 0 0 0 0 0 0 0 0	2,440.00 0.00 3,121.77 3,080.40 0.00 1,509.00 35,377.27 0.00 0.00 0.00 0.00 0.00 0.00 0.00 0.00 0.00 1,190.00 799.94	69% 0% 5% 12% 0% 0% 23% 43% 0% 0% 0% 0% 0% 0% 0% 0% 0% 0	1 0 2 2 0 0 0 1 5 0 0 0 0 0 0 0 0 0 0 0 0 0 0 0	3,524.95 0.00 66,628.77 24,933.56 0.00 0.00 6,508.99 83,073.65 4,682.00 0.00 0.00 0.00 0.00 0.00 0.00 0.00	100% 0% 0% 100% 100%	2 0 7 7 0 0 0 3 14 1 0 0 0 0 0 0 0
TOTAL ASSETS	\$16,342.89	8%	4	\$142,729.29	69%	21	\$47,518.38	23%	13	\$206,590.56	100%	38
OTHER DISBURSEMENTS	0.00	00/	0	0.00	00/	0	0.00	00/	0	0.00	00/	٥
088 BOND SALE COSTS 089 BANK COSTS 094 MISCELLANEOUS LAND EXPENSES 153 DEBT SERVICE (LEASES - PRINCIPAL) 154 DEBT SERVICE (LEASES - INTEREST)	0.00 0.00 0.00 0.00 0.00	0% 0% 0% 0% 0%	0 0 0 0	0.00 0.00 0.00 0.00 0.00	0% 0% 0% 0% 0%	0 0 0 0	0.00 0.00 0.00 0.00 0.00	0% 0% 0% 0% 0%	0 0 0 0	0.00 0.00 0.00 0.00 0.00	0% 0% 0% 0% 0%	0 0 0 0
TOTAL OTHER DISBURSEMENTS	\$0.00	0%	0	\$0.00	0%	0	\$0.00	0%	0	\$0.00	0%	0
FISCAL YEAR TOTAL	\$861,068.56	36%	157	\$483,883.69	20%	193	\$1,019,930.25	43%	55	\$2,364,882.50	100%	405

## WEST VIRGINIA UNIVERSITY INSTITUTE OF TECHNOLOGY HIGHER EDUCATION REPORT CARD OF WEST VIRGINIA BUSINESSES EQUIPMENT, COMMODITIES AND SERVICES FOR FISCAL YEAR 2002 JULY 01, 2001 THROUGH JUNE 30, 2002

EQUIPMENT, COMMODITY OR SERVICE	WEST VIRGIN AMOUNT	RGINIA VENDOR OUT OF STATE VENDO PCT_NUMBERAMOUNTPCT_NU					OUT OF STA WITH WES' BRANCH AMOUNT	F VIRGIN OFFICE	IIA	TOTALS FOR A AMOUNT		ORS IUMBER
CURRENT EXPENSE												
020 OFFICE EXPENSE 021 PRINTING & BINDING 022 RENTAL EXPENSE 023 UTILITIES 024 TELECOMMUNICATIONS 025 CONTRACTUAL & PROFESSIONAL 029 VEHICLE RENTAL 030 RENTALS (MACHINES & MISC.) 031 ASSOC. DUES & PROFESSIONAL MEMBERSHIPS 032 FIRE, AUTO, BOND & OTHER INSURANCE 033 FOOD PRODUCTS 034 CLOTHING, HOUSEHOLD & RECREATION SUPPLIES 035 ADVERTISING & PROMOTION 036 VEHICLE OPERATING EXPENSE 037 RESEARCH, EDUCATIONAL & MEDICAL SUPPLIES 038 ROUTINE MAINTENANCE CONTRACTS 039 MANUFACTURING SUPPLIES 040 MERCHANDISE FOR RESALE 042 HOSPITALITY 043 EDUCATIONAL TRAINING (STIPENDS) 045 FARM EXPENSE 046 SUBSISTENCE 051 MISCELLANEOUS 052 TRAINING & DEVELOPMENT 053 POSTAL & FREIGHT 054 COMPUTER SUPPLIES	91,692.95 49,559.37 58,436.00 240,245.85 32,816.77 495,277.79 3,670.90 48,378.02 19,792.50 0.00 95,938.74 83,730.14 43,185.33 187,204.15 259,949.23 0.00 18,238.27 22,241.07 0.00 0.00 42,503.83 107,733.36 19,895.91 70,253.29 0.00	92% 85% 100% 27% 12% 36% 100% 97% 51% 0% 80% 87% 95% 77% 93% 0% 0% 0% 0% 0% 04% 30% 74% 94% 30%	12 5 8 7 4 82 2 3 11 0 0 6 17 3 12 3 0 2 11 0 0 0 10 11 11 0 0	8,254.06 9,010.48 0.00 181,162.90 237,275.22 110,335.36 0.00 1,265.50 19,219.00 13,903.11 0.00 23,878.56 12,267.50 2,293.12 53,200.46 18,817.50 0.00 322.98 0.00 0.00 0.00 0.00 4,917.06 6,463.74 45,561.57 24,814.96 0.00	8% 15% 0% 20% 88% 8% 0% 3% 49% 100% 0% 20% 7% 0% 22% 7% 0% 0% 0% 0% 0% 0% 0%	8 2 0 2 8 34 0 2 26 1 0 5 5 1 19 2 0 0 0 0 0 0 0 0 0 0 0 0 0 0 0 0 0 0	0.00 0.00 0.00 471,398.08 0.00 767,397.84 0.00 0.00 0.00 0.00 32.64 0.00 0.00 1,926.55 0.00 0.00 2,885.25 0.00 0.00 10,085.50	0% 0% 0% 53% 0% 56% 0% 0% 0% 0% 0% 11% 0% 0% 11% 0% 0% 0%	0 0 0 2 0 2 0 0 0 0 0 0 0 1 0 0 0 0 1 0 0 0 0	99,947.01 58,569.85 58,436.00 892,806.83 270,091.99 1,373,010.99 49,643.52 39,011.50 13,903.11 0.00 119,849.94 95,997.64 45,478.45 242,331.16 278,766.73 0.00 18,561.25 25,126.32 0.00 0.00 57,506.39 114,197.10 65,457.48 95,068.25 0.00	100% 100% 0%	20 7 8 11 12 118 2 5 37 1 0 12 22 4 33 6 0 4 12 0 0 15 118 8 15 16 17 18 18 18 19 19 19 19 19 19 19 19 19 19
057 ATTORNEY REIMBURSABLE EXPENSES 058 MISCELLANEOUS EQUIPMENT PURCHASES	0.00 0.00 160,351.76	0% 61%	0 15	0.00 0.00 88,897.85	0% 34%	0 17	0.00 0.00 13,500.87	0% 5%	0 2	0.00 0.00 262,750.48	0% 100%	0 34
TOTAL CURRENT EXPENSE	\$2,151,095.23	50%	332	\$861,860.93	20%	159	\$1,267,226.73	30%	13	\$4,280,182.89	100%	504
REPAIRS & ALTERATIONS												
061 OFFICE & COMMUNICATIONS EQUIP. REPAIRS 062 RESEARCH, EDUCATION & MED. EQUIP. REPAIRS 063 BUILDING & HOUSEHOLD EQUIP. REPAIRS 064 ROUTINE MAINTENANCE OF BUILDINGS 065 VEHICLE REPAIRS 066 ROUTINE MAINTENANCE OF GROUNDS 067 FARM & CONSTRUCTION EQUIP. REPAIRS 068 OTHER REPAIRS & ALTERATIONS	4,017.72 6,156.61 3,068.36 353,262.92 30,743.82 7,147.25 168.94 14,297.01	100% 44% 100% 99% 100% 98% 100% 100%	2 1 0 14 2 1 0 4	0.00 7,968.15 0.00 4,130.00 0.00 155.50 0.00	0% 56% 0% 1% 0% 2% 0%	0 2 0 1 0 1 0	0.00 0.00 0.00 0.00 0.00 0.00 0.00 0.0	0% 0% 0% 0% 0% 0% 0%	0 0 0 0 0 0	4,017.72 14,124.76 3,068.36 357,392.92 30,743.82 7,302.75 168.94 14,297.01	100% 100% 100% 100% 100% 100% 100%	2 3 0 15 2 2 0 4
TOTAL REPAIRS & ALTERATIONS	\$418,862.63	97%	24	\$12,253.65	3%	4	\$0.00	0%	0	\$431,116.28	100%	28

## WEST VIRGINIA UNIVERSITY INSTITUTE OF TECHNOLOGY HIGHER EDUCATION REPORT CARD OF WEST VIRGINIA BUSINESSES EQUIPMENT, COMMODITIES AND SERVICES FOR FISCAL YEAR 2002 JULY 01, 2001 THROUGH JUNE 30, 2002

EQUIPMENT, COMMODITY OR SERVICE  ASSETS	WEST VIRGIN AMOUNT		DOR NUMBER	OUT OF STA AMOUNT		OOR NUMBER	OUT OF STA WITH WES BRANCH AMOUNT	T VIRGIN I OFFICE	NIA	TOTALS FOR A AMOUNT		DORS NUMBER
070 OFFICE & COMMUNICATIONS EQUIPMENT 071 MEDICAL EQUPMENT 072 RESEARCH & EDUCATIONAL EQUIPMENT 073 HOUSEHOLD EQUIP. & FURNISHINGS 074 BUILDING EQUIPMENT 075 VEHICLES 076 LIVESTOCK, FARM & CONSTRUCTION EQUIPMENT 077 BOOKS & PERIODICALS 078 OTHER CAPITAL EQUIPMENT 120 CONTRACTOR PAYMENTS FOR CAPITAL ASSET PROJE 121 PURCHASE OF MATERIALS AND SUPPLIES 122 CONSULTANT PAYMENTS FOR CAPITAL ASSET PROJE 143 BUILDING IMPROVEMENTS 144 RECLAMATION OF STATE OWNED PROPERTY 148 LAND IMPROVEMENTS 149 LAND PURCHASES 150 BUILDING PURCHASE OR CONSTRUCTION 170 COMPUTER EQUIPMENT	15,571.33 0.00 15,784.00 19,015.92 3,499.00 40,401.00 3,500.00 44,597.72 0.00 0.00 0.00 78,131.82 0.00	88% 0% 9% 100% 100% 100% 25% 0% 0% 0% 0% 0% 0% 0% 0%	2 0 3 3 0 7 0 0 0 0 0 0 0 0	0.00 0.00 143,985.99 0.00 0.00 0.00 135,417.11 0.00 0.00 0.00 0.00 0.00 0.00 0.00	0% 0% 78% 0% 0% 0% 0% 75% 0% 0% 0% 0% 0% 0% 0% 100%	1 0 13 0 0 0 0 0 0 0 0 0 0 0 0 0 0 0 0 0	2,169.00 0.00 24,443.28 0.00 0.00 0.00 0.00 0.00 0.00 0.00 0	0%	2 0 1 0 0 0 0 0 0 0 0 0 0 0 0 0 0 0 0 0	17,740.33	100% 0% 100% 100% 100% 100% 100% 0% 0% 0% 0% 0% 0% 0% 0% 0%	0 17 3 0 3 0 13 0 0 0 0 0 0
TOTAL ASSETS	\$280,932.35	38%	20	\$426,457.42	58%	32	\$26,612.28	4%	3	\$734,002.05	100%	55
OTHER DISBURSEMENTS  088 BOND SALE COSTS 089 BANK COSTS 094 MISCELLANEOUS LAND EXPENSES 153 DEBT SERVICE (LEASES - PRINCIPAL) 154 DEBT SERVICE (LEASES - INTEREST)  TOTAL OTHER DISBURSEMENTS	0.00 12,681.65 0.00 0.00 0.00 \$12,681.65	0% 100% 0% 0% 0% 100%	0 1 0 0 0	0.00 0.00 0.00 0.00 0.00 0.00	0% 0% 0% 0% 0%	0 0 0 0 0	0.00 0.00 0.00 0.00 0.00 \$0.00	0% 0% 0% 0% 0%	0 0 0 0 0	0.00 12,681.65 0.00 0.00 0.00 \$12,681.65	0% 100% 0% 0% 0%	1 0 0
FISCAL YEAR TOTAL	\$2,863,571.86	52%	377	\$1,300,572.00	24%	195	\$1,293,839.01	24%	16	\$5,457,982.87	100%	588

# WEST VIRGINIA UNIVERSITY AT PARKERSBURG HIGHER EDUCATION REPORT CARD OF WEST VIRGINIA BUSINESSES EQUIPMENT, COMMODITIES AND SERVICES FOR FISCAL YEAR 2002 JULY 01, 2001 THROUGH JUNE 30, 2002

EQUIPMENT, COMMODITY OR SERVICE	WEST VIRGIN AMOUNT	IA VENDO PCT N		OUT OF STAT	OUT OF STA WITH WEST BRANCH AMOUNT	Γ VIRGIN OFFICE	IIA	TOTALS FOR ALL VENDORS AMOUNT PCT NUMBER				
CURRENT EXPENSE												
020 OFFICE EXPENSE 021 PRINTING & BINDING 022 RENTAL EXPENSE 023 UTILITIES 024 TELECOMMUNICATIONS 025 CONTRACTUAL & PROFESSIONAL 029 VEHICLE RENTAL 030 RENTALS (MACHINES & MISC.) 031 ASSOC. DUES & PROFESSIONAL MEMBERSHIPS 032 FIRE, AUTO, BOND & OTHER INSURANCE 033 FOOD PRODUCTS 034 CLOTHING, HOUSEHOLD & RECREATION SUPPLIES 035 ADVERTISING & PROMOTION 036 VEHICLE OPERATING EXPENSE 037 RESEARCH, EDUCATIONAL & MEDICAL SUPPLIES 038 ROUTINE MAINTENANCE CONTRACTS 039 MANUFACTURING SUPPLIES 040 MERCHANDISE FOR RESALE 042 HOSPITALITY 043 EDUCATIONAL TRAINING (STIPENDS) 045 FARM EXPENSE 046 SUBSISTENCE 051 MISCELLANEOUS 052 TRAINING & DEVELOPMENT 053 POSTAL & FREIGHT 054 COMPUTER SUPPLIES 056 ATTORNEY REIMBURSABILE EXPENSES	331.20 4,839.00 0.00 274,685.42 44,150.93 76,010.05 0.00 2,705.00 300.00 0.00 639.30 21,015.50 0.00 125.00 0.00 0.00 0.00 0.00 0.00 0.00 0.00	0% 27% 0% 56% 68% 40% 4% 5% 0% 1% 39% 0% 0% 0% 0% 0% 0% 0% 0% 0% 0% 0% 0% 0%	1 2 0 2 1 49 0 2 1 0 0 3 8 0 0 0 0 0 0 0 0 0 0 0 0 0 0 0 0	26,260.72 0.00 0.00 182,974.01 7,558.29 76,913.80 0.00 17,154.22 5,210.00 0.00 4,809.76 270.00 765.82 19,614.88 15,885.31 0.00 0.00 0.00 0.00 0.00 0.00 1,822.55 0.00 10,000.00 14,943.62 0.00	27% 0% 0% 38% 12% 41% 0% 27% 92% 0% 7% 15% 58% 0% 0% 0% 0% 0% 0% 0% 58% 34% 0%	5 0 0 1 5 29 0 2 8 0 0 2 1 1 10 4 0 0 0 0 0 0 0 0 0 0 0 0 0 0 0	71,934.93 13,401.72 0.00 30,259.15 13,225.02 35,016.74 0.00 43,872.13 169.00 0.00 60,788.88 32,571.97 6,522.28 112,054.08 11,650.97 0.00 11,444.19 0.00 0.00 0.00 0.00 98,153.66 0.00 1,825.91 29,482.77 0.00	73% 73% 0% 6% 20% 19% 0% 69% 3% 0% 60% 89% 60% 85% 42% 0% 100% 0% 0% 0% 0% 11% 66% 0%	2 1 0 2 3 2 0 2 1 0 0 1 1 1 2 3 0 0 0 0 0 0 0 0 0 0 0 0 0 0 0 0 0 0	98,526.85 18,240.72 0.00 487,918.58 64,934.24 187,940.59 0.00 63,731.35 5,679.00 0.00 66,237.94 53,857.47 7,288.10 131,793.96 27,536.28 0.00 11,444.19 0.00 0.00 0.00 0.00 0.00 120,514.03 0.00 17,261.98 44,426.39 0.00	100% 100% 100% 0% 0% 0% 0% 0% 100% 100%	8 3 0 5 9 80 0 6 10 0 6 10 2 13 7 0 0 0 15 0 0 0 0 0 0 0 0 0 0 0 0 0 0 0
057 ATTORNEY REIMBURSABLE EXPENSES 058 MISCELLANEOUS EQUIPMENT PURCHASES	0.00 0.00	0% 0%	0 0	0.00 0.00	0% 0%	0 0	0.00 0.00	0% 0%	0 0	0.00 0.00	0% 0%	0 0
TOTAL CURRENT EXPENSE	\$450,775.29	32%	80	\$384,182.98	27%	80	\$572,373.40	41%	27	\$1,407,331.67	100%	187
REPAIRS & ALTERATIONS												
061 OFFICE & COMMUNICATIONS EQUIP. REPAIRS 062 RESEARCH, EDUCATION & MED. EQUIP. REPAIRS 063 BUILDING & HOUSEHOLD EQUIP. REPAIRS 064 ROUTINE MAINTENANCE OF BUILDINGS 065 VEHICLE REPAIRS 066 ROUTINE MAINTENANCE OF GROUNDS 067 FARM & CONSTRUCTION EQUIP. REPAIRS 068 OTHER REPAIRS & ALTERATIONS	5,533.11 1,090.00 107,790.63 38,024.46 774.95 79,319.75 0.00 0.00	53% 12% 30% 89% 12% 94% 0%	2 2 11 3 1 5 0	0.00 0.00 168,286.73 0.00 0.00 1,450.00 0.00	0% 0% 46% 0% 0% 2% 0%	0 0 3 0 0 3 1	4,944.07 7,992.63 88,959.99 4,737.59 5,507.65 3,229.96 1,246.11 4,942.29	88% 24% 11% 88% 4% 100%	2 2 2 1 1 1 1	10,477.18 9,082.63 365,037.35 42,762.05 6,282.60 83,999.71 1,246.11 4,942.29	100% 100% 100% 100% 100% 100% 100%	4 4 16 4 2 9 2
TOTAL REPAIRS & ALTERATIONS	\$232,532.90	44%	24	\$169,736.73	32%	7	\$121,560.29	23%	11	\$523,829.92	100%	42

# WEST VIRGINIA UNIVERSITY AT PARKERSBURG HIGHER EDUCATION REPORT CARD OF WEST VIRGINIA BUSINESSES EQUIPMENT, COMMODITIES AND SERVICES FOR FISCAL YEAR 2002 JULY 01, 2001 THROUGH JUNE 30, 2002

EQUIPMENT, COMMODITY OR SERVICE  ASSETS	WEST VIRGINIA VENDOR AMOUNT PCT NUMBER			OUT OF STATE VENDOR AMOUNT PCT NUMBER			OUT OF STATE VENDOR WITH WEST VIRGINIA BRANCH OFFICE AMOUNT PCT NUMBER			TOTALS FOR ALL VENDORS AMOUNT PCT NUMBER			
070 OFFICE & COMMUNICATIONS EQUIPMENT 071 MEDICAL EQUPMENT	2,687.85 0.00	16% 0%	1 0	9,150.50 0.00	55% 0%	1 0	4,657.29 0.00	28% 0%	1 0	16,495.64 0.00	100% 0%	3	
072 RESEARCH & EDUCATIONAL EQUIPMENT 073 HOUSEHOLD EQUIP. & FURNISHINGS 074 BUILDING EQUIPMENT	92,308.23 6,243.60 8,927.00	33% 28% 60%	3 1 2	109,650.11 10,759.21 0.00	39% 49% 0%	7 1 0	80,203.51 4,954.72 5,850.00		2 2 1	282,161.85 21,957.53 14,777.00	100%	12 4 3	
075 VEHICLES 076 LIVESTOCK, FARM & CONSTRUCTION EQUIPMENT 077 BOOKS & PERIODICALS	15,227.00 0.00 0.00	100% 0% 0%	1 0 0	0.00 0.00 13,500.33	0% 0% 35%	0 0 3	0.00 0.00 24.689.67	0% 0%	0 0 1	15,227.00 0.00 38.190.00	100% 0%	1 0 4	
078 OTHER CAPITAL EQUIPMENT 120 CONTRACTOR PAYMENTS FOR CAPITAL ASSET PROJE 121 PURCHASE OF MATERIALS AND SUPPLIES	0.00 0.00 0.00	0% 0% 0%	0 0 0	0.00 0.00 0.00	0% 0% 0%	0 0 0	2,200.00 0.00 0.00		1 0 0	2,200.00 0.00 0.00		1 0 0	
122 CONSULTANT PAYMENTS FOR CAPITAL ASSET PROJE 143 BUILDING IMPROVEMENTS 144 RECLAMATION OF STATE OWNED PROPERTY	0.00 0.00 0.00	0% 0% 0%	0 0 0	0.00 0.00 0.00	0% 0% 0%	0 0 0	0.00 0.00 0.00	0% 0% 0%	0 0 0	0.00 0.00 0.00	0% 0% 0%	0 0 0	
148 LAND IMPROVEMENTS 149 LAND PURCHASES 150 BUILDING PURCHASE OR CONSTRUCTION	0.00 0.00 0.00	0% 0% 0%	0 0 0	0.00 0.00 0.00	0% 0% 0%	0 0 0	0.00 0.00 0.00	0% 0% 0%	0	0.00 0.00 0.00	0% 0% 0%	0 0 0	
170 COMPUTER EQUIPMENT 171 COMPUTER SOFTWARE	3,246.75 3,896.75	1% 18%	1	206,322.36 11,574.40	84% 54%	4	36,293.06 5,883.32	28%	1	245,862.17 21,354.47	100%	6	
TOTAL ASSETS OTHER DISBURSEMENTS	\$132,537.18	20%	10	\$360,956.91	55%	20	\$164,731.57	25%	10	\$658,225.66	100%	40	
088 BOND SALE COSTS	0.00	0%	0	0.00	0%	0	0.00	0%	0	0.00	0%	0	
089 BANK COSTS 094 MISCELLANEOUS LAND EXPENSES 153 DEBT SERVICE (LEASES - PRINCIPAL)	0.00 0.00 0.00	0% 0% 0%	0 0 0	0.00 0.00 0.00	0% 0% 0%	0 0 0	0.00 0.00 0.00	0% 0% 0%	0 0 0	0.00 0.00 0.00	0% 0% 0%	0 0 0	
154 DEBT SERVICE (LEASES - INTEREST)  TOTAL OTHER DISBURSEMENTS	0.00 \$0.00	0% 0%	0	0.00 \$0.00	0% 0%	0	0.00 \$0.00	0% 0%	0	0.00 \$0.00	0% 0%	0	
FISCAL YEAR TOTAL	\$815,845.37	32%	114	\$914,876.62	35%	107	\$858,665.26	33%	48	\$2,589,387.25	100%	269	

## HIGHER EDUCATION POLICY COMMISSION OFFICE HIGHER EDUCATION REPORT CARD OF WEST VIRGINIA BUSINESSES EQUIPMENT, COMMODITIES AND SERVICES FOR FISCAL YEAR 2002 JULY 01, 2001 THROUGH JUNE 30, 2002

EQUIPMENT, COMMODITY OR SERVICE	WEST VIRGIN AMOUNT	IIA VENDO PCT N		OUT OF STA AMOUNT		OR NUMBER	OUT OF STAT WITH WEST BRANCH AMOUNT	VIRGINIA	A	TOTALS FOR ALL VENDORS AMOUNT PCT NUMBER			
CURRENT EXPENSE													
020 OFFICE EXPENSE 021 PRINTING & BINDING 022 RENTAL EXPENSE 023 UTILITIES 024 TELECOMMUNICATIONS 025 CONTRACTUAL & PROFESSIONAL 029 VEHICLE RENTAL 030 RENTALS (MACHINES & MISC.) 031 ASSOC. DUES & PROFESSIONAL MEMBERSHIPS 032 FIRE, AUTO, BOND & OTHER INSURANCE 033 FOOD PRODUCTS 034 CLOTHING, HOUSEHOLD & RECREATION SUPPLIES 035 ADVERTISING & PROMOTION 036 VEHICLE OPERATING EXPENSE 037 RESEARCH, EDUCATIONAL & MEDICAL SUPPLIES 038 ROUTINE MAINTENANCE CONTRACTS 039 MANUFACTURING SUPPLIES 040 MERCHANDISE FOR RESALE	787.98 47,739.65 369,803.57 0.00 26,941.50 349,747.39 113.78 8,179.00 0.00 0.00 0.00 23,072.04 14.93 0.00 1,926.00 0.00 0.00 0.00 28.861.76	1% 66% 100% 40% 25% 89% 57% 1% 0% 0% 54% 54% 100% 0% 54% 55%	10 8 3 0 2 74 1 2 0 0 0 5 1 0	104,658.15 24,221.20 903.00 0.00 39,766.83 1,032,462.90 13.68 6,169.49 40,507.00 0.00 0.00 19,582.40 258.89 0.00 0.00 0.00 0.00 0.00 0.00 0.00	99% 34% 0% 60% 75% 11% 43% 0% 0% 0% 0% 0% 46%	13 1 1 0 9 35 1 2 25 0 0 0 3 1 0 0 5 5 5 5 6 7 7 8 7 8 9 9 9 0 0 0 0 0 0 0 0 0 0 0 0 0 0 0 0	0.00 0.00 0.00 0.00 0.00 0.00 0.00 0.0	0% 0% 0% 0% 0% 0% 0% 0% 0% 0% 0% 0% 0%	0 0 0 0 0 0 0 0 0 0 0 0 0 0 0 0 0 0 0 0	105,446.13 71,960.85 370,706.57 0.00 66,708.33 1,382,210.29 127.46 14,348.49 40,802.00 0.00 0.00 42,654.44 273.82 0.00 1,926.00 0.00	100% 100% 100% 0% 100% 100% 100% 100% 0% 0% 100% 0% 100% 0% 100% 0%	23 9 4 0 11 109 2 4 27 0 0 0 8 2 0 1 1 0 0	
042 HOSPITALITY 043 EDUCATIONAL TRAINING (STIPENDS) 045 FARM EXPENSE 046 SUBSISTENCE 051 MISCELLANEOUS 052 TRAINING & DEVELOPMENT 053 POSTAL & FREIGHT 054 COMPUTER SUPPLIES 056 ATTORNEY LEGAL SERVICE PAYMENTS 057 ATTORNEY REIMBURSABLE EXPENSES 058 MISCELLANEOUS EQUIPMENT PURCHASES	28,861.76 0.00 0.00 921.77 0.00 73,255.90 0.00 9,175.50 837.48 750.00	54% 0% 0% 0% 30% 0% 95% 0% 100% 4%	19 0 0 0 8 0 6 0 2 2 1	24,178.53 0.00 59.98 0.00 2,147.02 11,124.99 4,152.88 20,498.95 0.00 0.00 16,956.21	46% 0% 100% 0% 70% 100% 5% 100% 0% 0% 96%	5 0 1 0 1 2 4 3 0 0 3	0.00 0.00 0.00 0.00 0.00 0.00 0.00 0.0	0% 0% 0% 0% 0% 0% 0% 0%	0 0 0 0 0 0 0	53,040.29 0.00 59.98 0.00 3,068.79 11,124.99 77,408.78 20,498.95 9,175.50 837.48 17,706.21	100% 0% 100% 0% 100% 100% 100% 100% 100	24 0 1 0 9 2 10 3 2 2 4	
TOTAL CURRENT EXPENSE	\$942,423.25	41%	147	\$1,347,662.10	59%	110	\$0.00	0%	0	\$2,290,085.35	100%	257	
REPAIRS & ALTERATIONS													
061 OFFICE & COMMUNICATIONS EQUIP. REPAIRS 062 RESEARCH, EDUCATION & MED. EQUIP. REPAIRS 063 BUILDING & HOUSEHOLD EQUIP. REPAIRS 064 ROUTINE MAINTENANCE OF BUILDINGS 065 VEHICLE REPAIRS 066 ROUTINE MAINTENANCE OF GROUNDS 067 FARM & CONSTRUCTION EQUIP. REPAIRS 068 OTHER REPAIRS & ALTERATIONS	0.00 0.00 0.00 0.00 0.00 0.00 0.00	0% 0% 0% 0% 0% 0% 0%	0 0 0 0 0 0	3,919.56 0.00 0.00 1,522.50 981.65 0.00 0.00 300.00	100% 0% 0% 100% 100% 0% 0% 100%	1 0 0 1 1 0 0	0.00 0.00 0.00 0.00 0.00 0.00 0.00	0% 0% 0% 0% 0% 0%	0 0 0 0 0 0	3,919.56 0.00 0.00 1,522.50 981.65 0.00 0.00 300.00	100% 0% 0% 100% 100% 0% 0%	1 0 0 1 1 0 0	
TOTAL REPAIRS & ALTERATIONS	\$0.00	0%	0	\$6,723.71	100%	4	\$0.00	0%	0	\$6,723.71	100%	4	

## HIGHER EDUCATION POLICY COMMISSION OFFICE HIGHER EDUCATION REPORT CARD OF WEST VIRGINIA BUSINESSES EQUIPMENT, COMMODITIES AND SERVICES FOR FISCAL YEAR 2002 JULY 01, 2001 THROUGH JUNE 30, 2002

	WEST VIDOIN	IA VENDA	OD.	OUT OF OTA	TE VEND	OD	OUT OF STAT							
EQUIPMENT, COMMODITY OR SERVICE	WEST VIRGIN AMOUNT	PCT N		OUT OF STA	PCT N		BRANCH AMOUNT	PCT N	UMBER_	AMOUNT		NUMBER		
ASSETS														
070 OFFICE & COMMUNICATIONS EQUIPMENT	5,887.71	31%	1	13,217.94	69%	2	0.00	0%	0	19,105.65	100%	3		
071 MEDICAL EQUPMENT	0.00	0%	0	0.00	0%	0	0.00	0%	0	0.00	0%	0		
072 RESEARCH & EDUCATIONAL EQUIPMENT	0.00	0%	0	0.00	0%	0	0.00	0%	0	0.00	0%	0		
073 HOUSEHOLD EQUIP. & FURNISHINGS	0.00	0%	0	0.00	0%	0	0.00	0%	0	0.00	0%	0		
074 BUILDING EQUIPMENT	8,085.00	100%	1	0.00	0%	0	0.00	0%	0	8,085.00	100%	1		
075 VEHICLES 076 LIVESTOCK, FARM & CONSTRUCTION EQUIPMENT	0.00 0.00	0% 0%	0 0	0.00 0.00	0% 0%	0 0	0.00 0.00	0% 0%	0 0	0.00 0.00	0% 0%	0 0		
077 BOOKS & PERIODICALS	0.00	0% 0%	0	0.00	0% 0%	0	0.00	0% 0%	0	0.00	0%	0		
078 OTHER CAPITAL EQUIPMENT	0.00	0%	0	0.00	0%	0	0.00	0%	0	0.00	0%	0		
120 CONTRACTOR PAYMENTS FOR CAPITAL ASSET PROJE	0.00	0%	0	0.00	0%	0	0.00	0%	0	0.00	0%	0		
121 PURCHASE OF MATERIALS AND SUPPLIES	0.00	0%	ŏ	0.00	0%	Õ	0.00	0%	Ŏ	0.00	0%	ő		
122 CONSULTANT PAYMENTS FOR CAPITAL ASSET PROJE	0.00	0%	0	0.00	0%	0	0.00	0%	0	0.00	0%	0		
143 BUILDING IMPROVEMENTS	7,025.00	100%	1	0.00	0%	0	0.00	0%	0	7,025.00	100%	1		
144 RECLAMATION OF STATE OWNED PROPERTY	0.00	0%	0	0.00	0%	0	0.00	0%	0	0.00	0%	0		
148 LAND IMPROVEMENTS	0.00	0%	0	0.00	0%	0	0.00	0%	0	0.00	0%	0		
149 LAND PURCHASES	0.00	0%	0	0.00	0%	0	0.00	0%	0	0.00	0%	0		
150 BUILDING PURCHASE OR CONSTRUCTION	0.00	0%	0	0.00	0%	0	0.00	0%	0	0.00	0%	0		
170 COMPUTER EQUIPMENT	0.00	0%	0	143,224.75	100%	2	0.00	0%	0	143,224.75	100%	2		
171 COMPUTER SOFTWARE	0.00	0%	0	8,744.40	100%	2	0.00	0%	0	8,744.40	100%	2		
TOTAL ASSETS	\$20,997.71	11%	3	\$165,187.09	89%	6	\$0.00	0%	0	\$186,184.80	100%	9		
OTHER DISBURSEMENTS														
088 BOND SALE COSTS	0.00	0%	0	0.00	0%	0	0.00	0%	0	0.00	0%	0		
089 BANK COSTS	0.00	0%	Ö	0.00	0%	Ö	0.00	0%	Ö	0.00	0%	Ö		
094 MISCELLANEOUS LAND EXPENSES	0.00	0%	0	0.00	0%	0	0.00	0%	0	0.00	0%	0		
153 DEBT SERVICE (LEASES - PRINCIPAL)	0.00	0%	0	0.00	0%	0	0.00	0%	0	0.00	0%	0		
154 DEBT SERVICE (LEASES - INTEREST)	0.00	0%	0	0.00	0%	0	0.00	0%	0	0.00	0%	0		
TOTAL OTHER DISBURSEMENTS	\$0.00	0%	0	\$0.00	0%	0	\$0.00	0%	0	\$0.00	0%	0		
FISCAL YEAR TOTAL	\$963,420.96	39%	150	\$1,519,572.90	61%	120	\$0.00	0%	0	\$2,482,993.86	100%	270		

Note: This report was generated by WVFIMS, the State's Financial Information System. WVFIMS does not recognize the Out-of-State Vendor with West Virginia Branch Office parameter, so vendors in this category are included in the Out-of-State Vendor columns.

## WEST VIRGINIA NETWORK FOR EDUCATIONAL TELECOMPUTING HIGHER EDUCATION REPORT CARD OF WEST VIRGINIA BUSINESSES EQUIPMENT, COMMODITIES AND SERVICES FOR FISCAL YEAR 2002 JULY 01, 2001 THROUGH JUNE 30, 2002

EQUIPMENT, COMMODITY OR SERVICE	WEST VIRGIN AMOUNT		OR NUMBER	OUT OF STATAMOUNT		OR IUMBER	OUT OF STA' WITH WEST BRANCH AMOUNT	Γ VIRGIN OFFICE	IIA	TOTALS FOR ALL VENDORS AMOUNT PCT NUMBER			
CURRENT EXPENSE													
020 OFFICE EXPENSE 021 PRINTING & BINDING 022 RENTAL EXPENSE 023 UTILITIES 024 TELECOMMUNICATIONS 025 CONTRACTUAL & PROFESSIONAL 029 VEHICLE RENTAL 030 RENTALS (MACHINES & MISC.) 031 ASSOC. DUES & PROFESSIONAL MEMBERSHIPS 032 FIRE, AUTO, BOND & OTHER INSURANCE 033 FOOD PRODUCTS 034 CLOTHING, HOUSEHOLD & RECREATION SUPPLIES 035 ADVERTISING & PROMOTION 036 VEHICLE OPERATING EXPENSE 037 RESEARCH, EDUCATIONAL & MEDICAL SUPPLIES 038 ROUTINE MAINTENANCE CONTRACTS 039 MANUFACTURING SUPPLIES 040 MERCHANDISE FOR RESALE 042 HOSPITALITY 043 EDUCATIONAL TRAINING (STIPENDS) 045 FARM EXPENSE 046 SUBSISTENCE 051 MISCELLANEOUS 052 TRAINING & DEVELOPMENT 053 POSTAL & FREIGHT 054 COMPUTER SUPPLIES	33,121.75	100% 100% 100% 2% 39% 43% 0% 012% 4% 0% 0% 100% 56% 0% 0% 100% 0% 100% 0% 0% 12% 74% 72% 0%	0 0 2 2 35 31 0 4 4 4 0 0 0 0 0 1 0 0 0 0 0 0 0 0 0	0.00 0.00 0.00 33.90 888,416.00 0.00 54,658.00 14,417.50 0.00 0	0% 0% 0% 0% 0% 56% 96% 0% 0% 0% 0% 0% 0% 0% 0% 0% 0% 0%	0 0 0 0 2 2 0 1 11 0 0 0 0 0 0 0 13 0 0 0 0 0 0 0 0	0.00 0.00 0.00 97,723.78 1,430,957.37 12,600.00 0.00 0.00 0.00 0.00 0.00 3,116.61 0.00 270,628.41 0.00 0.00 0.00 0.00 0.00 0.00 0.00 0	0% 0% 0% 98% 61% 1% 0% 62% 0% 0% 0% 44% 0% 0% 0% 0% 0% 0% 0% 0% 0%	0 0 0 0 11 1 1 0 2 0 0 0 0 0 0 0 0 0 0 0	33,121.75	100% 100% 100% 100% 100% 100% 0% 100% 0% 100% 0% 100% 0% 0% 100% 0% 0% 100% 0% 0%	0 0 2 2 48 34 0 7 15 0 0 0 7 0 0 19 0 0 0 0 1 0 0 0 0 0 0 0 0 0 0 0	
057 ATTORNEY REIMBURSABLE EXPENSES 058 MISCELLANEOUS EQUIPMENT PURCHASES	0.00	0% 0%	0	0.00	0% 0%	0	0.00 0.00	0% 0%	0	0.00	0% 0%	0	
TOTAL CURRENT EXPENSE	\$2.196.691.34	34%	94	\$2,370,460.41	36%	33	\$1,945,635.18	30%	24	\$6,512,786.93	100%	151	
REPAIRS & ALTERATIONS	ΨΣ,100,001.04	0470	04	φ <u>=</u> ,στσ,ποσ. <del>π</del> Γ	3070	55	ψ1,5 <del>1</del> 5,555.10	30 /0	27	ψο,ο 12,1 ου.συ	.0070	101	
061 OFFICE & COMMUNICATIONS EQUIP. REPAIRS 062 RESEARCH, EDUCATION & MED. EQUIP. REPAIRS 063 BUILDING & HOUSEHOLD EQUIP. REPAIRS 064 ROUTINE MAINTENANCE OF BUILDINGS 065 VEHICLE REPAIRS 066 ROUTINE MAINTENANCE OF GROUNDS 067 FARM & CONSTRUCTION EQUIP. REPAIRS 068 OTHER REPAIRS & ALTERATIONS  TOTAL REPAIRS & ALTERATIONS	409.50 0.00 0.00 3,475.15 0.00 0.00 0.00 0.00	100% 0% 0% 68% 0% 0% 0%	0 0 0 0 0 0 0	0.00 0.00 0.00 1,658.00 0.00 0.00 0.00 0.00	0% 0% 0% 32% 0% 0% 0%	0 0 0 1 0 0 0	0.00 0.00 0.00 0.00 0.00 0.00 0.00 0.0	0% 0% 0% 0% 0% 0% 0%	0 0 0 0 0 0 0	409.50 0.00 0.00 5,133.15 0.00 0.00 0.00 0.00	100% 0% 0% 100% 0% 0% 0%	0 0 0 1 0 0 0	
IUIAL KEPAIKS & ALTEKATIONS	\$3,884.65	70%	U	\$1,058.00	30%	Т	\$0.00	0%	U	\$5,542.65	100%	1	

## WEST VIRGINIA NETWORK FOR EDUCATIONAL TELECOMPUTING HIGHER EDUCATION REPORT CARD OF WEST VIRGINIA BUSINESSES EQUIPMENT, COMMODITIES AND SERVICES FOR FISCAL YEAR 2002 JULY 01, 2001 THROUGH JUNE 30, 2002

EQUIPMENT, COMMODITY OR SERVICE	WEST VIRGIN AMOUNT	IA VENDO PCT N		OUT OF STATAMOUNT	FE VENDO PCT NU		BRANCH AMOUNT	OFFICE PCT N		TOTALS FOR A AMOUNT		OORS NUMBER
ASSETS	7.11.100.11.		<u> </u>	7 0 0			7			7 0 0		· · · · · · · · · · · · · · · · · · ·
070 OFFICE & COMMUNICATIONS EQUIPMENT	72,084.92	80%	3	18,390.00	20%	1	0.00	0%	0	90,474.92		4
071 MEDICAL EQUPMENT	0.00	0%	0	0.00	0%	0	0.00	0%	0	0.00	0%	0
072 RESEARCH & EDUCATIONAL EQUIPMENT 073 HOUSEHOLD EQUIP. & FURNISHINGS	0.00 0.00	0% 0%	0 0	0.00 0.00	0% 0%	0 0	0.00 0.00	0% 0%	0 0	0.00 0.00	0% 0%	0 0
073 HOUSEHOLD EQUIP. & FORNISHINGS 074 BUILDING EQUIPMENT	0.00	0% 0%	0	0.00	0% 0%	0	0.00	0% 0%	0	0.00	0% 0%	0
075 VEHICLES	0.00	0%	0	0.00	0%	0	0.00	0%	0	0.00	0%	Ö
076 LIVESTOCK, FARM & CONSTRUCTION EQUIPMENT	0.00	0%	0	0.00	0%	0	0.00	0%	0	0.00	0%	0
077 BOOKS & PERIODICALS	529.32	100%	0	0.00	0%	0	0.00	0%	0	529.32		0
078 OTHER CAPITAL EQUIPMENT	0.00	0%	0	0.00	0%	0	0.00	0%	0	0.00	0%	0
120 CONTRACTOR PAYMENTS FOR CAPITAL ASSET PROJE	0.00	0%	0	0.00	0%	0	0.00	0%	0	0.00	0%	0
121 PURCHASE OF MATERIALS AND SUPPLIES 122 CONSULTANT PAYMENTS FOR CAPITAL ASSET PROJE	0.00 0.00	0% 0%	0 0	0.00 0.00	0% 0%	0 0	0.00 0.00	0% 0%	0 0	0.00 0.00	0% 0%	0 0
143 BUILDING IMPROVEMENTS	0.00	0%	0	0.00	0%	0	0.00	0%	0	0.00	0%	0
144 RECLAMATION OF STATE OWNED PROPERTY	0.00	0%	0	0.00	0%	0	0.00	0%	0	0.00	0%	Ö
148 LAND IMPROVEMENTS	0.00	0%	0	0.00	0%	0	0.00	0%	0	0.00	0%	0
149 LAND PURCHASES	0.00	0%	0	0.00	0%	0	0.00	0%	0	0.00	0%	0
150 BUILDING PURCHASE OR CONSTRUCTION	0.00	0%	0	0.00	0%	0	0.00	0%	0	0.00	0%	0
170 COMPUTER EQUIPMENT	62,714.54	79%	3	7,572.84	10%	1	9,231.33	12%	1	79,518.71		5
171 COMPUTER SOFTWARE	1,689.95	0%	0	1,107,916.40	97%	9	31,788.00	3%	1	1,141,394.35	100%	10
TOTAL ASSETS	\$137,018.73	10%	6	\$1,133,879.24	86%	11	\$41,019.33	3%	2	\$1,311,917.30	100%	19
OTHER DISBURSEMENTS												
088 BOND SALE COSTS	0.00	0%	0	0.00	0%	0	0.00	0%	0	0.00	0%	0
089 BANK COSTS	0.00	0%	0	0.00	0%	0	0.00	0%	0	0.00	0%	0
094 MISCELLANEOUS LAND EXPENSES	0.00	0%	0	0.00	0%	0	0.00	0%	0	0.00	0%	0
153 DEBT SERVICE (LEASES - PRINCIPAL)	0.00	0%	0	0.00	0%	0	0.00	0%	0	0.00	0%	0
154 DEBT SERVICE (LEASES - INTEREST)	0.00	0%	0	0.00	0%	0	0.00	0%	0	0.00	0%	0
TOTAL OTHER DISBURSEMENTS	\$0.00	0%	0	\$0.00	0%	0	\$0.00	0%	0	\$0.00	0%	0
FISCAL YEAR TOTAL	\$2,337,594.72	30%	100	\$3,505,997.65	45%	45	\$1,986,654.51	25%	26	\$7,830,246.88	100%	171