West Virginia Business Report Card

Summary Data for Fiscal Year 2003

January 15, 2004

1018 Kanawha Boulevard, East Suite 700 Charleston, WV 25301 **A Policy Commission Report**



West Virginia Business Report Card

Summary Data for Fiscal Year 2003

1018 Kanawha Boulevard, East • Suite 700 • Charleston, West Virginia 25301 • (304) 558-2101 • http://www.hepc.wvnet.edu

Mr. James A. Winter
Vice Chancellor for Administration

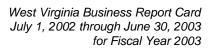
Mr. Richard B. Donovan
Assistant Director of Facilities & CPO

Ms. Tahanna Adkins Purchasing Assistant II



Table Of Contents

Background on West Virginia Business Report Card	1
Highlights on Efforts to Attract West Virginia Businesses	1
Outreach Programs	1
State of West Virginia Purchasing Card	2
Bid Networks	
Bidder's Lists and Newspaper Advertisements	
Semi-annual Higher Education Purchasing Conferences	
_egislative Changes in Higher Education Reform Legislation	
Purchasing Rules and Procedures	
West Virginia Business Report Card Format, Organization and Data	
General Comments	
Summary Reports (in this booklet)	
Institution Reports (in separate notebooks on file in the House and Senate Finance Committee Offices)	
Observations	
nstitutional Recommendations for Improving Purchasing Procedures	
Summary Expenditure Reports Institutions of Higher Education, Policy Commission Office and WVNET	
Consolidated Report for the Higher Education Policy Commission	
Bluefield State College	
Concord College	
Eastern WV Community and Technical College	
Fairmont State College	
Glenville State College	
Marshall University	
Shepherd College	
Southern West Virginia Community & Technical College	
West Liberty State College	
West Virginia Northern Community College	
West Virginia State College	
West Virginia School of Osteopathic Medicine	
West Virginia University	,9





Potomac State College of West Virginia University	4
West Virginia University Institute of Technology	
West Virginia University at Parkersburg	4
Policy Commission Office	4
West Virginia Network for Educational Telecomputing	49



Background on West Virginia Business Report Card

The West Virginia Higher Education Policy Commission is pleased to submit the ninth annual West Virginia Business Report Card to the Finance Committees of the House of Delegates and the Senate pursuant to West Virginia Code §18B-5-8. This report provides information from all sixteen public colleges and universities, the Higher Education Policy Commission Office (Policy Commission) and West Virginia Network for Educational Telecomputing (WVNET) about:

- P the number of in-state, out-of-state and out-of-state vendors with West Virginia branches that the colleges, universities, Policy Commission and WVNET did business with during the 2003 fiscal year;
- P the dollar amount paid from state accounts to these vendors; and
- P the category of expenditures for which payments were made.

Data in this year's Report Card indicates that, during the 2003 fiscal year, the Policy Commission, WVNET and the colleges and universities:

- P conducted business with 17,040 vendors:
- P paid almost \$242,600,000 to all vendors for goods and services; and
- P paid 60% of the total dollars spent for goods and services, almost \$145,630,000, to in-state vendors and out-of-state vendors with West Virginia branches.

As of July 1, 2002, all institutions except WVU and its regional campuses completed the conversion from CUFS/Advantage to the SCT Banner Financial System (Banner). WVU and its regional campuses are using an Oracle financial system which was brought on line for the Main Campus in Morgantown and Potomac State College in FY 2000. WVU - Parkersburg and WVU Institute of Technology converted to Oracle on July 1, 2002. This year the Commission Office, Northern and Eastern used the State's Financial Information Management System (FIMS) to generate their reports as they have done in past years. Also this year, Glenville and West Liberty used FIMS to generate their reports. In future years, we plan to produce all reports from Banner for the institutions that use the Banner Financial System.

Highlights on Efforts to Attract West Virginia Businesses

Efforts to reach West Virginia businesses and encourage them to do business with higher education institutions continued in FY 2003. Highlights of these efforts from the institutions that reported include:

Outreach Programs

P Marshall University:

- Uses the West Virginia Minority and Woman Owned Business Directory when sending out requests for bids.
- Advertised bids over \$25,000 in the Huntington newspaper.
- Hosted several product demonstrations on campus for local vendors.
- Sent buyers to visit local vendors to promote doing business with Marshall.
- Participated in the State Purchasing Division's Vendor and



Product Conference at the Lakeview Conference Center on April 8 and 9, 2003.

P West Virginia University:

- Several times in FY 2003, WVU hosted in-house sessions for suppliers to explain how to do business with WVU and to provide the suppliers the opportunity to acquaint WVU with their products and services.
- Procurement staff attended Small Business, Teaming-to-Win and other conferences to exchange information with vendors and to encourage them to do business with WVU.
- WVU utilized a database of minority and women owned West Virginia businesses in conjunction with the Small Business Administration to afford them the opportunity to bid on WVU solicitations.

P Fairmont State College:

- Participated in the State Purchasing Division's Vendor and Product Conference at the Lakeview Conference Center on April 8 and 9, 2003.
- Periodically meets with vendors to ascertain the goods and services they offer and maintains a vendor database available to college departments.

P Shepherd College:

- Maintains a vendor database of goods and services which is made available to departments within the college.
- Participated in the State Purchasing Division's Vendor and Product Conference at the Lakeview Conference Center on April 8 and 9, 2003.

P West Virginia State College:

- C Attended the NAEB Regional Conference to receive information concerning attracting local vendors.
- C Administrators routinely meet with local businesses to promote and encourage relationships with the college.

P West Virginia School of Osteopathic Medicine:

 Meets periodically with vendors to ascertain the goods and services they offer, makes this information available to all departments within the institution to promote purchases from local vendors.

P WVNET:

- WVNET hosted the Portal to the Future Conference on September 24-26, 2002, at Lakeview Scanticon Resort in Morgantown. There were 38 vendors exhibiting products and many of these vendors were West Virginia businesses. Approximately 300 participants attended representing higher education, state, county and local governments, K-12, libraries, courtrooms and the public.
- WVNET maintains multiple vendor contracts, some with West Virginia vendors, for desktop, laptop and handheld computers, departmental and enterprise servers, printers and supplies, software, maintenance, etc. These contracts allow the higher education institutions to purchase at the best educational discounts.
- P State of West Virginia Purchasing Card: The state VISA purchasing card has enabled the colleges and universities to purchase more from local businesses and to do it more efficiently, especially after the limit was increased to \$5,000.
- P Bid Networks: Marshall, WVU, Concord, Fairmont and many of



the other institutions continue to use the services of the two bid networks in West Virginia for major purchases. These networks serve *only* West Virginia businesses. The Regional Contracting Assistance Center (RCAC) and the Procurement Technical Assistance Center (PTAC) together reach all 55 counties. The West Virginia High Tech Consortium Foundation offers similar services to in-state vendors and is used by some institutions to distribute bid notices. The Policy Commission encourages institutions to use these bid networks as a convenient way to notify in-state businesses of bidding opportunities.

- P <u>Bidder's Lists and Newspaper Advertisements</u>: All college and university purchasing offices place a strong emphasis on adding more West Virginia suppliers to their bidder's lists and they encourage departments within their institutions to purchase from in-state suppliers. All purchases requiring legal advertisements are run in local newspapers and/or West Virginia newspapers with regional and state-wide circulation.
- P Semi-annual Higher Education Purchasing Conferences: The higher education purchasing officers and buyers meet twice a year to discuss issues relevant to higher education purchasing. One of the major topics of discussion in these conferences is how to do more business with local and state-wide vendors.

Legislative Changes in Higher Education Reform Legislation

Higher Education reform legislation passed in the mid-nineties contained a number of positive changes relating to higher education purchasing in West Virginia Code §18B-5-4 through §18B-5-8. This trend toward increasing purchasing flexibility continued during the 2003 Legislative Session with passage of HB 2224. Many of these

changes, or flexibility measures, were recommended by higher education officials to make purchasing more efficient and easier to manage, and to encourage more business with in-state vendors. Major provisions in the West Virginia Code governing higher education purchasing are as follows, including those enacted by HB 2224:

- P The Commission and each governing board, under the coordination of the Vice Chancellor for Administration, has authority to purchase or acquire materials, supplies, equipment and printing.
- P The Commission is to promulgate rules governing and controlling acquisition and purchases in accordance with West Virginia Code §18B-5-4.
- The Commission and/or governing boards must advertise for bids on all purchases exceeding \$25,000, and purchase through sealed competitive bidding or other acceptable governmental methods and practices.
- P Competitive bids are not required for purchases of \$5,000 and less.
- The Commission or each governing board, through the Vice Chancellor for Administration, may issue a check in advance to a company supplying postage meters for postage used by the boards and their institutions.
- P The Commission and governing boards are to maintain purchasing files for their purchases, and original purchasing documentation may be archived on microfilm or another



equivalent method of duplication after being held for one year.

- P The Commission shall prescribe qualifications to be met by those employed as buyers in accordance with West Virginia Code §18B-5-4.
- P Contracts and change orders to these contracts which use terms and conditions or standardized forms previously approved by the Attorney General, and do not make substantive changes in the terms and conditions, are not required to be approved by the Attorney General. A list of those changes which the Attorney General deems to be substantive is to be published in the State Register.
- P Contracts that exceed \$15,000 are required to be filed with the State Auditor, but all contracts are available to the Auditor upon request.
- P Any governing board or the Commission may request the facilities and services of the state Director of Purchasing in the purchase and acquisition of materials, supplies, equipment and printing.
- P The governing boards and the Commission shall permit private institutions of higher education to purchase from contracts issued by the governing boards or Commission.
- P The Commission and governing boards may make purchases from the federal government or from federal government, cooperative buying group and consortia contracts if they are the most financially advantageous manner of making a purchase.

- P Independent performance audits of purchasing functions are to be performed at each institution every fiscal year by the Joint Committee on Government and Finance and/or the Policy Commission.
- P The Commission shall require each institution to notify and inform vendors of the provisions of West Virginia Code §5A-3-54, the "Prompt Pay Act of 1990."
- P Vendors selling goods and services in excess of \$25,000 to the Commission and governing boards must be registered with the Director of the State Purchasing Division and pay the annual vendor registration fee, in accordance with West Virginia Code §5A-3-12.
- P The Commission and governing boards may dispose of surplus items by sealed competitive bids to the highest bidder or at public auction. Semi-annual reports on the disposal of surplus property must be filed with the Legislative Auditor.
- P The Commission and the governing boards have the authority to directly enter into lease and lease/purchase agreements for buildings, grounds, facilities, office space and capital equipment.
- P The Commission and the governing boards may use the P-Card for: (1) purchases up to \$5,000, (2) for travel expenses (except for food and fuel), (3) for routine and regularly scheduled payments greater than \$5,000 (upon approval of the State Purchasing Division), and (4) shall maintain one card with dollar limits greater than \$5,000 for emergencies declared by the president of an institution and approved by the Chancellor.



- P The institutions shall individually or cooperatively strive to maximize their use of any of the following business practices if they are determined to provide a financial advantage: bulk purchasing, electronic marketplaces and electronic remitting.
- P The Policy Commission is to make an annual report to the Finance Committees of the House and Senate by January 15th, for the previous year, identifying the entities with which the governing boards contracted. The Commission is to also provide information regarding the number of out-of-state entities receiving contracts, the number of in-state firms receiving contracts, the dollar amount of each contract, the commodity or service for which the contract was let, and recommendations, if any, on the manner in which purchasing procedures can be improved.

The Policy Commission and institutions appreciate the purchasing flexibility measures granted by the Legislature. They have made the higher education purchasing process more efficient, and have helped in attracting more in-state vendors to do business with the colleges and universities, the Policy Commission and WVNET.

<u>Purchasing Rules and Procedures</u>

The Policy Commission's procedural rule for purchasing became effective August 1, 2002, and replaced the rules issued by the State College System and the University System. Also, a Higher Education Purchasing Procedures Manual is in use to guide the institutions in managing purchasing, receiving, inventory of equipment and furniture, disposal of surplus property, and in making timely payment to vendors.

West Virginia Business Report Card Format, Organization and Data

<u>General Comments</u>: Most of the institutional reports in this year's Report Card were compiled from data the institutions maintain in the Banner Financial System, except for the Policy Commission, Eastern, Glenville, Northern and West Liberty. West Virginia Northern's, the Policy Commission's, Eastern's, Glenville's and West Liberty's data were compiled from WVFIMS, the accounting system used by state agencies. WVU's, Potomac State's, WVUIT's and WVU-Parkersburg's data was compiled from WVU's Oracle financial system.

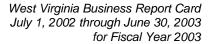
The Report Card is organized around the West Virginia Department of Administration's object categories and object classes which are updated every year and are published prior to the beginning of each fiscal year in the Expenditure Schedule Instructions. Not all object categories are included in the Report Card, only those that may deal with vendor expenditures. For example, personal services, employee benefits, employee travel reimbursement, and most other non-vendor classifications are excluded; although, some employee reimbursements do appear in the Report Card if the expenditures are coded in the object classifications listed below. In most cases, payments to state agencies are also excluded in this report. The following object classes and categories are included in the Report Card:

P Current Expenses

020 Office Expense

021 Printing and Binding

022 Rental Expense (real estate, buildings, office space and meeting rooms)





023 Utilities

024 Telecommunications

025 Contractual and Professional Services

029 Vehicle Rental

030 Rentals (machine and miscellaneous)

031 Association Dues and Professional Memberships

032 Fire, Auto, Bond and Other Insurance

033 Food Products

034 Clothing, Household and Recreational Supplies

035 Advertising and Promotional

036 Vehicle Operating Expense

037 Research, Educational and Medical

038 Routine Maintenance Contracts

039 Manufacturing Supplies

040 Merchandise for Resale

042 Hospitality

043 Educational Training (Stipends)

045 Farm Expense

046 Subsistence

051 Miscellaneous

052 Training and Development

053 Postal and Freight

054 Computer Supplies

056 Attorney Legal Service Payments

057 Attorney Reimbursable Expenses

058 Miscellaneous Equipment Purchases

P Repairs and Alterations

061 Office and Communications Equipment Repairs

062 Research, Educational and Medical Equipment Repairs

063 Building and Household Equipment Repairs

064 Routine Maintenance of Buildings

065 Vehicle Repairs

066 Routine Maintenance of Grounds

067 Farm and Construction Equipment Repairs

068 Other Repairs and Alterations

Assets

070 Office and Communication Equipment

071 Medical Equipment

072 Research and Educational Equipment

073 Household Equipment and Furnishings

074 Building Equipment

075 Vehicles

076 Livestock, Farm and Construction Equipment

077 Books and Periodicals

078 Other Capital Equipment

120 Contractor Payments for Capital Asset Projects

121 Purchase of Materials and Supplies

122 Consultant Payments for Capital Asset Projects

143 Building Improvements

144 Reclamation of State Owned Property

148 Land Improvements

149 Land Purchases

150 Building Purchase or Construction

170 Computer Equipment

171 Computer Software

P Other Extraordinary Disbursements

086 Tax Mapping

088 Bond Sale Costs

089 Bank Costs

094 Miscellaneous Land Expense

096 Other Interest and Penalties



156 Medical Service Payments

All of the reports are divided into four main column headings which are titled:

- P "West Virginia Vendors" -- vendors with a West Virginia "remit to" address.
- P "Out-of-State Vendors" -- vendors with an out-of-state "remit to" address.
- P "Out of State Vendors with West Virginia Branch" -- vendors with an out-of-state "remit to" address that have branches in West Virginia.
- P "Totals for all Vendors" -- reported in this column are the totals for all vendors.

Under the main column headings summarized above are three identical subheadings:

- P "Amount" -- identifies the total dollars expended.
- P "Percent" -- shows the percentage of the total dollars going to vendors for that particular grouping (object code).
- P "Number" -- shows the number of vendors or the number of transactions in the grouping (object code), depending on the report.

<u>Summary Reports (in this booklet)</u>: There are six summary reports

listed below which include:

- P Consolidated Report for the Higher Education Policy Commission: This report consolidates the figures of the colleges, universities, the Policy Commission Office and WVNET, and presents consolidated totals and summaries for FY 2003 and for previous fiscal years.
- P Consolidated Report of Expenditures by Object Code and Object Class: This report summarizes expenditures by expenditure classification for all colleges, universities, the Policy Commission Office and WVNET using the data provided in the report below.
- P Summaries of Expenditures for the Colleges, Universities, Policy Commission Office and WVNET, by Object Category and Object Class: These are the highest level summaries reported by expenditure classification (object class) and expenditure subclassification (object code) for the individual colleges, universities, the Policy Commission Office and WVNET.

<u>Institution Reports (in separate notebooks on file in the House and Senate Finance Committee Offices)</u>: These notebooks contain the summary reports identified in the last bullet above, which are tabbed as "1" in the notebooks, as well as two other more detailed reports. The reports are explained as follows according to the tabs:

P Tab 1: These are the highest level summaries reported by expenditure classification (object class) and expenditure subclassification (object code) for the individual colleges, universities, the Policy Commission Office and WVNET. This is the same report described in the last bullet above.



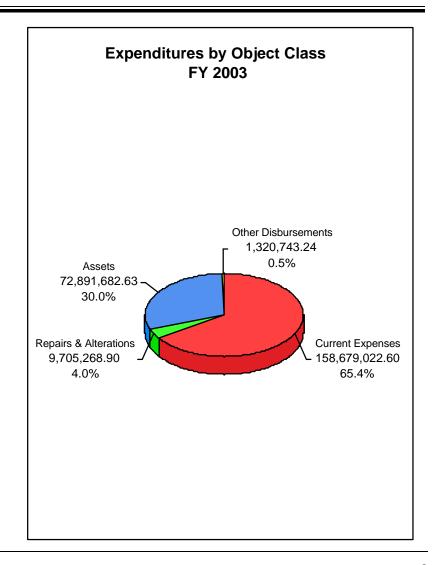
- P Tab 2: This report is a summary of expenditures for the colleges, universities, Policy Commission Office and WVNET by vendor name for each expenditure classification (object class) and expenditure subclassification (object code).
- P Tab 3: This report is a summary of expenditures (payments) by vendor name, sorted alphabetically, for the colleges, universities, Policy Commission Office and WVNET. It also identifies the number of transactions processed for each vendor throughout FY 2003.

Observations

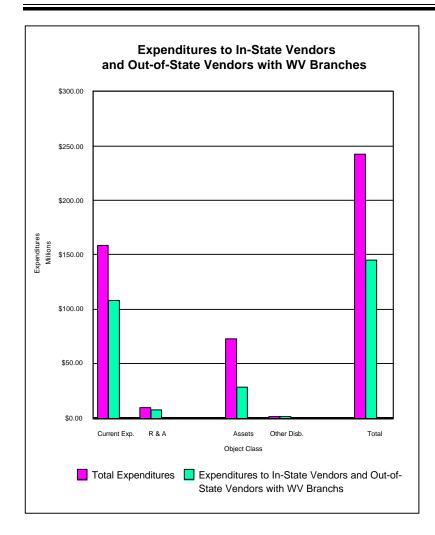
Out of a total of 62 object codes included in this report, those in the Current Expenses object class account for the majority of dollars spent by the institutions.

As indicated in the pie chart to the right, out of total expenditures of \$242,596,717, the Current Expenses object codes account for \$158,679,023, which is 65% of the total dollars spent by higher education institutions.

- P Repairs and Alterations object codes account for \$9,705,269, 4% of the total higher education expenditures.
- P Asset object codes account for \$72,891,683, 30% of total expenditures.
- P Other Disbursement object codes account for \$1,320,743, which is less than 1% of total expenditures.







The bar chart to the left shows:

- P that 68% of Current Expense expenditures, \$108,124,159 out of a total of \$158,679,023, went to in-state vendors and out-of-state vendors with West Virginia branches.
- P for Repairs and Alterations, 76% of expenditures, \$7,361,525 out of a total of \$9,705,269, was paid to in-state vendors and out-of-state vendors with West Virginia branches.
- P 40% of total expenditures for Assets, more than \$28,850,663 out of a total of \$72,891,683, was paid to in-state vendors and out-of-state vendors with West Virginia branches.
- P 98% of total expenditures for Other Disbursements, \$1,291,991 out of \$1,320,743, was paid to in-state vendors and out-of-state vendors with West Virginia branches.
- P Total expenditure for all categories totaled \$242,596,717. In-state vendors and out-of-state vendors with West Virginia branches received 60% of the total, \$145,628,338.

<u>Institutional Recommendations for Improving Purchasing</u> Procedures

The institutions are pleased with the flexibility measures enacted by the Legislature since the mid '90's and in HB 2224. Overall, they have worked well in streamlining many of the purchasing processes, not only for the purchasing offices at the colleges and universities, but for vendors too. A Purchasing Advisory Council comprised of purchasing officers at the colleges, universities, Policy Commission and WVNET meets at least twice a year to work on and develop initiatives and



programs of interest to higher education purchasing such as statewide and open-end contracts, bulk purchasing, electronic marketplaces, reverse bidding, continuing education and staff development, purchasing legislation, changes in the purchasing rules and policies of the Policy Commission, and revisions to the Higher Education Purchasing Manual.

Several recommendations, which are listed below, have been proposed by the institutions to improve purchasing procedures and processes. Almost all would require changes in the West Virginia Code to implement. Institutional recommendations include the following:

- P Allow the use of imaged documents to be sent electronically to state offices involved in the higher education procurement and payment process.
- P Provide for electronic transfer payments to vendors.
- P Allow institutions to enter or modify files directly in the Department of Finance and Administration's records without prior permission.
- P Allow faxed documents to serve as originals in processing state documents.
- P Code provisions concerning encumbrance of higher education purchase orders should be changed to match the dollar threshold currently in Code for formal bidding of higher education purchases. In addition, the encumbrance process should be entirely electronic, which it is in FIMS; however, the institutions are still required to mail paper purchase orders to the Purchasing

Division for encumbrance. The paper documents are then returned to the institution by mail. Not only do the institutions have to pay for postage both ways, but this manual process extends the time it takes to complete the encumbrances from a ten minute task if accomplished electronically to one that takes one to two weeks when having to mail paper documents to Charleston and then back to the institutions.

- The threshold for filing contracts and purchase orders with the State Auditor should be changed to match the dollar threshold currently in Code for formal bidding of higher education purchases. All contracts and purchase orders would still be available to the Auditor upon request.
- P Approval by the State Purchasing Division should be eliminated on using the P-Card for routine and regularly scheduled payments.
- P A reasonable time limit on the requirement to retain purchasing files should be established. Five years seems to be a reasonable limit, after which, they may be destroyed.

The Purchasing Advisory Council will continue to appraise how the higher education purchasing system is meeting the needs of the institutions and make any recommendations concerning the outcome of this appraisal process to the Policy Commission and Legislative Committees.



Summary Expenditure Reports
Institutions of Higher Education, Policy Commission Office and WVNET

Consolidated Report Higher Education Policy Commission

Summary Report Card of West Virginia Businesses for Fiscal Year 2003 July 1, 2002 through June 30, 2003

	West Virgi	nia Vendor		Out-of-State Vendors Amount Percent Number			with West V		ınch	Totals for all Vendors Amount Percent Number			
	Amount	Percent	Number	Amount	Percent	Number	Amount	Percent	Number	Amount	Percent	Number	
Bluefield State College	\$2,189,000.26	40%	463	\$2,456,851.41	45%	350	\$770,042.89	14%	22	\$5,415,894.56	100%	835	
Concord College	\$5,402,868.33	54%	562	\$2,637,271.02	26%	491	\$1,983,322.64	20%	87	\$10,023,461.99	100%	1,140	
Eastern WV Community & Tech. College	\$597,901.77	53%	139	\$537,085.35	47%	99	\$0.00	0%	0	\$1,134,987.12	100%	238	
Fairmont State College	\$5,176,311.18	43%	1,225	\$2,411,214.47	20%	457	\$4,326,993.67	36%	122	\$11,914,519.32	100%	1,804	
Glenville State College	\$2,232,364.56	48%	458	\$2,457,635.92	52%	213	\$0.00	0%	0	\$4,690,000.48	100%	671	
Marshall University	\$21,134,933.58	66%	1,035	\$7,867,462.31	24%	868	\$3,183,105.58	10%	125	\$32,185,501.47	100%	2,028	
Shepherd College	\$2,142,626.57	12%	491	\$10,977,690.74	62%	874	\$4,548,826.93	26%	73	\$17,669,144.24	100%	1,438	
Southern WV Community & Tech. College	\$1,564,260.14	38%	439	\$2,458,579.58	59%	320	\$116,759.48	3%	20	\$4,139,599.20	100%	779	
West Liberty State College	\$1,919,364.98	25%	819	\$5,762,840.92	75%	427	\$0.00	0%	0	\$7,682,205.90	100%	1,246	
West Virginia Northern Community College	\$637,037.16	29%	218	\$1,545,052.67	71%	199	\$0.00	0%	0	\$2,182,089.83	100%	417	
West Virginia State College	\$2,016,985.31	29%	482	\$2,305,976.89	33%	271	\$2,562,691.46	37%	32	\$6,885,653.66	100%	785	
WV School of Osteopathic Medicine	\$2,981,922.32	58%	359	\$763,017.97	15%	190	\$1,379,479.40	27%	47	\$5,124,419.69	100%	596	
West Virginia University	\$29,871,813.82	26%	1,796	\$47,236,323.34	41%	1,640	\$37,544,298.67	33%	250	\$114,652,435.83	100%	3,686	
Potomac State College of WVU	\$467,679.53	18%	131	\$571,864.67	21%	170	\$1,620,494.63	61%	77	\$2,660,038.83	100%	378	
WVU Institute of Technology	\$1,104,311.07	22%	138	\$1,566,156.23	31%	92	\$2,388,677.02	47%	76	\$5,059,144.32	100%	306	
West Virginia University at Parkersburg	\$507,808.08	18%	104	\$991,694.08	36%	82	\$1,284,338.07	46%	58	\$2,783,840.23	100%	244	
Policy Commission Office	\$986,590.84	47%	173	\$1,109,949.90	53%	137	\$0.00	0%	0	\$2,096,540.74	100%	310	
WV Network for Educational Telecomputing	\$620,199.72	10%	66	\$3,311,712.02	53%	50	\$2,365,328.22	38%	23	\$6,297,239.96	100%	139	
Totals for Fiscal Year 2003	\$81,553,979.22	34%	9,098	\$96,968,379.49	40%	6,930	\$64,074,358.66	26%	1,012	\$242,596,717.37	100%	17,040	

Comparison between data in this year's report and last eight years:

	West Virg	inia Vendo	rs	Out-of-State Vendors			Out-of-Si with West \	tate Vendo /irginia Bra		Totals for all Vendors			
	Amount	Percent	Number	Amount	Percent	Number	Amount		Number	Amount	Percent	Number	
Totals for Fiscal Year 2003	\$81,553,979.22	34%	9,098	\$96,968,379.49	40%	6,930	\$64,074,358.66	26%	1,012	\$242,596,717.37	100%	17,040	
Totals for Fiscal Year 2002	\$88,861,746.89	41%	10,372	\$86,989,761.46	40%	8,358	\$42,334,250.38	19%	927	\$218,185,758.73	100%	19,657	
Totals for Fiscal Year 2001	\$101,250,846.98	47%	11,228	\$84,430,684.08	39%	9,603	\$30,899,860.64	14%	770	\$216,536,391.70	100%	21,601	
Totals for Fiscal Year 2000	\$123,172,013.87	55%	11,806	\$77,902,680.04	35%	10,521	\$23,138,142.36	10%	779	\$224,212,836.27	100%	23,106	
Totals for Fiscal Year 1999	\$101,763,033.11	50%	12,237	\$82,702,860.30	40%	13,697	\$24,795,683.50	10%	1,058	\$209,261,576.91	100%	26,992	
Totals for Fiscal Year 1998	\$91,288,151.20	47%	16,256	\$79,236,763.85	40%	21,033	\$25,733,711.16	13%	1,504	\$196,258,626.21	100%	38,793	
Totals for Fiscal Year 1997	\$76,849,759.87	44%	16,443	\$74,104,875.77	42%	22,875	\$23,928,340.98	14%	1,507	\$174,882,976.62	100%	40,825	
Totals for Fiscal Year 1996	\$72,721,375.35	42%	16,243	\$67,823,989.59	40%	23,386	\$30,966,836.64	18%	1,463	\$171,512,201.58	100%	41,092	
Totals for Fiscal Year 1995	\$75,127,531.64	44%	16,710	\$68,017,924.00	40%	25,746	\$25,942,637.58	15%	1,318	\$169,088,093.22	100%	43,774	
			·			·		·			·		
Difference between this year and last year	(\$7,307,767.67)	-7%	(1,274)	\$9,978,618.03	0%	(1,428)	\$21,740,108.28	7%	85	\$24,410,958.64		(2,617)	

Note #1: The "Percent" columns above show the percentage of the total dollar amount of expenditures going to in-state vendors, out-of-state vendors and out-of state vendors with West Virginia branches.

CONSOLIDATED REPORT OF EXPENDITURES BY OBJECT CODE AND OBJECT CLASS HIGHER EDUCATION REPORT CARD OF WEST VIRGINIA BUSINESSES EQUIPMENT, COMMODITIES AND SERVICES FOR FISCAL YEAR 2003 JULY 01, 2002 THROUGH JUNE 30, 2003

EQUIPMENT, COMMODITY OR SERVICE	WEST VIRGIN AMOUNT		OOR NUMBER	OUT OF STA		OOR NUMBER	OUT OF STA WITH WES' BRANCH AMOUNT	T VIRGI OFFICI	NIA	TOTALS FOR A		OORS NUMBER
CURRENT EXPENSE												
020 OFFICE EXPENSE 021 PRINTING & BINDING 022 RENTAL EXPENSE 023 UTILITIES 024 TELECOMMUNICATIONS 025 CONTRACTUAL & PROFESSIONAL 029 VEHICLE RENTAL 030 RENTALS (MACHINES & MISC.) 031 ASSOC. DUES & PROFESSIONAL MEMBERSHIPS 032 FIRE, AUTO, BOND & OTHER INSURANCE 033 FOOD PRODUCTS 034 CLOTHING, HOUSEHOLD & REC. SUPPLIES 035 ADVERTISING & PROMOTION 036 VEHICLE OPERATING EXPENSE 037 RESEARCH, EDUCATIONAL & MEDICAL SUPPLIES 038 ROUTINE MAINTENANCE CONTRACTS 039 MANUFACTURING SUPPLIES 040 MERCHANDISE FOR RESALE 042 HOSPITALITY 043 EDUCATIONAL TRAINING (STIPENDS) 045 FARM EXPENSE 046 SUBSISTENCE 051 MISCELLANEOUS 052 TRAINING & DEVELOPMENT 053 POSTAL & FREIGHT 054 COMPUTER SUPPLIES	1,243,668.37 1,599,983.35 5,211,153.82 14,332,113.09 643,057.67 19,265,537.52 262,264.17 479,035.18 197,820.33 9,398.04 4,483.08 1,106,826.26 1,147,522.33 293,874.94 975,278.36 696,868.93 0.00 359,230.13 395,553.42 0.00 87,281.98 858.60 1,110,96.31 8,546.00 994,702.70 296,008.10 206,815.24	13% 37% 96% 44% 6% 47% 16% 23% 23% 27% 45% 27% 10% 3% 27% 0% 38% 100% 38% 100% 38% 11% 99%	310 133 143 114 165 4,407 60 64 165 10 1 164 446 87 370 57 0 79 338 0 0 13 1 495 2 132 81 16	3,351,863.53 1,025,118.49 91,081.89 2,840,243.57 2,753,446.13 16,832,748.92 1,034,887.92 529,409.13 652,619.11 837,441.00 0.00 861,207.37 697,113.22 292,448.12 1,844,118.11 3,616,044.37 0.00 6,910,042.38 169,866.25 0.00 32,169.70 0.00 1,014,044.68 0.00 1,483,069.27 1,264,397.56 2,215.00	36% 24% 2% 9% 26% 41% 62% 25% 76% 86% 0% 53% 0% 53% 0% 59% 12% 0% 35% 0% 44% 49% 1%	358 89 13 36 110 1,398 24 71 559 19 0 151 304 50 750 135 0 392 46 0 0 271 0 210 2206 2	4,762,329.69 1,712,576.08 146,318.88 15,492,940.79 7,273,801.55 5,177,721.68 384,233.21 1,117,835.73 7,934.42 123,894.19 10,813.70 2,064,161.80 689,372.86 500,904.06 3,400,691.75 2,558,397.2.0 0.00 4,444,075.24 900,981.47 0.00 251,290.28 0.00 764,781.14 0.00 901,260.26 1,021,420.05 0.00	51% 39% 3% 47% 68% 13% 53% 1% 13% 51% 27% 46% 55% 0% 38% 61% 0% 26% 0% 27% 40%	37 16 12 71 74 106 9 33 10 2 2 14 17 16 33 46 0 19 18 0 29 0 40 40 0	9,357,861.59 4,337,677.92 5,448,554.59 32,665,297.45 10,670,305.35 41,276,008.12 1,681,385.30 2,126,280.04 858,373.86 970,733.23 15,296.78 4,032,195.43 2,534,008.41 1,087,227.12 6,220,088.22 6,871,310.50 0.00 11,713,347.75 1,466,401.14 0.00 370,741.96 858.60 2,888,922.13 8,546.00 3,379,032.23 2,581,825.71 209,030.24	100% 100% 100% 100% 100% 100% 100% 100%	705 238 168 221 349 5,911 93 168 734 31 3 329 767 153 1,153 238 0 490 402 0 24 1 795 2 382 327 18
057 ATTORNEY REIMBURSABLE EXPENSES 058 MISCELLANEOUS EQUIPMENT PURCHASES	8,657.72 2,142,434.70	91% 36%	7 193	814.50 2,418,453.61	9% 41%	2 297	0.00 1,337,352.40	0% 23%	0 60	9,472.22 5,898,240.71	100% 100%	9 550
TOTAL CURRENT EXPENSE	\$53,079,070.34	33%	8,053	\$50,554,863.83	32%	5,502	\$55,045,088.43		706	\$158,679,022.60	100%	14,261
REPAIRS & ALTERATIONS												
061 OFFICE & COMMUNICATIONS EQUIP. REPAIRS 062 RESEARCH, EDUCATIONAL & MED. EQUIP. REPAIRS 063 BUILDING & HOUSEHOLD EQUIP. REPAIRS 064 ROUTINE MAINTENANCE OF BUILDINGS 065 VEHICLE REPAIRS 066 ROUTINE MAINTENANCE OF GROUNDS 067 FARM & CONSTRUCTION EQUIP. REPAIRS 068 OTHER REPAIRS & ALTERATIONS	112,743.11 125,870.34 732,631.71 2,783,563.83 103,661.91 228,096.36 6,986.99 160,769.32	45% 44% 32% 56% 27% 28% 14% 25%	48 32 96 166 43 71 13	57,627.27 61,739.13 332,006.39 1,245,166.27 43,417.97 274,271.84 6,958.11 322,556.73	23% 22% 15% 25% 11% 34% 14% 49%	34 44 49 69 12 27 6 39	79,772.32 95,305.95 1,213,599.86 976,725.67 235,824.66 297,971.06 36,735.27 171,266.83	34% 53% 20% 62% 37%	11 8 25 31 7 9 6 11	250,142.70 282,915.42 2,278,237.96 5,005,455.77 382,904.54 800,339.26 50,680.37 654,592.88	100% 100% 100% 100% 100% 100% 100%	93 84 170 266 62 107 25 97
TOTAL REPAIRS & ALTERATIONS	\$4,254,323.57	44%	516	\$2,343,743.71	24%	280	\$3,107,201.62	32%	108	\$9,705,268.90	100%	904

CONSOLIDATED REPORT OF EXPENDITURES BY OBJECT CODE AND OBJECT CLASS HIGHER EDUCATION REPORT CARD OF WEST VIRGINIA BUSINESSES EQUIPMENT, COMMODITIES AND SERVICES FOR FISCAL YEAR 2003 JULY 01, 2002 THROUGH JUNE 30, 2003

WEST VIRGINIA VENDOR							OUT OF STA WITH WES	T VIRG	INIA	TOTALS FOR ALL VENDORS		
EQUIPMENT, COMMODITY OR SERVICE	WEST VIRGIN AMOUNT		OR NUMBER	OUT OF STATE		OOR NUMBER	BRANCH AMOUNT		E NUMBER	TOTALS FOR A AMOUNT		DORS NUMBER
ASSETS	AWIOCIVI	101 1	TOWNER	AWOON	101 1	VOINIBLIX	74000141	101	IVOMBLIX	7 IWO OTT	101	HOWBER
070 OFFICE & COMMUNICATIONS EQUIPMENT	1,079,963.87	58%	50	475,475.23	26%	62	305,861.71	16%	19	1,861,300.81	100%	131
071 MEDICAL EQUIPMENT	0.00	0%	0	126,038.57	97%	8	3,868.64	3%	1	129,907.21	100%	9
072 RESEARCH & EDUCATIONAL EQUIPMENT	904,186.38	19%	32	3,539,763.76	75%	225	304,751.80	6%	18	4,748,701.94	100%	275
073 HOUSEHOLD EQUIP. & FURNISHINGS	599,276.18	71%	37	122,006.85	14%	25	124,951.97	15%	15	846,235.00	100%	77 74
074 BUILDING EQUIPMENT 075 VEHICLES	1,197,708.38	63% 77%	33	565,445.35	30% 22%	28 7	146,268.40	8% 1%	13 1	1,909,422.13	100% 100%	74 26
076 LIVESTOCK, FARM & CONSTRUCTION EQUIPMENT	423,316.68 107,054.94	77% 31%	18 9	122,118.51 148,772.00	43%	12	4,000.00 88,830.49		4	549,435.19 344,657.43	100%	26 25
077 BOOKS & PERIODICALS	180,308.45	3%	72	4,962,340.50	82%	367	905.317.20	15%	25	6,047,966.15	100%	464
078 OTHER CAPITAL EQUIPMENT	1.011.091.33	20%	35	3.737.682.54	73%	63	351.318.71	7%	16	5.100.092.58	100%	114
120 CONTRACTOR PAYMENTS FOR CAPITAL ASSET PROJ	169,322.31	30%	5	371.490.54	66%	6	25.530.22	5%	2	566,343.07	100%	13
121 PURCHASE OF MATERIALS AND SUPPLIES	0.00	0%	Ö	0.00	0%	Ō	0.00	0%	0	0.00	0%	0
122 CONSULTANT PAYMENTS FOR CAPITAL ASSET PROJE	2,856,444.11	50%	19	2,741,079.24	48%	20	170,064.25	3%	4	5,767,587.60	100%	43
143 BUILDING IMPROVEMENTS	9,020,081.01	66%	78	3,330,979.19	24%	37	1,417,023.36	10%	15	13,768,083.56	100%	130
144 RECLAMATION OF STATE OWNED PROPERTY	0.00	0%	0	0.00	0%	0	0.00	0%	0	0.00	0%	0
148 LAND IMPROVEMENTS	1,360,591.36	77%	31	262,994.63	15%	10	145,308.49	8%	6	1,768,894.48	100%	47
149 LAND PURCHASES	1,597,826.85	100%	31	0.00	0%	0	25.44	0%	1	1,597,852.29	100%	32
150 BUILDING PURCHASE OR CONSTRUCTION 170 COMPUTER EQUIPMENT	2,143,202.36 488,849.17	14%	6	12,762,897.24 8,161,470.20	86% 80%	13	7,196.56	0% 15%	2	14,913,296.16 10,139,463.63	100% 100%	21 162
171 COMPUTER EQUIPMENT 171 COMPUTER SOFTWARE	488,849.17	5% 1%	27 11	2,610,465.38	92%	109 147	1,489,144.26 180,990.82	15% 6%	26 20	2,832,443.40	100%	178
171 COMPUTER SOFTWARE	40,967.20	170	11	2,010,405.30	92%	147	100,990.02	070	20	2,032,443.40	100%	170
TOTAL ASSETS	\$23,180,210.58	32%	494	\$44,041,019.73	60%	1,139	\$5,670,452.32	8%	188	\$72,891,682.63	100%	1,821
OTHER DISBURSEMENTS												
086 TAX MAPPING	0.00	0%	0	0.00	0%	0	0.00	0%	0	0.00	0%	0
088 BOND SALE COSTS	48,000.00	77%	4	14,500.00	23%	2	0.00	0%	0	62,500.00	100%	6
089 BANK COSTS	979,501.03	81%	14	10,205.16	1%	4	226,278.53	19%	4	1,215,984.72	100%	22
094 MISCELLANEOUS LAND EXPENSE	11,323.00	88%	12	0.00	0%	0	1,537.60	12%	1	12,860.60	100%	13
096 OTHER INTEREST & PENALTIES	0.00	0%	0	2,194.93	53%	2	1,985.11	47%	2	4,180.04	100%	4
153 DEBT SERVICE (LEASES - PRINCIPAL)	0.00	0%	0	0.00	0%	0	0.00	0%	0	0.00	0%	0
154 DEBT SERVICE (LEASES - INTEREST) 156 MEDICAL SERVICE PAYMENTS	0.00 1.550.70	0% 6%	0 5	0.00 1.852.13	0% 7%	0 1	0.00 21.815.05	0% 87%	0 3	0.00 25.217.88	0% 100%	0 9
130 MEDICAL SERVICE PATMENTS	1,550.70	070	5	1,052.15	1 70		21,015.05	0170	3	25,217.00	100%	9
TOTAL OTHER DISBURSEMENTS	\$1,040,374.73	79%	35	\$28,752.22	2%	9	\$251,616.29	19%	10	\$1,320,743.24	100%	54
FISCAL YEAR TOTAL	\$81,553,979.22	34%	9,098	\$96,968,379.49	40%	6,930	\$64,074,358.66	26%	1,012	\$242,596,717.37	100%	17,040

BLUEFIELD STATE COLLEGE HIGHER EDUCATION REPORT CARD OF WEST VIRGINIA BUSINESSES EQUIPMENT, COMMODITIES AND SERVICES FOR FISCAL YEAR 2003 JULY 01, 2002 THROUGH JUNE 30, 2003

EQUIPMENT, COMMODITY OR SERVICE	WEST VIRGIN AMOUNT		OR IUMBER	OUT OF STA ⁻ AMOUNT		OOR NUMBER	OUT OF STA WITH WES' BRANCH AMOUNT	r virgin Office	NA	TOTALS FOR A AMOUNT		ORS IUMBER
CURRENT EXPENSE												
020 OFFICE EXPENSE 021 PRINTING & BINDING 022 RENTAL EXPENSE 023 UTILITIES 024 TELECOMMUNICATIONS 025 CONTRACTUAL & PROFESSIONAL 029 VEHICLE RENTAL 030 RENTALS (MACHINES & MISC.) 031 ASSOC. DUES & PROFESSIONAL MEMBERSHIPS 032 FIRE, AUTO, BOND & OTHER INSURANCE 033 FOOD PRODUCTS 034 CLOTHING, HOUSEHOLD & RECREATION SUPPLIES 035 ADVERTISING & PROMOTION	128,683.02 38,568.18 26,911.00 58,580.49 39,617.51 273,610.75 3,387.26 2,252.05 11,540.00 411.49 0.00 53,950.23 61,549.35	84% 48% 22% 13% 29% 40% 100% 43% 22% 3% 0% 75% 69%	34 12 4 16 12 59 4 3 7 1 0	25,142.85 41,539.75 0.00 1,826.77 29,762.89 267,381.67 0.00 3,003.69 40,130.30 13,325.00 0.00 17,851.43 27,507.60	16% 52% 0% 22% 39% 0% 57% 75% 97% 0% 25% 31%	19 4 0 4 3 28 0 3 25 1 0 9	9.48 0.00 98,052.00 379,884.76 68,392.03 142,444.81 0.00 0.00 1,970.20 0.00 0.00 0.00	0% 0% 78% 86% 50% 21% 0% 0% 4% 0% 0%	1 0 1 5 6 1 0 0 0 1 0 0	153,835.35 80,107.93 124,963.00 440,292.02 137,772.43 683,437.23 3,387.26 5,255.74 53,640.50 13,736.49 0.00 71,801.66 89,198.43	100% 100% 100% 100% 100% 100% 100% 100%	54 16 5 25 21 88 4 6 33 2 0 19
036 VEHICLE OPERATING EXPENSE 037 RESEARCH, EDUCATIONAL & MEDICAL SUPPLIES 038 ROUTINE MAINTENANCE CONTRACTS 039 MANUFACTURING SUPPLIES 040 MERCHANDISE FOR RESALE 042 HOSPITALITY 043 EDUCATIONAL TRAINING (STIPENDS) 045 FARM EXPENSE 046 SUBSISTENCE 051 MISCELLANEOUS 052 TRAINING & DEVELOPMENT 053 POSTAL & FREIGHT 054 COMPUTER SUPPLIES 056 ATTORNEY LEGAL SERVICE PAYMENTS 057 ATTORNEY REIMBURSABLE EXPENSES 058 MISCELLANEOUS EQUIPMENT PURCHASES	40,252.82 46,997.25 42,977.48 0.00 122,903.69 4,856.48 0.00 0.00 132,057.12 8,546.00 30,388.79 13,860.77 16,327.11 1,042.68 94,542.63	79% 40% 60% 0% 12% 99% 0% 0% 0888% 100% 28% 70% 100% 100% 52%	9 37 11 0 8 5 0 0 46 2 6 9 1 2 34	7,230.86 70,738.76 28,070.00 0.00 934,424.24 57.43 0.00 0.00 0.00 17,809.51 0.00 16,948.12 5,997.50 0.00 87,079.07	14% 60% 40% 0% 88% 1% 0% 0% 12% 0% 16% 30% 0% 48%	1 51 7 0 46 1 0 0 18 0 8 12 0 38	3,156.93 0.00 0.00 0.00 0.00 0.00 0.00 0.00 0.00 0.00 0.00 0.00 0.00 0.00 0.00	6% 0% 0% 0% 0% 0% 0% 0% 0% 0% 0% 0%	1 0 0 0 0 0 0 0 0 0 0 0	50,640.61 117,736.01 71,047.48 0.00 1,057,327.93 4,913.91 0.00 0.00 149,866.63 8,546.00 107,336.91 19,858.27 16,327.11 1,042.68 181,621.70	100% 100% 0% 100% 100% 0% 0% 0% 100% 10	11 88 18 0 54 6 0 0 64 2 15 21 1 2 72
TOTAL CURRENT EXPENSE	\$1,253,814.15	34%	365	\$1,635,827.44	45%	287	\$754,051.69	21%	19	\$3,643,693.28	100%	671
REPAIRS & ALTERATIONS												
061 OFFICE & COMMUNICATIONS EQUIP. REPAIRS 062 RESEARCH, EDUCATION & MED. EQUIP. REPAIRS 063 BUILDING & HOUSEHOLD EQUIP. REPAIRS 064 ROUTINE MAINTENANCE OF BUILDINGS 065 VEHICLE REPAIRS 066 ROUTINE MAINTENANCE OF GROUNDS 067 FARM & CONSTRUCTION EQUIP. REPAIRS 068 OTHER REPAIRS & ALTERATIONS	3,420.22 52,681.91 202.467.44 297,929.47 6,302.72 17,013.81 3,307.07 29,742.98	62% 91% 92% 38% 100% 94% 100% 79%	5 4 14 22 2 9 2 9	2,061.58 5,421.85 4,811.81 490,794.38 0.00 1,048.10 0.00 6,099.58	38% 9% 2% 62% 0% 6% 0% 16%	2 5 3 9 0 1 0 1	0.00 0.00 12,520.00 1,517.20 0.00 0.00 0.00 1,954.00	0% 0% 6% 0% 0% 0% 5%	0 0 1 1 0 0 0	5,481.80 58,103.76 219,799.25 790,241.05 6,302.72 18,061.91 3,307.07 37,796.56	100% 100% 100% 100% 100% 100%	7 9 18 32 2 10 2 11
TOTAL REPAIRS & ALTERATIONS	\$612,865.62	54%	67	\$510,237.30	45%	21	\$15,991.20	1%	3	\$1,139,094.12	100%	91

BLUEFIELD STATE COLLEGE HIGHER EDUCATION REPORT CARD OF WEST VIRGINIA BUSINESSES EQUIPMENT, COMMODITIES AND SERVICES FOR FISCAL YEAR 2003 JULY 01. 2002 THROUGH JUNE 30. 2003

OUT OF STATE VENDOR WITH WEST VIRGINIA WEST VIRGINIA VENDOR OUT OF STATE VENDOR **BRANCH OFFICE** TOTALS FOR ALL VENDORS **EQUIPMENT. COMMODITY OR SERVICE** AMOUNT PCT NUMBER AMOUNT PCT NUMBER AMOUNT PCT NUMBER AMOUNT PCT NUMBER **ASSETS** 070 OFFICE & COMMUNICATIONS EQUIPMENT 41,811.51 54% 6 35,004.78 46% 0.00 0% 0 76,816.29 100% 13 071 MEDICAL EQUPMENT 0.00 0% 0 0.00 0% 0 0.00 0% 0 0.00 0% 0 072 RESEARCH & EDUCATIONAL EQUIPMENT 13.942.68 13% 4 93.822.05 87% 11 0.00 0% 0 107.764.73 100% 15 073 HOUSEHOLD EQUIP. & FURNISHINGS 3.430.80 100% 2 0% 0.00 0% 3,430.80 100% 2 0.00 0 0 074 BUILDING EQUIPMENT 0.00 0% 0 13.584.75 100% 0.00 0% 0 13.584.75 100% 1 075 VEHICLES 0.00 0% 0 0.00 0% 0 0.00 0% 0 0.00 0% 0 076 LIVESTOCK, FARM & CONSTRUCTION EQUIPMENT 0.00 0% 0 0.00 0% 0 0.00 0% 0 0.00 0% 0 077 BOOKS & PERIODICALS 4.950.98 6% 3 94% 0% 0 100% 74,477.04 11 0.00 79.428.02 14 078 OTHER CAPITAL EQUIPMENT 58.175.86 100% 4 0.00 0% 0 0.00 0% 0 58.175.86 100% 4 120 CONTRACTOR PAYMENTS FOR CAPITAL ASSET PROJ 0.00 0% 0 0.00 0% 0 0.00 0% 0 0.00 0% 0 121 PURCHASE OF MATERIALS AND SUPPLIES 0.00 0% 0 0.00 0% 0 0.00 0% 0 0.00 0% 0 122 CONSULTANT PAYMENTS FOR CAPITAL ASSET PROJE 0% 0 0% 0% 0% 0 0.00 0.00 0 0.00 0 0.00 143 BUILDING IMPROVEMENTS 7,260.48 100% 0% 0 0.00 0% 0 100% 0.00 7,260.48 1 1 144 RECLAMATION OF STATE OWNED PROPERTY 0.00 0% 0 0.00 0% 0 0.00 0% 0 0.00 0% 0 148 LAND IMPROVEMENTS 0% 0 0% 0 0% 0% 0 0.00 0.00 0.00 0 0.00 149 LAND PURCHASES 0% 0 0% 0.00 0% 0% 0 0.00 0.00 0 0 0.00 150 BUILDING PURCHASE OR CONSTRUCTION 0.00 0% 0 0.00 0% 0 0.00 0% 0 0.00 0% 0 170 COMPUTER EQUIPMENT 173,410.22 71% 6 70,786.70 29% 5 0.00 0% 0 244,196.92 100% 11 171 COMPUTER SOFTWARE 10,835.50 32% 4 23,111.35 68% 7 0.00 0% 0 33,946.85 100% 11 50% **TOTAL ASSETS** \$313.818.03 50% 30 \$310.786.67 42 \$0.00 0% 0 \$624.604.70 100% 72 OTHER DISBURSEMENTS 086 TAX MAPPING 0.00 0% 0 0.00 0% 0 0.00 0% 0 0.00 0% 0 088 BOND SALE COSTS 0% 0% 0.00 0% 0% 0.00 0 0.00 0 0 0.00 0 089 BANK COSTS 100% 0% 0% 100% 8.502.46 1 0.00 0 0.00 0 8.502.46 094 MISCELLANEOUS LAND EXPENSE 0% 0 0.00 0% 0 0.00 0% 0 0 0.00 0.00 0% 096 OTHER INTEREST & PENALTIES 0.00 0% 0 0.00 0% 0 0.00 0% 0 0.00 0% 0 153 DEBT SERVICE (LEASES - PRINCIPAL) 0.00 0% 0 0.00 0% 0 0.00 0% 0 0.00 0% 0 154 DEBT SERVICE (LEASES - INTEREST) 0.00 0% 0 0.00 0% 0 0.00 0% 0 0.00 0% 0 156 MEDICAL SERVICE PAYMENTS 0.00 0% 0 0.00 0% 0 0.00 0% 0 0.00 0% 0 TOTAL OTHER DISBURSEMENTS \$8,502.46 100% \$0.00 0% 0 \$0.00 0% 0 \$8,502.46 100% 1 1 **FISCAL YEAR TOTAL** \$2.189.000.26 40% 463 \$2,456,851,41 45% 350 \$770.042.89 14% 22 \$5.415.894.56 100% 835

CONCORD COLLEGE HIGHER EDUCATION REPORT CARD OF WEST VIRGINIA BUSINESSES EQUIPMENT, COMMODITIES AND SERVICES FOR FISCAL YEAR 2003 JULY 01, 2002 THROUGH JUNE 30, 2003

EQUIPMENT, COMMODITY OR SERVICE	WEST VIRGIN AMOUNT		OR IUMBER	OUT OF STAT		OOR NUMBER	OUT OF STA WITH WES' BRANCH AMOUNT	T VIRGII OFFICE	NIA	TOTALS FOR A AMOUNT		ORS IUMBER
CURRENT EXPENSE												
020 OFFICE EXPENSE 021 PRINTING & BINDING 022 RENTAL EXPENSE 023 UTILITIES 024 TELECOMMUNICATIONS 025 CONTRACTUAL & PROFESSIONAL 029 VEHICLE RENTAL 030 RENTALS (MACHINES & MISC.) 031 ASSOC. DUES & PROFESSIONAL MEMBERSHIPS 032 FIRE, AUTO, BOND & OTHER INSURANCE 033 FOOD PRODUCTS 034 CLOTHING, HOUSEHOLD & RECREATION SUPPLIES 035 ADVERTISING & PROMOTION 036 VEHICLE OPERATING EXPENSE 037 RESEARCH, EDUCATIONAL & MEDICAL SUPPLIES 038 ROUTINE MAINTENANCE CONTRACTS 039 MANUFACTURING SUPPLIES 040 MERCHANDISE FOR RESALE 042 HOSPITALITY 043 EDUCATIONAL TRAINING (STIPENDS) 045 FARM EXPENSE 046 SUBSISTENCE 051 MISCELLANEOUS 052 TRAINING & DEVELOPMENT 053 POSTAL & FREIGHT 054 COMPUTER SUPPLIES	61,671.81 116,442.32 30,969.95 304,962.34 3,180.34 2,751,985.49 30,211.46 41,867.74 14,718.00 2,085.88 0.00 121,402.79 54,754.98 13,011.74 58,785.20 48,045.15 0.00 49,302.72 16,129.03 0.00 0.00 230,303.52 0.00 42,602.52 36,388.59 29,423.80	56% 63% 100% 27% 1% 77% 95% 54% 37% 3% 0% 48% 66% 87% 57% 39% 0% 0% 0% 0% 0% 0% 92% 0% 24% 100% 0% 24% 100%	41 10 5 9 10 136 4 6 11 1 0 27 29 6 30 4 0 13 11 0 0 0 9 7 0	12,024.60 66,173.66 0.00 298,247.80 35.52 331,901.76 1,584.00 0.00 24,952.60 70,212.00 0.00 95,030.37 21,160.15 0.00 44,895.25 12,323.83 0.00 921,821.40 0.00 0.00 0.00 18,367.73 0.00 7,099.71 54,177.54	11% 36% 0% 26% 0% 9% 5% 0% 63% 97% 0% 43% 10% 0% 78% 0% 0% 0% 0% 4% 0%	29 6 0 1 1 48 2 0 25 1 0 35 17 0 49 8 0 0 110 0 0 0 110 0 0 0 0 0 0 0 0 0 0	36,349.50 1,156.04 0.00 535,050.93 258,275.42 476,244.32 0.00 34,987.67 45.00 0.00 34,147.58 6,589.50 2,008.10 15.70 63,074.85 0.00 206,594.20 0.00 0.00 0.00 0.00 0.00 124,599.50 4,439.37 0.00	33% 1% 0% 47% 99% 13% 0% 46% 0% 14% 8% 13% 0% 51% 0% 0% 0% 0% 71% 5%	6 2 0 3 7 3 0 5 1 0 0 4 2 2 1 1 1 0 0 0 0 0 0 0 0 0 0 0 0 0 0 0	110,045.91 183,772.02 30,969.95 1,138,261.07 261,491.28 3,560,131.57 31,795.46 76,855.41 39,715.60 72,297.88 0.00 250,580.74 82,504.63 15,019.84 103,696.15 123,443.83 0.00 1,177,718.32 16,129.03 0.00 0.00 249,366.18 0.00 174,301.73 95,005.50 29,423.80	100% 100% 100% 100% 100% 100% 100% 100%	76 18 5 13 18 187 6 11 37 2 0 66 48 80 23 0 128 11 0 0 127 0 35 38
057 ATTORNEY REIMBURSABLE EXPENSES 058 MISCELLANEOUS EQUIPMENT PURCHASES	0.00 76,128.59	0% 36%	0 14	0.00 127,704.81	0% 60%	0 30	0.00 7,516.75	0% 4%	0	0.00 211,350.15	0% 100%	0 46
TOTAL CURRENT EXPENSE	\$4,134,373.96	51%	496	\$2,107,712.73	26%	420	\$1,791,789.36	22%	68	\$8,033,876.05	100%	984
REPAIRS & ALTERATIONS												
061 OFFICE & COMMUNICATIONS EQUIP. REPAIRS 062 RESEARCH, EDUCATION & MED. EQUIP. REPAIRS 063 BUILDING & HOUSEHOLD EQUIP. REPAIRS 064 ROUTINE MAINTENANCE OF BUILDINGS 065 VEHICLE REPAIRS 066 ROUTINE MAINTENANCE OF GROUNDS 067 FARM & CONSTRUCTION EQUIP. REPAIRS 068 OTHER REPAIRS & ALTERATIONS	9,256.70 3,499.64 0.00 1,101,344.53 22,069.48 36,914.11 356.44 7,574.87	91% 100% 0% 86% 100% 100% 81% 54%	3 0 24 6 7 2 6	925.92 0.00 0.00 57,272.83 0.00 0.00 31.30 600.47	9% 0% 0% 4% 0% 0% 7% 4%	3 0 0 15 0 0 1 3	0.00 0.00 0.00 122,167.79 0.00 0.00 50.50 5,749.50	0% 0% 0% 10% 0% 0% 12% 41%	0 0 0 11 0 0	10,182.62 3,499.64 0.00 1,280,785.15 22,069.48 36,914.11 438.24 13,924.84	100% 100% 0% 100% 100% 100% 100%	6 3 0 50 6 7 4 10
TOTAL REPAIRS & ALTERATIONS	\$1,181,015.77	86%	51	\$58,830.52	4%	22	\$127,967.79	9%	13	\$1,367,814.08	100%	86

CONCORD COLLEGE HIGHER EDUCATION REPORT CARD OF WEST VIRGINIA BUSINESSES EQUIPMENT, COMMODITIES AND SERVICES FOR FISCAL YEAR 2003 JULY 01, 2002 THROUGH JUNE 30, 2003

EQUIPMENT, COMMODITY OR SERVICE ASSETS 070 OFFICE & COMMUNICATIONS EQUIPMENT	WEST VIRGIN AMOUNT 1.145.19		DOR NUMBER _	OUT OF STA AMOUNT 5.147.59		OOR IUMBER _	OUT OF STA WITH WES BRANCH AMOUNT	T VIRGII OFFICE	NIA	TOTALS FOR A AMOUNT 39.753.99		DORS NUMBER
071 MEDICAL EQUPMENT	0.00	0%	Ö	0.00	0%	0	0.00	0%	ò	0.00	0%	Ö
072 RESEARCH & EDUCATIONAL EQUIPMENT	2,526.00	3%	1	85,067.26	97%	9	0.00	0%	0	87,593.26	100%	10
073 HOUSEHOLD EQUIP. & FURNISHINGS	28,317.64	68%	4	2,768.71	7%	2	10,424.20	25%	2	41,510.55	100%	8
074 BUILDING EQUIPMENT	3,069.00	12%	1	8,665.58	33%	2	14,280.68	55%	2	26,015.26	100%	5
075 VEHICLES	0.00	0%	0	0.00	0%	0	0.00	0%	0	0.00	0%	0
076 LIVESTOCK, FARM & CONSTRUCTION EQUIPMENT 077 BOOKS & PERIODICALS	0.00 10,927.13	0% 19%	0 1	0.00 46,422.41	0% 81%	0 11	0.00 0.00	0% 0%	0 0	0.00 57.349.54	0% 100%	0 12
077 BOOKS & PERIODICALS 078 OTHER CAPITAL EQUIPMENT	4.263.86	5%	3	88.399.78	95%	9	0.00	0%	0	92.663.64	100%	12
120 CONTRACTOR PAYMENTS FOR CAPITAL ASSET PROJ	0.00	0%	0	0.00	0%	0	0.00	0%	0	0.00	0%	0
121 PURCHASE OF MATERIALS AND SUPPLIES	0.00	0%	Ö	0.00	0%	0	0.00	0%	0	0.00	0%	ő
122 CONSULTANT PAYMENTS FOR CAPITAL ASSET PROJE	0.00	0%	Ö	0.00	0%	0	0.00	0%	Ö	0.00	0%	0
143 BUILDING IMPROVEMENTS	0.00	0%	0	0.00	0%	0	0.00	0%	0	0.00	0%	0
144 RECLAMATION OF STATE OWNED PROPERTY	0.00	0%	0	0.00	0%	0	0.00	0%	0	0.00	0%	0
148 LAND IMPROVEMENTS	0.00	0%	0	0.00	0%	0	0.00	0%	0	0.00	0%	0
149 LAND PURCHASES	0.00	0%	0	0.00	0%	0	0.00	0%	0	0.00	0%	0 0
150 BUILDING PURCHASE OR CONSTRUCTION 170 COMPUTER EQUIPMENT	0.00 2,412.25	0% 1%	0 1	0.00 219,971.44	0% 97%	9	0.00 5,399.40	0% 2%	1	0.00 227,783.09	0% 100%	11
171 COMPUTER EQUIPMENT	5.242.87	27%	2	14.285.00	73%	5	0.00	0%	0	19.527.87	100%	7
171 OOMI OTER OOI TWARE	3,242.07	21 /0	2	14,200.00	1370	3	0.00	0 70	O	13,327.07	100 /0	,
TOTAL ASSETS	\$57,903.94	10%	14	\$470,727.77	79%	49	\$63,565.49	11%	6	\$592,197.20	100%	69
OTHER DISBURSEMENTS												
086 TAX MAPPING 088 BOND SALE COSTS	0.00 0.00	0% 0%	0	0.00 0.00	0% 0%	0 0	0.00 0.00	0% 0%	0 0	0.00 0.00	0% 0%	0 0
089 BANK COSTS	29.574.66	100%	1	0.00	0%	0	0.00	0%	0	29.574.66	100%	1
094 MISCELLANEOUS LAND EXPENSE	0.00	0%	Ó	0.00	0%	0	0.00	0%	0	0.00	0%	Ö
096 OTHER INTEREST & PENALTIES	0.00	0%	Ö	0.00	0%	Ö	0.00	0%	Ö	0.00	0%	Ö
153 DEBT SERVICE (LEASES - PRINCIPAL)	0.00	0%	0	0.00	0%	0	0.00	0%	0	0.00	0%	0
154 DEBT SERVICE (LEASES - INTEREST)	0.00	0%	0	0.00	0%	0	0.00	0%	0	0.00	0%	0
156 MEDICAL SERVICE PAYMENTS	0.00	0%	0	0.00	0%	0	0.00	0%	0	0.00	0%	0
TOTAL OTHER DISBURSEMENTS	\$29,574.66	100%	1	\$0.00	0%	0	\$0.00	0%	0	\$29,574.66	100%	1
FISCAL YEAR TOTAL	\$5,402,868.33	54%	562	\$2,637,271.02	26%	491	\$1,983,322.64	20%	87	\$10,023,461.99	100%	1,140

EASTERN WEST VIRGINIA COMMUNITY AND TECHNICAL COLLEGE HIGHER EDUCATION REPORT CARD OF WEST VIRGINIA BUSINESSES EQUIPMENT, COMMODITIES AND SERVICES FOR FISCAL YEAR 2003 JULY 01, 2002 THROUGH JUNE 30, 2003

EQUIPMENT, COMMODITY OR SERVICE	WEST VIRGIN AMOUNT		OR IUMBER	OUT OF STA AMOUNT	TE VENDO		OUT OF STA WITH WEST BRANCH AMOUNT	VIRGIN	IA	TOTALS FOR A AMOUNT		ORS NUMBER
CURRENT EXPENSE												
020 OFFICE EXPENSE 021 PRINTING & BINDING 022 RENTAL EXPENSE 023 UTILITIES 024 TELECOMMUNICATIONS 025 CONTRACTUAL & PROFESSIONAL 029 VEHICLE RENTAL 030 RENTALS (MACHINES & MISC.) 031 ASSOC. DUES & PROFESSIONAL MEMBERSHIPS 032 FIRE, AUTO, BOND & OTHER INSURANCE 033 FOOD PRODUCTS 034 CLOTHING, HOUSEHOLD & RECREATION SUPPLIES 035 ADVERTISING & PROMOTION 036 VEHICLE OPERATING EXPENSE 037 RESEARCH, EDUCATIONAL & MEDICAL SUPPLIES 038 ROUTINE MAINTENANCE CONTRACTS 039 MANUFACTURING SUPPLIES 040 MERCHANDISE FOR RESALE 042 HOSPITALITY 043 EDUCATIONAL TRAINING (STIPENDS) 045 FARM EXPENSE 046 SUBSISTENCE 051 MISCELLANEOUS 052 TRAINING & DEVELOPMENT 053 POSTAL & FREIGHT 054 COMPUTER SUPPLIES 056 ATTORNEY LEGAL SERVICE PAYMENTS 057 ATTORNEY REIMBURSABLE EXPENSES 058 MISCELLANEOUS EQUIPMENT PURCHASES	214.37 3,546.00 203,978.73 4,223.17 10,419.74 207,418.20 0.00 0.00 0.00 0.00 34,600.95 543.37 17,115.77 0.00 0.00 2,640.88 105.84 0.00 0.00 13,864.68 0.00 110.84 1,488.00 0.00 0.00 40,312.85	1% 13% 100% 22% 31% 0% 0% 0% 0% 69% 11% 0% 0% 0% 100% 0% 100% 11% 14% 0% 66%	5 1 4 3 7 59 0 0 0 1 0 0 0 21 3 6 0 0 0 1 2 0 0 0 1 1 0 0 0 0 0 0 0 0 0 0	18,649.98 24,335.51 40.00 15,137.68 22,881.72 60,384.00 0.00 1,740.00 3,133.00 0.00 2,614.41 15,187.08 4,378.27 61,665.12 26,367.89 0.00 0.00 232.06 0.00 7,345.54 0.00 16,142.99 8,967.50 0.00 0.00 20.611.68	99% 87% 0% 78% 69% 100% 97% 0% 100% 31% 89% 78% 100% 0% 0% 0% 0% 0% 0% 35% 0% 99% 86% 0% 0% 34%	3 6 1 3 9 11 0 1 6 0 0 1 9 5 9 4 0 0 0 1 0 0 0 3 0 10 4 0 0 0 3	0.00 0.00 0.00 0.00 0.00 0.00 0.00 0.0	0% 0% 0% 0% 0% 0% 0% 0% 0% 0% 0% 0% 0% 0		18,864.35 27,881.51 204,018.73 19,360.85 33,301.46 267,802.20 0.00 1,740.00 3,233.00 0.00 2,614.41 49,788.03 4,921.64 78,780.89 26,367.89 0.00 2,640.88 337.90 0.00 0.00 21,210.22 0.00 16,253.83 10,455.50 0.00 0.00 60,924.53	100% 100% 100% 100% 100% 100% 100% 100%	8 7 5 6 16 70 0 1 7 0 0 1 30 8 15 4 0 1 3 0 0 1 7 0 0 1 7 0 0 0 1 1 0 0 0 0 0 0 0
TOTAL CURRENT EXPENSE	\$540.683.39	64%	131	\$309.814.43	36%	89	\$0.00	0%	0	\$850,497.82	100%	220
REPAIRS & ALTERATIONS 061 OFFICE & COMMUNICATIONS EQUIP. REPAIRS 062 RESEARCH, EDUCATION & MED. EQUIP. REPAIRS 063 BUILDING & HOUSEHOLD EQUIP. REPAIRS 064 ROUTINE MAINTENANCE OF BUILDINGS 065 VEHICLE REPAIRS 066 ROUTINE MAINTENANCE OF GROUNDS 067 FARM & CONSTRUCTION EQUIP. REPAIRS 068 OTHER REPAIRS & ALTERATIONS	291.40 0.00 0.00 0.00 2,430.35 0.00 0.00	59% 0% 0% 0% 95% 0% 0%	2 0 0 0 2 0	205.00 4,450.00 3.23 0.00 140.81 0.00 0.00	41% 100% 100% 0% 5% 0% 0%	1 1 1 0 1 0 0	0.00 0.00 0.00 0.00 0.00 0.00 0.00	0% 0% 0% 0% 0% 0% 0%	0 0 0 0 0 0 0 0 0 0 0 0 0 0 0 0 0 0 0 0	496.40 4,450.00 3.23 0.00 2,571.16 0.00 0.00	100% 100% 100% 100% 0% 0% 0%	3 1 1 0 3 0 0
TOTAL REPAIRS & ALTERATIONS	\$2,721.75	36%	4	\$4,799.04	64%	4	\$0.00	0%	0	\$7,520.79	100%	8

EASTERN WEST VIRGINIA COMMUNITY AND TECHNICAL COLLEGE HIGHER EDUCATION REPORT CARD OF WEST VIRGINIA BUSINESSES EQUIPMENT, COMMODITIES AND SERVICES FOR FISCAL YEAR 2003 JULY 01, 2002 THROUGH JUNE 30, 2003

EQUIPMENT, COMMODITY OR SERVICE	WEST VIRGIN AMOUNT		OOR NUMBER _	OUT OF STA AMOUNT		OOR NUMBER	OUT OF STA WITH WEST BRANCH AMOUNT	VIRGII OFFICE	NIA	TOTALS FOR A AMOUNT		DORS NUMBER
ASSETS												
070 OFFICE & COMMUNICATIONS EQUIPMENT	4,691.47	45%	1	5,638.00	55%	1	0.00	0%	0	10,329.47	100%	2
071 MEDICAL EQUPMENT	0.00	0%	0	0.00	0%	0	0.00	0%	0	0.00	0%	0
072 RESEARCH & EDUCATIONAL EQUIPMENT	49,346.92	19%	2	213,407.88	81%	4	0.00	0%	0	262,754.80	100%	6
073 HOUSEHOLD EQUIP. & FURNISHINGS	0.00	0%	0	0.00	0%	0	0.00	0%	0	0.00	0%	0
074 BUILDING EQUIPMENT	0.00	0%	0	0.00	0%	0	0.00	0%	0	0.00	0%	0
075 VEHICLES 076 LIVESTOCK. FARM & CONSTRUCTION EQUIPMENT	0.00 0.00	0% 0%	0 0	0.00 0.00	0% 0%	0 0	0.00 0.00	0% 0%	0 0	0.00 0.00	0% 0%	0 0
077 BOOKS & PERIODICALS	0.00	0%	0	0.00	0%	0	0.00	0%	0	0.00	0%	0
078 OTHER CAPITAL EQUIPMENT	0.00	0%	0	0.00	0%	0	0.00	0%	0	0.00	0%	0
120 CONTRACTOR PAYMENTS FOR CAPITAL ASSET PROJ	0.00	0%	0	0.00	0%	0	0.00	0%	0	0.00	0%	0
121 PURCHASE OF MATERIALS AND SUPPLIES	0.00	0%	Ŏ	0.00	0%	ŏ	0.00	0%	ŏ	0.00	0%	Ŏ
122 CONSULTANT PAYMENTS FOR CAPITAL ASSET PROJE	0.00	0%	Ō	0.00	0%	Ō	0.00	0%	Ö	0.00	0%	0
143 BUILDING IMPROVEMENTS	0.00	0%	Ō	0.00	0%	Ö	0.00	0%	Ö	0.00	0%	Ō
144 RECLAMATION OF STATE OWNED PROPERTY	0.00	0%	0	0.00	0%	0	0.00	0%	0	0.00	0%	0
148 LAND IMPROVEMENTS	0.00	0%	0	0.00	0%	0	0.00	0%	0	0.00	0%	0
149 LAND PURCHASES	0.00	0%	0	0.00	0%	0	0.00	0%	0	0.00	0%	0
150 BUILDING PURCHASE OR CONSTRUCTION	0.00	0%	0	0.00	0%	0	0.00	0%	0	0.00	0%	0
170 COMPUTER EQUIPMENT	0.00	0%	0	3,426.00	100%	1	0.00	0%	0	3,426.00	100%	1
171 COMPUTER SOFTWARE	0.00	0%	0	0.00	0%	0	0.00	0%	0	0.00	0%	0
TOTAL ASSETS	\$54,038.39	20%	3	\$222,471.88	80%	6	\$0.00	0%	0	\$276,510.27	100%	9
OTHER DISBURSEMENTS												
086 TAX MAPPING	0.00	0%	0	0.00	0%	0	0.00	0%	0	0.00	0%	0
088 BOND SALE COSTS	0.00	0%	Ŏ	0.00	0%	ŏ	0.00	0%	ŏ	0.00	0%	Ŏ
089 BANK COSTS	458.24	100%	1	0.00	0%	Ö	0.00	0%	0	458.24	100%	1
094 MISCELLANEOUS LAND EXPENSE	0.00	0%	0	0.00	0%	Ö	0.00	0%	Ö	0.00	0%	0
096 OTHER INTEREST & PENALTIES	0.00	0%	0	0.00	0%	0	0.00	0%	0	0.00	0%	0
153 DEBT SERVICE (LEASES - PRINCIPAL)	0.00	0%	0	0.00	0%	0	0.00	0%	0	0.00	0%	0
154 DEBT SERVICE (LEASES - INTEREST)	0.00	0%	0	0.00	0%	0	0.00	0%	0	0.00	0%	0
156 MEDICAL SERVICE PAYMENTS	0.00	0%	0	0.00	0%	0	0.00	0%	0	0.00	0%	0
TOTAL OTHER DISBURSEMENTS	\$458.24	100%	1	\$0.00	0%	0	\$0.00	0%	41 0	\$458.24	100%	1
FISCAL YEAR TOTAL	\$597,901.77	53%	139	\$537,085.35	47%	99	\$0.00	0%	0	\$1,134,987.12	100%	238

Note: This report was generated by WVFIMS, the State's Financial Information System. WVFIMS does not recognize the Out-of-State Vendor with West Virginia Branch Office parameter, so vendors in this category are included in the Out-of-State Vendor columns.

FAIRMONT STATE COLLEGE HIGHER EDUCATION REPORT CARD OF WEST VIRGINIA BUSINESSES EQUIPMENT, COMMODITIES AND SERVICES FOR FISCAL YEAR 2003 JULY 01, 2002 THROUGH JUNE 30, 2003

EQUIPMENT, COMMODITY OR SERVICE	WEST VIRGIN AMOUNT		OR NUMBER	OUT OF STA' AMOUNT		OOR NUMBER	OUT OF STA WITH WES' BRANCH AMOUNT	T VIRGI OFFICI	NIA	TOTALS FOR A AMOUNT		OORS NUMBER
CURRENT EXPENSE												
020 OFFICE EXPENSE 021 PRINTING & BINDING 022 RENTAL EXPENSE 023 UTILITIES 024 TELECOMMUNICATIONS 025 CONTRACTUAL & PROFESSIONAL 029 VEHICLE RENTAL 030 RENTALS (MACHINES & MISC.) 031 ASSOC. DUES & PROFESSIONAL MEMBERSHIPS 032 FIRE, AUTO, BOND & OTHER INSURANCE 033 FOOD PRODUCTS 034 CLOTHING, HOUSEHOLD & RECREATION SUPPLIES 035 ADVERTISING & PROMOTION 036 VEHICLE OPERATING EXPENSE 037 RESEARCH, EDUCATIONAL & MEDICAL SUPPLIES 038 ROUTINE MAINTENANCE CONTRACTS 039 MANUFACTURING SUPPLIES 040 MERCHANDISE FOR RESALE 042 HOSPITALITY 043 EDUCATIONAL TRAINING (STIPENDS) 045 FARM EXPENSE 046 SUBSISTENCE 051 MISCELLANEOUS 052 TRAINING & DEVELOPMENT 053 POSTAL & FREIGHT 054 COMPUTER SUPPLIES	5,444.02 51,759.17 208,752.51 17,555.82 4,680.88 1,970,351.78 17,227.10 0.00 22,757.00 0.00 30,659.55 65,982.08 179.58 73,587.19 25,760.00 0.00 0.00 16,557.13 0.00 0.00 17,419.41 0.00 2,644.46 15,170.50 3,334.44	3% 37% 87% 2% 2% 53% 69% 0% 25% 0% 61% 64% 1% 22% 0% 0% 0% 30% 0% 0% 0% 19% 190%	12 5 17 8 13 945 14 0 0 14 0 0 8 14 1 24 1 0 0 0 0 11 0 0 0 0 0 0 0 0 0 0 0 0 0	117,378.36 40,062.85 31,790.00 0.00 79,331.55 489,377.74 893.71 504.00 68,270.68 11,275.00 0.00 19,304.36 37,716.61 3,266.95 220,228.72 55,221.00 0.00 7,990.75 0.00 0.	63% 29% 13% 0% 29% 13% 4% 100% 74% 100% 39% 36% 25% 67% 9% 0% 0% 0% 0% 12% 0%	34 3 1 0 1 92 3 1 58 1 0 3 9 1 41 5 0 0 0 0 1 0 0 0 0 0 0 0 0 0 0 0 0 0	63,404.99 48,564.22 150.00 1,032,036.95 192,817.88 1,238,837.34 6,922.55 161,751.58 1,250.00 0.00 0.00 117.95 9,684.25 33,365.03 540,612.93 0.00 8,060.84 38,442.00 0.00 0.00 21,891.34 0.00 209,698.92 54,701.22 0.00	1% 0% 0% 0% 74% 10% 50% 70% 0% 28% 0% 99% 69%	6 2 1 9 16 23 2 6 2 0 0 0 1 1 4 4 0 0 0 4 0 0 6 3 3 0 0 0 0 0 0 0 0 0 0 0 0 0 0 0	186,227.37 140,386.24 240,692.51 1,049,592.77 276,830.31 3,698,566.86 25,043.36 162,255.58 92,277.68 11,275.00 0.00 49,963.91 103,816.64 13,130.78 327,180.94 621,593.93 0.00 16,051.59 54,999.13 0.00 0.00 77,404.96 0.00 212,865.05 79,241.40 3,334.44	100% 100% 100% 100% 100% 100% 100% 100%	52 10 19 17 30 1,060 19 7 74 1 0 11 24 3 69 10 0 2 13 0 0 47 0
057 ATTORNEY REIMBURSABLE EXPENSES 058 MISCELLANEOUS EQUIPMENT PURCHASES	0.00 481,131.07	0% 78%	0 11	0.00 59,700.52	0% 10%	0 14	0.00 76,010.58	0% 12%	0	0.00 616,842.17	0% 100%	0 31
TOTAL CURRENT EXPENSE	\$3,030,953.69	38%	1,133	\$1,290,298.36	16%	295	\$3,738,320.57		99	\$8,059,572.62	100%	1,527
REPAIRS & ALTERATIONS												
061 OFFICE & COMMUNICATIONS EQUIP. REPAIRS 062 RESEARCH, EDUCATION & MED. EQUIP. REPAIRS 063 BUILDING & HOUSEHOLD EQUIP. REPAIRS 064 ROUTINE MAINTENANCE OF BUILDINGS 065 VEHICLE REPAIRS 066 ROUTINE MAINTENANCE OF GROUNDS 067 FARM & CONSTRUCTION EQUIP. REPAIRS 068 OTHER REPAIRS & ALTERATIONS	803.50 2,272.50 2,095.50 300,102.62 690.00 24,311.41 0.00 4,152.83	100% 78% 100% 92% 100% 75% 0% 45%	3 1 2 7 1 8 0 3	0.00 628.80 0.00 12,890.88 0.00 7,959.40 0.00 4,998.58	0% 22% 0% 4% 0% 25% 0% 55%	0 1 0 2 0 2 0 1	0.00 0.00 0.00 14,874.33 0.00 0.00 0.00	0% 0% 0% 5% 0% 0% 0%	0 0 0 2 0 0 0	803.50 2,901.30 2,095.50 327,867.83 690.00 32,270.81 0.00 9,151.41		3 2 2 11 1 10 0 4
TOTAL REPAIRS & ALTERATIONS	\$334,428.36	89%	25	\$26,477.66	7%	6	\$14,874.33	4%	2	\$375,780.35	100%	33

FAIRMONT STATE COLLEGE HIGHER EDUCATION REPORT CARD OF WEST VIRGINIA BUSINESSES EQUIPMENT, COMMODITIES AND SERVICES FOR FISCAL YEAR 2003 JULY 01, 2002 THROUGH JUNE 30, 2003

EQUIPMENT, COMMODITY OR SERVICE ASSETS 070 OFFICE & COMMUNICATIONS EQUIPMENT 071 MEDICAL EQUIPMENT 072 RESEARCH & EDUCATIONAL EQUIPMENT 073 HOUSEHOLD EQUIP. & FURNISHINGS 074 BUILDING EQUIPMENT 075 VEHICLES 076 LIVESTOCK, FARM & CONSTRUCTION EQUIPMENT 077 BOOKS & PERIODICALS	WEST VIRGIN AMOUNT 11,135.00 0.00 434,792.24 0.00 4,695.00 21,197.22 0.00 953.00		DOR NUMBER	3,060.00 5,000.00 304,813.49 0.00 20,013.56 2,500.00 0.00 249.218.87		DOR NUMBER 2 1 18 0 1 1 1 0 121	OUT OF STA WITH WES BRANCH AMOUNT 6,070.07 0.00 100,789.19 1,937.34 0.00 0.00 0.00 40,715.35	T VIRGII OFFICE PCT N 30% 0% 12%	NIA	20,265.07 5,000.00 840,394.92 1,937.34 24,708.56 23,697.22 0.00 290.887.22		DORS NUMBER 4 1 25 1 2 2 0 133
078 OTHER CAPITAL EQUIPMENT 120 CONTRACTOR PAYMENTS FOR CAPITAL ASSET PROJ 121 PURCHASE OF MATERIALS AND SUPPLIES 122 CONSULTANT PAYMENTS FOR CAPITAL ASSET PROJE	9,195.00 0.00 0.00 114,597.01	10% 0% 0% 24%	3 0 0 6	54,958.00 0.00 0.00 372,074.28	60% 0% 0% 76%	3 0 0 3	28,008.00 0.00 0.00 0.00	30% 0% 0% 0%	3 0 0	92,161.00 0.00 0.00 486,671.29	100% 0% 0% 100%	9 0 0 9
 143 BUILDING IMPROVEMENTS 144 RECLAMATION OF STATE OWNED PROPERTY 148 LAND IMPROVEMENTS 149 LAND PURCHASES 150 BUILDING PURCHASE OR CONSTRUCTION 	30,234.00 0.00 31,802.45 598,879.27 439,720.01	24% 0% 100% 100% 100%	2 0 3 24 1	38,665.00 0.00 0.00 0.00 0.00	31% 0% 0% 0% 0%	1 0 0 0 0	55,873.92 0.00 0.00 0.00 0.00	45% 0% 0% 0% 0%	1 0 0 0	124,772.92 0.00 31,802.45 598,879.27 439,720.01	100% 0% 100% 100% 100%	4 0 3 24 1
170 COMPUTER EQUIPMENT 171 COMPUTER SOFTWARE TOTAL ASSETS	102,405.93 0.00 \$1,799,606.13	32% 0% 54%	3 0 55	14,222.25 29,913.00 \$1,094,438.45	4% 67% 33%	2 3 156	205,468.80 14,956.80 \$453,819.47	64% 33% 14%	2 2 19	322,096.98 44,869.80 \$3,347,864.05	100% 100% 100%	7 5 230
OTHER DISBURSEMENTS												
086 TAX MAPPING 088 BOND SALE COSTS 089 BANK COSTS 094 MISCELLANEOUS LAND EXPENSE 096 OTHER INTEREST & PENALTIES 153 DEBT SERVICE (LEASES - PRINCIPAL) 154 DEBT SERVICE (LEASES - INTEREST) 156 MEDICAL SERVICE PAYMENTS TOTAL OTHER DISBURSEMENTS	0.00 0.00 0.00 11,323.00 0.00 0.00 0.00 0.00 \$11,323.00	0% 0% 0% 88% 0% 0% 0% 0%	0 0 0 12 0 0 0	0.00 0.00 0.00 0.00 0.00 0.00 0.00 0.0	0% 0% 0% 0% 0% 0% 0%	0 0 0 0 0 0	0.00 0.00 118,441.70 1,537.60 0.00 0.00 0.00 0.00 \$119,979.30	12% 0% 0% 0% 0%	0 0 1 1 0 0 0 0	0.00 0.00 118,441.70 12,860.60 0.00 0.00 0.00 0.00 \$131,302.30	0% 0% 100% 100% 0% 0% 0% 0%	0 0 1 13 0 0 0 0
FISCAL YEAR TOTAL	\$5,176,311.18	43%	1,225	\$2,411,214.47	20%	457	\$4,326,993.67	36%	122	\$11,914,519.32	100%	1,804

GLENVILLE COLLEGE HIGHER EDUCATION REPORT CARD OF WEST VIRGINIA BUSINESSES EQUIPMENT, COMMODITIES AND SERVICES FOR FISCAL YEAR 2003 JULY 01, 2002 THROUGH JUNE 30, 2003

EQUIPMENT, COMMODITY OR SERVICE	WEST VIRGINIA VENDOR AMOUNT PCT NUMBER			OUT OF STATE VENDOR AMOUNT PCT NUMBER			OUT OF STAT WITH WEST BRANCH AMOUNT	VIRGIN	IA	TOTALS FOR ALL VENDORS AMOUNT PCT NUMBER			
CURRENT EXPENSE													
020 OFFICE EXPENSE 021 PRINTING & BINDING 022 RENTAL EXPENSE 023 UTILITIES 024 TELECOMMUNICATIONS 025 CONTRACTUAL & PROFESSIONAL 029 VEHICLE RENTAL 030 RENTALS (MACHINES & MISC.) 031 ASSOC. DUES & PROFESSIONAL MEMBERSHIPS 032 FIRE, AUTO, BOND & OTHER INSURANCE 033 FOOD PRODUCTS 034 CLOTHING, HOUSEHOLD & RECREATION SUPPLIES 035 ADVERTISING & PROMOTION 036 VEHICLE OPERATING EXPENSE 037 RESEARCH, EDUCATIONAL & MEDICAL SUPPLIES 038 ROUTINE MAINTENANCE CONTRACTS 039 MANUFACTURING SUPPLIES 040 MERCHANDISE FOR RESALE 042 HOSPITALITY 043 EDUCATIONAL TRAINING (STIPENDS) 045 FARM EXPENSE 046 SUBSISTENCE 051 MISCELLANEOUS 052 TRAINING & DEVELOPMENT 053 POSTAL & FREIGHT	30,003.32 59,876.03 167,083.23 118,421.84 1,064.74 1,226,768.01 26,621.00 9,875.00 12,941.00 0.00 0.00 18,249.94 59,005.16 9,580.60 1,375.54 470.00 0.00 303.26 9,809.20 0.00 0.00 44,758.08 0.00 12,585.00 9,039.49	20% 60% 100% 18% 1% 80% 69% 83% 42% 0% 12% 51% 32% 2% 1% 00% 00% 00% 66% 00% 18% 25%	25 8 5 7 8 210 2 1 10 0 20 49 8 7 1 0 2 8 7 1 0 2 1 0 2 1 0 0 0 0 0 0 0 0 0 0 0 0 0	120,375.59 39,274.28 107.17 531,846.74 183,927.16 298,761.04 11,990.47 2,026.90 17,849.20 20,500.00 0.00 139,279.27 56,683.80 20,464.01 90,096.33 53,977.4 0.00 26,244.70 38,849.27 0.00 0.00 0.00 22,796.69 0.00 58,609.83 26,504.72	80% 40% 0% 82% 99% 20% 31% 17% 58% 100% 0% 88% 99% 68% 99% 0% 0% 0% 0% 0% 0% 34% 0% 0% 22% 75%	14 4 7 40 1 1 22 1 0 8 20 4 12 5 0 0 0 5 0 7 3	0.00 0.00 0.00 0.00 0.00 0.00 0.00 0.0	0% 0% 0% 0% 0% 0% 0% 0% 0% 0% 0% 0% 0% 0		150,378.91 99,150.31 167,190.40 650,268.58 184,991.90 1,525,529.05 38,611.47 11,901.90 30,790.20 20,500.00 0.00 157,529.21 115,688.96 30,044.61 91,471.87 54,447.74 0.00 26,547.96 48,658.47 0.00 0.00 0.00 67,554.77 0.00 71,194.83 35,544.21	100% 100% 100% 100% 100% 100% 100% 100%	39 12 6 11 15 250 3 2 32 1 0 28 69 12 19 6 0 4 9 0 0 22 0 9 4	
056 ATTORNEY LEGAL SERVICE PAYMENTS 057 ATTORNEY REIMBURSABLE EXPENSES 058 MISCELLANEOUS EQUIPMENT PURCHASES	1,681.08 320.21 34,254.91	100% 100% 43%	1 1 10	0.00 0.00 45,730.70	0% 0% 57%	0 0 2	0.00 0.00 0.00	0% 0% 0%	0 0 0	1,681.08 320.21 79,985.61	100% 100% 100%	1 1 12	
TOTAL CURRENT EXPENSE	\$1,854,086.64	51%	403	\$1,805,895.61	49%	164	0.00 0.00 \$0.00	0%	0	\$3,659,982.25	100%	567	
REPAIRS & ALTERATIONS													
061 OFFICE & COMMUNICATIONS EQUIP. REPAIRS 062 RESEARCH, EDUCATION & MED. EQUIP. REPAIRS 063 BUILDING & HOUSEHOLD EQUIP. REPAIRS 064 ROUTINE MAINTENANCE OF BUILDINGS 065 VEHICLE REPAIRS 066 ROUTINE MAINTENANCE OF GROUNDS 067 FARM & CONSTRUCTION EQUIP. REPAIRS 068 OTHER REPAIRS & ALTERATIONS	622.20 98.50 19,300.80 85,560.21 0.00 27,225.54 0.00 3,221.35	8% 7% 23% 56% 0% 30% 0% 32%	2 1 6 11 0 6 0 6	6,784.29 1,277.30 63,026.10 66,509.74 4,890.34 64,346.76 547.94 6,926.97	92% 93% 77% 44% 100% 70% 100% 68%	1 1 2 2 1 4 1	0.00 0.00 0.00 0.00 0.00 0.00 0.00	0% 0% 0% 0% 0% 0% 0%	0 0 0 0 0 0	7,406.49 1,375.80 82,326.90 152,069.95 4,890.34 91,572.30 547.94 10,148.32	100% 100% 100% 100% 100% 100% 100%	3 2 8 13 1 10 1	
TOTAL REPAIRS & ALTERATIONS	\$136,028.60	39%	32	\$214,309.44	61%	13	\$0.00	0%	0	\$350,338.04	100%	45	

GLENVILLE COLLEGE HIGHER EDUCATION REPORT CARD OF WEST VIRGINIA BUSINESSES EQUIPMENT, COMMODITIES AND SERVICES FOR FISCAL YEAR 2003 JULY 01. 2002 THROUGH JUNE 30. 2003

OUT OF STATE VENDOR WITH WEST VIRGINIA WEST VIRGINIA VENDOR OUT OF STATE VENDOR **BRANCH OFFICE** TOTALS FOR ALL VENDORS **EQUIPMENT. COMMODITY OR SERVICE** AMOUNT PCT NUMBER AMOUNT PCT NUMBER AMOUNT PCT NUMBER AMOUNT PCT NUMBER **ASSETS** 070 OFFICE & COMMUNICATIONS EQUIPMENT 40,677.59 58% 2 29,417.15 42% 3 0.00 0% 0 70,094.74 100% 5 071 MEDICAL EQUPMENT 0.00 0% 0 0.00 0% 0 0.00 0% 0 0.00 0% 0 072 RESEARCH & EDUCATIONAL EQUIPMENT 20.849.00 59% 3 14.497.66 41% 2 0.00 0% 0 35.346.66 100% 5 073 HOUSEHOLD EQUIP. & FURNISHINGS 98% 2% 0.00 0% 5.106.35 100% 2 4.985.00 1 121.35 1 0 074 BUILDING EQUIPMENT 0% 0 28.625.51 100% 3 0.00 0% 0 28.625.51 100% 3 0.00 075 VEHICLES 24.600.00 100% 1 0.00 0% 0 0.00 0% 0 24.600.00 100% 1 076 LIVESTOCK, FARM & CONSTRUCTION EQUIPMENT 0.00 0% 0 0.00 0% 0 0.00 0% 0 0.00 0% 0 077 BOOKS & PERIODICALS 603.31 1% 82.092.60 99% 0% 82.695.91 100% 18 5 13 0.00 0 2 078 OTHER CAPITAL EQUIPMENT 10.607.00 49% 11.061.91 51% 3 0.00 0% 0 21.668.91 100% 5 120 CONTRACTOR PAYMENTS FOR CAPITAL ASSET PROJ 0% 0 0.00 0% 0 0.00 0% 0 0.00 0% 0 0.00 121 PURCHASE OF MATERIALS AND SUPPLIES 0.00 0% 0 0.00 0% 0 0.00 0% 0 0.00 0% 0 122 CONSULTANT PAYMENTS FOR CAPITAL ASSET PROJE 0% 0 0% 0% 0% 0 0.00 0.00 0 0.00 0 0.00 143 BUILDING IMPROVEMENTS 13,900.00 100% 0.00 0% 0 0.00 0% 0 13,900.00 100% 1 1 0% 144 RECLAMATION OF STATE OWNED PROPERTY 0.00 0% 0 0.00 0% 0 0.00 0 0.00 0% 0 148 LAND IMPROVEMENTS 0% 0 0% 0 0% 0 0% 0 0.00 0.00 0.00 0.00 149 LAND PURCHASES 0% 0 0.00 0% 0.00 0% 0% 0 0.00 0 0 0.00 150 BUILDING PURCHASE OR CONSTRUCTION 0.00 0% 0 0.00 0% 0 0.00 0% 0 0.00 0% 0 170 COMPUTER EQUIPMENT 113,706.92 33% 5 231,593.74 67% 4 0.00 0% 0 345,300.66 100% 9 7 8 171 COMPUTER SOFTWARE 1,941.83 5% 1 40,020.95 95% 0.00 0% 0 41,962.78 100% **TOTAL ASSETS** \$231.870.65 35% 21 \$437,430,87 65% 36 \$0.00 0% 0 \$669.301.52 100% 57 OTHER DISBURSEMENTS 086 TAX MAPPING 0.00 0% 0 0.00 0% 0 0.00 0% 0 0.00 0% 0 088 BOND SALE COSTS 0% 0 0% 0.00 0% 0% 0.00 0.00 0 0 0.00 0 089 BANK COSTS 100% 2 0% 0% 100% 2 10,378.67 0.00 0 0.00 0 10,378.67 094 MISCELLANEOUS LAND EXPENSE 0% 0 0.00 0% 0 0.00 0% 0 0 0.00 0.00 0% 096 OTHER INTEREST & PENALTIES 0.00 0% 0 0.00 0% 0 0.00 0% 0 0.00 0% 0 153 DEBT SERVICE (LEASES - PRINCIPAL) 0.00 0% 0 0.00 0% 0 0.00 0% 0 0.00 0% 0 154 DEBT SERVICE (LEASES - INTEREST) 0.00 0% 0 0.00 0% 0 0.00 0% 0 0.00 0% 0 156 MEDICAL SERVICE PAYMENTS 0.00 0% 0 0.00 0% 0 0.00 0% 0 0.00 0% 0 TOTAL OTHER DISBURSEMENTS \$10,378.67 100% 2 \$0.00 0% 0 \$0.00 0% 0 \$10,378.67 100% 2 **FISCAL YEAR TOTAL** \$2.232.364.56 48% 458 \$2,457,635,92 213 \$0.00 0% \$4.690.000.48 100% 671

MARSHALL UNIVERSITY HIGHER EDUCATION REPORT CARD OF WEST VIRGINIA BUSINESSES EQUIPMENT, COMMODITIES AND SERVICES FOR FISCAL YEAR 2003 JULY 01, 2002 THROUGH JUNE 30, 2003

EQUIPMENT, COMMODITY OR SERVICE	WEST VIRGINIA VENDOR AMOUNT PCT NUMBER			OUT OF STATE VENDOR AMOUNT PCT NUMBER			OUT OF STA WITH WES BRANCH AMOUNT	T VIRGIN OFFICE	AIV	TOTALS FOR ALL VENDORS AMOUNT PCT NUMBER			
CURRENT EXPENSE													
020 OFFICE EXPENSE 021 PRINTING & BINDING 022 RENTAL EXPENSE 023 UTILITIES 024 TELECOMMUNICATIONS 025 CONTRACTUAL & PROFESSIONAL 029 VEHICLE RENTAL 030 RENTALS (MACHINES & MISC.) 031 ASSOC. DUES & PROFESSIONAL MEMBERSHIPS 032 FIRE, AUTO, BOND & OTHER INSURANCE 033 FOOD PRODUCTS 034 CLOTHING, HOUSEHOLD & RECREATION SUPPLIES 035 ADVERTISING & PROMOTION 036 VEHICLE OPERATING EXPENSE 037 RESEARCH, EDUCATIONAL & MEDICAL SUPPLIES 038 ROUTINE MAINTENANCE CONTRACTS 039 MANUFACTURING SUPPLIES 040 MERCHANDISE FOR RESALE 042 HOSPITALITY 043 EDUCATIONAL TRAINING (STIPENDS) 045 FARM EXPENSE 046 SUBSISTENCE 051 MISCELLANEOUS 052 TRAINING & DEVELOPMENT 053 POSTAL & FREIGHT 054 COMPUTER SUPPLIES	939,536.55 408,010.02 439,906.83 3,901,381.80 27,066.15 6,215,082.38 48,366.69 242,761.65 6,721.00 3,504.60 4,483.08 525,083.78 391,344.94 31,410.86 608,236.91 252,768.84 0.00 12,592.95 147,037.86 0.00 858.60 331,449.75 0.00 597,039.02 159,212.03 21,091.81	38% 81% 99% 90% 2% 82% 85% 75% 44% 3% 100% 45% 69% 26% 0% 077% 97% 0% 0000 100% 48% 0% 95% 100%	31 9 20 14 18 414 9 14 14 2 1 20 68 10 39 22 0 2 59 0 1 49 0 15 11 11	1,533,328.44 62,832.62 4,099.20 113,618.44 290,260.66 785,617.00 0.00 27,842.01 153,304.40 5,562.90 0.00 87,495.18 62,769.59 10,390.80 265,809.52 217,819.68 0.00 3,760.13 3,013.15 0.00 0.00 365,020.76 0.00 759.62 243,864.31 0.00	61% 13% 1% 3% 26% 10% 9% 96% 4% 0% 12% 14% 15% 30% 23% 0% 0% 0% 0% 52% 0% 0% 0% 50%	82 7 1 5 6 146 0 7 98 2 0 20 37 3 158 21 0 0 0 0 0 0 37 3 15 0 0 0 0 0 0 0 0 0 0 0 0 0	32,134.83 31,184.00 0.00 341,818.31 787,328.98 543,736.94 8,400.00 53,496.57 0.00 117,875.00 0.00 101,847.90 2,002.49 27,963.11 9,215.75 492,032.65 0.00 0.00 2,091.59 0.00 0.00 2,091.59 0.00 0.00 946.49 0.00 33,328.14 35,124.39 0.00	1% 6% 0% 8% 71% 15% 15% 14% 0% 40% 1% 51% 0% 0% 0% 0% 0% 0% 0% 0% 0% 0% 0% 0%	5 2 0 2 7 23 1 4 0 1 0 3 3 3 5 9 0 0 0 0 0 0 0 0 0 0 0 0 0 0 0 0 0 0	2,504,999.82 502,026.64 444,006.03 4,356,818.55 1,104,655.79 7,544,436.32 56,766.69 324,100.23 160,025.40 126,942.50 4,483.08 714,426.86 456,117.02 69,764.77 883,262.18 962,621.17 0.00 16,353.08 152,142.60 0.00 0.00 858.60 697,417.00 0.00 631,126.78 438,200.73 21,091.81	100% 100% 100% 100% 100% 100% 100% 100%	118 18 21 21 31 583 10 25 112 5 1 43 108 16 202 52 0 4 66 0 0 1 92 0 25 4 1 1 1 1 1 1 1 1 1 1 1 1 1	
057 ATTORNEY REIMBURSABLE EXPENSES 058 MISCELLANEOUS EQUIPMENT PURCHASES	0.00 446,189.07	0% 68%	0 29	0.00 168,780.92	0% 26%	0 45	0.00 39,702.84	0% 6%	0 8	0.00 654,672.83	0% 100%	0 82	
TOTAL CURRENT EXPENSE	\$15,761,137.17	69%	872	\$4,405,949.33	19%	713	\$2,660,229.98	12%	92	\$22,827,316.48	100%	1,677	
REPAIRS & ALTERATIONS													
061 OFFICE & COMMUNICATIONS EQUIP. REPAIRS 062 RESEARCH, EDUCATION & MED. EQUIP. REPAIRS 063 BUILDING & HOUSEHOLD EQUIP. REPAIRS 064 ROUTINE MAINTENANCE OF BUILDINGS 065 VEHICLE REPAIRS 066 ROUTINE MAINTENANCE OF GROUNDS 067 FARM & CONSTRUCTION EQUIP. REPAIRS 068 OTHER REPAIRS & ALTERATIONS	7,968.36 10,359.68 205,056.24 497,069.40 24,492.30 47,997.40 2,338.89 20,949.93	94% 72% 93% 97% 83% 87% 100% 49%	3 5 8 30 5 7 1 2	479.00 4,041.93 3,855.22 14,358.81 5,071.25 2,804.18 0.00 21,871.22	6% 28% 2% 3% 17% 5% 0% 51%	1 5 2 6 1 2 0 6	0.00 0.00 11,192.80 1,500.00 0.00 4,160.00 0.00 172.69	0% 0% 5% 0% 0% 8% 0%	0 0 2 2 0 1 0	8,447.36 14,401.61 220,104.26 512,928.21 29,563.55 54,961.58 2,338.89 42,993.84	100% 100% 100% 100% 100% 100% 100%	4 10 12 38 6 10 1	
TOTAL REPAIRS & ALTERATIONS	\$816,232.20	92%	61	\$52,481.61	6%	23	\$17,025.49	2%	6	\$885,739.30	100%	90	

MARSHALL UNIVERSITY HIGHER EDUCATION REPORT CARD OF WEST VIRGINIA BUSINESSES EQUIPMENT, COMMODITIES AND SERVICES FOR FISCAL YEAR 2003 JULY 01. 2002 THROUGH JUNE 30. 2003

OUT OF STATE VENDOR WITH WEST VIRGINIA WEST VIRGINIA VENDOR OUT OF STATE VENDOR **BRANCH OFFICE** TOTALS FOR ALL VENDORS **EQUIPMENT. COMMODITY OR SERVICE** AMOUNT PCT NUMBER AMOUNT PCT NUMBER AMOUNT PCT NUMBER AMOUNT PCT NUMBER **ASSETS** 070 OFFICE & COMMUNICATIONS EQUIPMENT 173,892.00 67% 12 52,324.70 20% 7 31,635.44 12% 5 257,852.14 100% 24 071 MEDICAL EQUPMENT 0.00 0% 0 18.972.86 100% 2 0.00 0% 0 18.972.86 100% 2 072 RESEARCH & EDUCATIONAL EQUIPMENT 127.746.00 13% 6 771.686.25 81% 34 48.972.53 5% 4 948.404.78 100% 44 073 HOUSEHOLD EQUIP. & FURNISHINGS 98% 0% 0 4,189.00 2% 202,735.73 4 198,546.73 3 0.00 100% 074 BUILDING EQUIPMENT 271.445.69 82% 15 24.499.79 7% 4 36.194.63 11% 3 332.140.11 100% 22 075 VEHICLES 47.278.00 72% 2 18.389.50 28% 2 0.00 0% 0 65.667.50 100% 4 076 LIVESTOCK, FARM & CONSTRUCTION EQUIPMENT 0.00 0% 0 18,518.00 100% 0.00 0% 0 18,518.00 100% 077 BOOKS & PERIODICALS 16% 84% 0% 0 41.134.46 8 212.766.54 36 0.00 253.901.00 100% 44 078 OTHER CAPITAL EQUIPMENT 30.267.28 75% 4 2.943.14 7% 2 6.959.52 17% 3 40.169.94 100% 9 120 CONTRACTOR PAYMENTS FOR CAPITAL ASSET PROJ 5,711.20 100% 0.00 0% 0 0.00 0% 0 5,711.20 100% 1 121 PURCHASE OF MATERIALS AND SUPPLIES 0% 0 0% 0 0.00 0% 0 0% 0 0.00 0.00 0.00 122 CONSULTANT PAYMENTS FOR CAPITAL ASSET PROJE 2 225,544.79 11% 0% 0 2.051.807.67 1,826,262.88 89% 0.00 100% 3 1 143 BUILDING IMPROVEMENTS 1,157,581.85 90% 33 88,783.29 7% 9 45.957.11 4% 3 1,292,322.25 100% 45 0 144 RECLAMATION OF STATE OWNED PROPERTY 0.00 0% 0 0% 0 0.00 0% 0 0.00 0% 0.00 148 LAND IMPROVEMENTS 90% 8 4% 2 6% 270.183.35 243.732.35 11.397.00 15.054.00 1 100% 11 149 LAND PURCHASES 100.250.00 2 0% 0 0% 0 100.250.00 2 100% 0.00 0.00 100% 150 BUILDING PURCHASE OR CONSTRUCTION 200.000.00 100% 1 0.00 0% 0 0.00 0% 0 200.000.00 100% 170 COMPUTER EQUIPMENT 5,030.00 0% 2 1,790,026.95 85% 8 313,714.32 15% 5 2,108,771.27 100% 15 171 COMPUTER SOFTWARE 0.00 0% 0 172,525.60 98% 22 3,173.56 2% 2 175,699.16 100% 24 41% \$8,343,106.96 100% **TOTAL ASSETS** \$4.428.878.44 53% 99 \$3,408,378,41 130 \$505.850.11 6% 27 256 OTHER DISBURSEMENTS 086 TAX MAPPING 0.00 0% 0 0.00 0% 0 0.00 0% 0 0.00 0% 0 088 BOND SALE COSTS 2.500.00 100% 0% 0.00 0% 100% 1 0.00 0 0 2.500.00 1 2 0% 0% 089 BANK COSTS 126,185.77 100% 182.73 0.00 0 126,368.50 100% 3 094 MISCELLANEOUS LAND EXPENSE 0% 0 0% 0 0.00 0% 0 0 0.00 0.00 0.00 0% 096 OTHER INTEREST & PENALTIES 0.00 0% 0 470.23 100% 0.00 0% 0 470.23 100% 153 DEBT SERVICE (LEASES - PRINCIPAL) 0.00 0% 0 0.00 0% 0 0.00 0% 0 0.00 0% 0 154 DEBT SERVICE (LEASES - INTEREST) 0.00 0% 0 0.00 0% 0 0.00 0% 0 0.00 0% 0 156 MEDICAL SERVICE PAYMENTS 0.00 0% 0 0.00 0% 0 0.00 0% 0 0.00 0% 0 TOTAL OTHER DISBURSEMENTS 99% 3 \$652.96 1% 2 \$0.00 0% 0 \$129,338.73 100% 5 \$128,685.77 **FISCAL YEAR TOTAL** \$21.134.933.58 1.035 \$7.867.462.31 24% \$3.183.105.58 10% 125 \$32.185.501.47 100% 2.028 868

SHEPHERD COLLEGE HIGHER EDUCATION REPORT CARD OF WEST VIRGINIA BUSINESSES EQUIPMENT, COMMODITIES AND SERVICES FOR FISCAL YEAR 2003 JULY 01, 2002 THROUGH JUNE 30, 2003

EQUIPMENT, COMMODITY OR SERVICE	WEST VIRGINIA VENDOR AMOUNT PCT NUMBER			OUT OF STATE VENDOR AMOUNT PCT NUMBER			OUT OF STA WITH WES' BRANCH AMOUNT	T VIRGII OFFICE	NIA	TOTALS FOR ALL VENDORS AMOUNT PCT NUMBER			
CURRENT EXPENSE													
020 OFFICE EXPENSE 021 PRINTING & BINDING 022 RENTAL EXPENSE 023 UTILITIES 024 TELECOMMUNICATIONS 025 CONTRACTUAL & PROFESSIONAL 029 VEHICLE RENTAL 030 RENTALS (MACHINES & MISC.) 031 ASSOC. DUES & PROFESSIONAL MEMBERSHIPS 032 FIRE, AUTO, BOND & OTHER INSURANCE 033 FOOD PRODUCTS 034 CLOTHING, HOUSEHOLD & RECREATION SUPPLIES 035 ADVERTISING & PROMOTION 036 VEHICLE OPERATING EXPENSE 037 RESEARCH, EDUCATIONAL & MEDICAL SUPPLIES 038 ROUTINE MAINTENANCE CONTRACTS 039 MANUFACTURING SUPPLIES 040 MERCHANDISE FOR RESALE 042 HOSPITALITY 043 EDUCATIONAL TRAINING (STIPENDS) 045 FARM EXPENSE 046 SUBSISTENCE 051 MISCELLANEOUS 052 TRAINING & DEVELOPMENT 053 POSTAL & FREIGHT 054 COMPUTER SUPPLIES	7,630.94 47,804.02 195,135.00 221,409.37 629.75 217,777.74 61,814.94 67.84 11,730.00 363.57 0.00 56,166.76 22,804.43 1,938.41 16,077.07 6,520.00 0.00 22,035.69 1,653.62 0.00 0.00 35,132.11 0.00 30,515.02 1,200.00	2% 21% 100% 15% 0% 23% 2% 0% 23% 2% 0% 15% 17% 3% 4% 0% 1% 0% 0% 1%	11 13 5 2 1 268 3 1 11 2 0 9 32 9 21 1 0 0 0 35 0 0 0 0 0 0 0 0 0 0 0 0 0 0 0	27,017.13 148,985.64 0.00 0.00 8,767.52 444,973.07 3,465.70 9,115.00 37,560.46 11,787.00 0.00 40,522.50 29,049.81 14,118.74 177,368.93 54,011.11 0.00 2,110,618.63 4,076.33 0.00 0.00 0.00 0.00 0.00 0.00 0.00	8% 66% 0% 0% 2% 47% 55% 15% 74% 65% 36% 0% 35% 36% 0% 89% 89% 89% 61% 588%	21 8 0 0 4 204 3 6 54 1 0 21 65 3 137 9 0 100 6 0 0 0 100 100 100 100 100 100 1	323,695.58 30,279.92 240.00 1,227,378.45 464,629.91 286,210.42 1,907.25 53,137.73 1,593.00 6,019.19 0.00 267,706.53 80,291.75 43,896.53 312,327.44 87,561.44 0.00 238,542.91 46,880.15 0.00 0.00 0.00 0.00 0.3576.82 0.00 33,959.95 62,743.27	59% 0% 10% 89% 0% 0% 60% 60% 21% 41%	1 1 1 4 8 7 1 1 1 1 0 1 1 1 1 3 2 0 4 1 0 0 0 0 0 0 0 0 0 0 0 0 0 0 0 0 0	358,343.65 227,069.58 195,375.00 1,448,787.82 474,027.18 948,961.23 67,187.89 62,320.57 50,883.46 18,169.76 0.00 364,395.79 132,145.99 59,953.68 505,773.44 148,092.55 0.00 2,371,197.23 52,610.10 0.00 0.00 171,480.16 0.00 164,870.85 153,990.59	100% 100% 100% 100% 100% 100% 100% 100%	33 22 6 6 6 13 479 7 8 66 4 0 31 98 13 161 12 0 115 19 0 0 0 0 19 19 0 0 0 0 0 0 0 0 0 0 0	
056 ATTORNEY LEGAL SERVICE PAYMENTS 057 ATTORNEY REIMBURSABLE EXPENSES	0.00	0% 0%	0	2,215.00 64.50	100% 100%	1	0.00	0% 0%	0	2,215.00 64.50	100% 100%	2 1	
058 MISCELLANEOUS EQUIPMENT PURCHASES	279,939.55	66%	7	88,575.42	21%	15	58,398.36	14%	1	426,913.33	100%	23	
TOTAL CURRENT EXPENSE REPAIRS & ALTERATIONS	\$1,238,345.83	15%	460	\$3,435,506.92	41%	717	\$3,730,976.60	44%	47	\$8,404,829.35	100%	1,224	
061 OFFICE & COMMUNICATIONS EQUIP. REPAIRS 062 RESEARCH, EDUCATION & MED. EQUIP. REPAIRS 063 BUILDING & HOUSEHOLD EQUIP. REPAIRS 064 ROUTINE MAINTENANCE OF BUILDINGS 065 VEHICLE REPAIRS 066 ROUTINE MAINTENANCE OF GROUNDS 067 FARM & CONSTRUCTION EQUIP. REPAIRS 068 OTHER REPAIRS & ALTERATIONS	512.30 2,625.34 52.50 12,409.48 0.00 3,455.00 0.00	6% 6% 0% 1% 0% 2% 0%	2 8 1 4 0 2 0 0	3,342.00 17,417.85 67.00 532,953.03 0.00 129,146.52 0.00 3,734.96	42% 42% 0% 58% 0% 78% 0% 17%	2 9 1 13 0 4 0 2	4,156.97 21,772.45 19,129.16 372,355.83 5,712.58 33,132.68 1,955.87 18,568.89	99% 41% 100% 20% 100% 83%	1 1 1 6 1 1 1	8,011.27 41,815.64 19,248.66 917,718.34 5,712.58 165,734.20 1,955.87 22,303.85	100% 100% 100% 100% 100% 100% 100%	5 18 3 23 1 7 1 3	
TOTAL REPAIRS & ALTERATIONS	\$19,054.62	2%	17	\$686,661.36	58%	31	\$476,784.43	40%	13	\$1,182,500.41	100%	61	

SHEPHERD COLLEGE HIGHER EDUCATION REPORT CARD OF WEST VIRGINIA BUSINESSES EQUIPMENT, COMMODITIES AND SERVICES FOR FISCAL YEAR 2003 JULY 01. 2002 THROUGH JUNE 30. 2003

OUT OF STATE VENDOR WITH WEST VIRGINIA WEST VIRGINIA VENDOR OUT OF STATE VENDOR **BRANCH OFFICE** TOTALS FOR ALL VENDORS **EQUIPMENT. COMMODITY OR SERVICE** AMOUNT PCT NUMBER AMOUNT PCT NUMBER AMOUNT PCT NUMBER AMOUNT PCT NUMBER **ASSETS** 070 OFFICE & COMMUNICATIONS EQUIPMENT 277,888.43 86% 23,420.68 7% 5 20,010.00 6% 321,319.11 100% 1 071 MEDICAL EQUPMENT 0.00 0% 0 16.932.71 100% 3 0.00 0% 0 16.932.71 100% 3 072 RESEARCH & EDUCATIONAL EQUIPMENT 7.149.95 4% 2 188.587.42 96% 20 1.515.00 1% 1 197.252.37 100% 23 073 HOUSEHOLD EQUIP. & FURNISHINGS 8,388.16 19% 2 33.204.00 77% 6 1,644.16 4% 43.236.32 9 100% 074 BUILDING EQUIPMENT 0.00 0% 0 401.934.70 97% 8 12.825.30 3% 2 414.760.00 100% 10 075 VEHICLES 0.00 0% 0 0% 0 0.00 0% 0 0% 0 0.00 0.00 076 LIVESTOCK, FARM & CONSTRUCTION EQUIPMENT 58% 52,382.00 1 37,732.00 42% 3 0.00 0% 0 90,114.00 100% 4 077 BOOKS & PERIODICALS 0% 234,641.36 89% 25 28.203.93 11% 262,866.91 27 21.62 1 1 100% 078 OTHER CAPITAL EQUIPMENT 7.257.20 13% 1 47.583.16 83% 8 2.500.00 4% 1 57.340.36 100% 10 120 CONTRACTOR PAYMENTS FOR CAPITAL ASSET PROJ 0% 0 329,278.98 100% 0.00 0% 0 329,278.98 100% 4 0.00 4 121 PURCHASE OF MATERIALS AND SUPPLIES 0.00 0% 0 0% 0 0.00 0% 0 0% 0 0.00 0.00 122 CONSULTANT PAYMENTS FOR CAPITAL ASSET PROJE 13% 2 87% 0% 0 480,831.24 6 0.00 551,950.50 100% 8 71.119.26 143 BUILDING IMPROVEMENTS 0% 0 91% 8 206,893.64 9% 2 2,367,911.77 100% 10 0.00 2,161,018.13 144 RECLAMATION OF STATE OWNED PROPERTY 0.00 0% 0 0% 0 0.00 0% 0 0.00 0% 0 0.00 148 LAND IMPROVEMENTS 0% 0 0% 0 0.00 127.023.29 100% 0.00 127.023.29 100% 149 LAND PURCHASES 0% 0 0% 0 0% 0 0 0.00 0.00 0.00 0.00 0% 150 BUILDING PURCHASE OR CONSTRUCTION 415.519.50 17% 1 2.005.352.37 83% 2 0.00 0% 0 2.420.871.87 100% 3 170 COMPUTER EQUIPMENT 0.00 0% 0 697,412.42 100% 17 3,127.00 0% 2 700,539.42 100% 19 0% 9 171 COMPUTER SOFTWARE 0.00 0 56,070.00 97% 8 1,540.00 3% 1 57,610.00 100% **TOTAL ASSETS** \$839.726.12 11% 11 \$6.841.022.46 86% 124 \$278.259.03 3% 12 \$7.959.007.61 100% 147 OTHER DISBURSEMENTS 086 TAX MAPPING 0.00 0% 0 0.00 0% 0 0.00 0% 0 0.00 0% 0 088 BOND SALE COSTS 45.500.00 76% 24% 2 60.000.00 100% 5 3 14.500.00 0.00 0% 0 0% 0 0 089 BANK COSTS 0.00 0.00 0% 62.806.87 100% 1 62.806.87 100% 1 094 MISCELLANEOUS LAND EXPENSE 0% 0 0% 0 0 0 0.00 0.00 0.00 0% 0.00 0% 096 OTHER INTEREST & PENALTIES 0.00 0% 0 0.00 0% 0 0.00 0% 0 0.00 0% 0 153 DEBT SERVICE (LEASES - PRINCIPAL) 0.00 0% 0 0.00 0% 0 0.00 0% 0 0.00 0% 0 154 DEBT SERVICE (LEASES - INTEREST) 0.00 0% 0 0.00 0% 0 0.00 0% 0 0.00 0% 0 156 MEDICAL SERVICE PAYMENTS 0.00 0% 0 0.00 0% 0 0.00 0% 0 0.00 0% 0 TOTAL OTHER DISBURSEMENTS \$45,500.00 37% 3 \$14,500.00 12% 2 \$62,806.87 51% \$122,806.87 100% 6 1 **FISCAL YEAR TOTAL** \$2.142.626.57 12% 491 \$10.977.690.74 62% \$4.548.826.93 26% 73 \$17.669.144.24 100% 1.438

SOUTHERN WEST VIRGINIA COMMUNITY & TECHNICAL COLLEGE HIGHER EDUCATION REPORT CARD OF WEST VIRGINIA BUSINESSES EQUIPMENT, COMMODITIES AND SERVICES FOR FISCAL YEAR 2003 JULY 01, 2002 THROUGH JUNE 30, 2003

EQUIPMENT, COMMODITY OR SERVICE	WEST VIRGINIA VENDOR AMOUNT PCT NUMBER			OUT OF STATE VENDOR AMOUNT PCT NUMBER			OUT OF STA WITH WEST BRANCH AMOUNT	T VIRGIN	NIA	TOTALS FOR ALL VENDORS AMOUNT PCT NUMBER			
CURRENT EXPENSE													
020 OFFICE EXPENSE 021 PRINTING & BINDING 022 RENTAL EXPENSE 023 UTILITIES 024 TELECOMMUNICATIONS 025 CONTRACTUAL & PROFESSIONAL 029 VEHICLE RENTAL 030 RENTALS (MACHINES & MISC.) 031 ASSOC. DUES & PROFESSIONAL MEMBERSHIPS 032 FIRE, AUTO, BOND & OTHER INSURANCE 033 FOOD PRODUCTS 034 CLOTHING, HOUSEHOLD & RECREATION SUPPLIES 035 ADVERTISING & PROMOTION 036 VEHICLE OPERATING EXPENSE 037 RESEARCH, EDUCATIONAL & MEDICAL SUPPLIES 038 ROUTINE MAINTENANCE CONTRACTS 039 MANUFACTURING SUPPLIES 040 MERCHANDISE FOR RESALE 042 HOSPITALITY 043 EDUCATIONAL TRAINING (STIPENDS) 045 FARM EXPENSE 046 SUBSISTENCE 051 MISCELLANEOUS 052 TRAINING & DEVELOPMENT 053 POSTAL & FREIGHT 054 COMPUTER SUPPLIES	4,197.77 27,984.95 19,897.00 27,229.70 2,071.11 938,139.74 1,393.99 6.00 12,095.00 0.00 3,500.78 39,482.10 3,818.91 6,409.95 5,051.33 0.00 5,087.93 23,709.12 0.00 0.00 196,722.96 0.00 3,750.00 8,638.33 56,780.17	4% 65% 97% 12% 1% 92% 0% 0% 28% 0% 43% 23% 5% 0% 45% 0% 45% 0% 82% 0% 82% 0% 82% 100%	31 6 13 8 15 79 2 1 24 0 0 12 35 12 20 3 0 7 40 0 0 0 0 12 12 12 12 12 12 12 12 12 12 12 12 12	96,062.38 14,592.82 565.00 198,642.16 153,907.66 79,793.14 12,228.66 59,932.22 30,343.00 0.00 32,089.00 49,259.15 12,432.06 128,396.55 22,241.14 0.00 810,287.15 28,987.41 0.00 0.00 43,761.96 0.00 92,876.23 0.00 0.00	96% 34% 3% 88% 71% 90% 88% 71% 0% 54% 77% 95% 62% 62% 60% 99% 55% 0% 99% 55% 0% 18% 0% 20% 91%	21 6 2 3 4 16 3 6 30 0 0 2 19 4 45 6 0 0 26 3 0 0 0 0 0 0 0 0 0 0 0 0 0 0 0 0 0 0	0.00 508.30 0.00 61.95 61,702.41 0.00 0.00 7,785.50 75.00 0.00 2,038.50 0.00 885.80 8,510.00 0.00 118.73 0.00 0.00 93.56 0.00 34,316.00 0.00 0.00	0% 1% 0% 0% 28% 0% 0% 11% 0% 0% 0% 24% 0% 0% 0% 0% 0% 0% 0% 0% 0% 0% 0% 0% 0%	0 1 0 1 1 6 0 0 0 1 1 1 0 0 0 1 1 0 0 0 1 0 0 0 0	100,260.15 43,086.07 20,462.00 225,933.81 217,681.18 1,017,932.88 13,622.65 67,723.72 42,513.00 0.00 35,589.78 90,779.75 16,250.97 135,692.30 35,802.47 0.00 815,375.08 52,815.26 0.00 0.00 240,578.48 0.00 47,362.00 101,514.56 56,780.17	100%	52 13 15 12 25 95 5 8 55 0 0 14 56 16 66 10 0 33 44 0 0 0 80 0 20 47 1	
057 ATTORNET REIMBURSABLE EXPENSES 058 MISCELLANEOUS EQUIPMENT PURCHASES	68,745.24	62%	16	65,327.42	37%	10	0.00	0%	0	134,072.66	100%	26	
TOTAL CURRENT EXPENSE	\$1,454,907.59	41%	414	\$1,941,021.11	55%	262	\$116,095.75	3%	18	\$3,512,024.45	100%	694	
REPAIRS & ALTERATIONS													
061 OFFICE & COMMUNICATIONS EQUIP. REPAIRS 062 RESEARCH, EDUCATION & MED. EQUIP. REPAIRS 063 BUILDING & HOUSEHOLD EQUIP. REPAIRS 064 ROUTINE MAINTENANCE OF BUILDINGS 065 VEHICLE REPAIRS 066 ROUTINE MAINTENANCE OF GROUNDS 067 FARM & CONSTRUCTION EQUIP. REPAIRS 068 OTHER REPAIRS & ALTERATIONS	784.95 0.00 49,020.45 7,796.50 1,730.67 6,696.71 0.00 0.00	64% 0% 46% 43% 43% 60% 0%	2 0 6 2 2 3 0	441.47 1,001.00 57,565.68 9,941.13 2,294.19 4,513.02 19.24 0.00	36% 100% 54% 55% 57% 40% 100% 0%	1 1 2 1 1 2 1 0	0.00 0.00 272.86 390.87 0.00 0.00 0.00	0% 0% 0% 2% 0% 0%	0 0 1 1 0 0 0	1,226.42 1,001.00 106,858.99 18,128.50 4,024.86 11,209.73 19.24 0.00	100% 100% 100% 100% 100% 100% 100%	3 1 9 4 3 5 1 0	
TOTAL REPAIRS & ALTERATIONS	\$66,029.28	46%	15	\$75,775.73	53%	9	\$663.73	0%	2	\$142,468.74	100%	26	

SOUTHERN WEST VIRGINIA COMMUNITY & TECHNICAL COLLEGE HIGHER EDUCATION REPORT CARD OF WEST VIRGINIA BUSINESSES EQUIPMENT, COMMODITIES AND SERVICES FOR FISCAL YEAR 2003 JULY 01, 2002 THROUGH JUNE 30, 2003

EQUIPMENT, COMMODITY OR SERVICE ASSETS	WEST VIRGIN AMOUNT	PCT	NUMBER	OUT OF STA AMOUNT	PCT N	NUMBER _		VIRGIN OFFICE PCT N	NIA : : !UMBER	TOTALS FOR A AMOUNT	PCT	NUMBER
070 OFFICE & COMMUNICATIONS EQUIPMENT 071 MEDICAL EQUPMENT	17,681.84 0.00	69% 0%	3 0	8,100.42 0.00	31% 0%	2 0	0.00 0.00	0% 0%	0 0	25,782.26 0.00	100% 0%	5 0
072 RESEARCH & EDUCATIONAL EQUIPMENT	14.495.00	10%	2	127.929.67	90%	11	0.00	0%	0	142.424.67	100%	13
073 HOUSEHOLD EQUIP. & FURNISHINGS	5,066.84	74%	1	1,806.87	26%	1	0.00	0%	Ō	6,873.71	100%	2
074 BUILDING EQUIPMENT	0.00	0%	0	0.00	0%	0	0.00	0%	0	0.00	0%	0
075 VEHICLES	0.00	0%	0	0.00	0%	0	0.00	0%	0	0.00	0%	0
076 LIVESTOCK, FARM & CONSTRUCTION EQUIPMENT 077 BOOKS & PERIODICALS	0.00 140.00	0% 0%	0 1	0.00 29,723.73	0% 100%	0 14	0.00 0.00	0% 0%	0 0	0.00 29,863.73	0% 100%	0 15
078 OTHER CAPITAL EQUIPMENT	1.819.59	80%	1	465.43	20%	14	0.00	0%	0	29,603.73	100%	2
120 CONTRACTOR PAYMENTS FOR CAPITAL ASSET PROJ	0.00	0%	Ó	0.00	0%	0	0.00	0%	0	0.00	0%	0
121 PURCHASE OF MATERIALS AND SUPPLIES	0.00	0%	Ō	0.00	0%	Ö	0.00	0%	Ö	0.00	0%	Ō
122 CONSULTANT PAYMENTS FOR CAPITAL ASSET PROJE	0.00	0%	0	0.00	0%	0	0.00	0%	0	0.00	0%	0
143 BUILDING IMPROVEMENTS	0.00	0%	0 0	0.00	0%	0	0.00	0%	0	0.00	0%	0
144 RECLAMATION OF STATE OWNED PROPERTY 148 LAND IMPROVEMENTS	0.00	0% 0%	0 0	0.00	0% 100%	0 1	0.00	0% 0%	0	0.00	0% 100%	0
148 LAND IMPROVEMENTS 149 LAND PURCHASES	0.00 0.00	0% 0%	0	219.84 0.00	0%	0	0.00 0.00	0% 0%	0	219.84 0.00	0%	0
150 BUILDING PURCHASE OR CONSTRUCTION	0.00	0%	0	0.00	0%	0	0.00	0%	0	0.00	0%	0
170 COMPUTER EQUIPMENT	2,225.00	1%	ĭ	159,318.66	99%	7	0.00	0%	Ő	161,543.66	100%	8
171 COMPUTER SOFTWARE	1,895.00	2%	1	107,470.99	98%	10	0.00	0%	0	109,365.99	100%	11
TOTAL ASSETS	\$43,323.27	9%	10	\$435,035.61	91%	47	\$0.00	0%	0	\$478,358.88	100%	57
OTHER DISBURSEMENTS												
086 TAX MAPPING	0.00	0%	0	0.00	0%	0	0.00	0%	0	0.00	0%	0
088 BOND SALE COSTS 089 BANK COSTS	0.00 0.00	0% 0%	0 0	0.00 5.022.43	0%	0	0.00 0.00	0%	0	0.00 5.022.43	0% 100%	0
094 MISCELLANEOUS LAND EXPENSE	0.00	0%	0	5,022.43	100% 0%	0	0.00	0% 0%	0	5,022.43	0%	0
096 OTHER INTEREST & PENALTIES	0.00	0%	0	1.724.70	100%	1	0.00	0%	0	1.724.70	100%	1
153 DEBT SERVICE (LEASES - PRINCIPAL)	0.00	0%	Ö	0.00	0%	0	0.00	0%	Ö	0.00	0%	0
154 DEBT SERVICE (LEASES - INTEREST)	0.00	0%	0	0.00	0%	0	0.00	0%	0	0.00	0%	0
156 MEDICAL SERVICE PAYMENTS	0.00	0%	0	0.00	0%	0	0.00	0%	0	0.00	0%	0
TOTAL OTHER DISBURSEMENTS	\$0.00	0%	0	\$6,747.13	100%	2	\$0.00	0%	0	\$6,747.13	100%	2
FISCAL YEAR TOTAL	\$1,564,260.14	38%	439	\$2,458,579.58	59%	320	\$116,759.48	3%	20	\$4,139,599.20	100%	779

WEST LIBERTY STATE COLLEGE HIGHER EDUCATION REPORT CARD OF WEST VIRGINIA BUSINESSES EQUIPMENT, COMMODITIES AND SERVICES FOR FISCAL YEAR 2003 JULY 01, 2002 THROUGH JUNE 30, 2003

EQUIPMENT, COMMODITY OR SERVICE	WEST VIRGINIA VENDOR AMOUNT PCT NUMBER			OUT OF STATE VENDOR AMOUNT PCT NUMBER			OUT OF STAT WITH WEST BRANCH AMOUNT	VIRGIN	IIA	TOTALS FOR ALL VENDORS AMOUNT PCT NUMBER			
CURRENT EXPENSE													
020 OFFICE EXPENSE 021 PRINTING & BINDING 022 RENTAL EXPENSE 023 UTILITIES 024 TELECOMMUNICATIONS 025 CONTRACTUAL & PROFESSIONAL 029 VEHICLE RENTAL 030 RENTALS (MACHINES & MISC.) 031 ASSOC. DUES & PROFESSIONAL MEMBERSHIPS 032 FIRE, AUTO, BOND & OTHER INSURANCE 033 FOOD PRODUCTS 034 CLOTHING, HOUSEHOLD & RECREATION SUPPLIES 035 ADVERTISING & PROMOTION 036 VEHICLE OPERATING EXPENSE 037 RESEARCH, EDUCATIONAL & MEDICAL SUPPLIES 038 ROUTINE MAINTENANCE CONTRACTS 039 MANUFACTURING SUPPLIES 040 MERCHANDISE FOR RESALE 042 HOSPITALITY 043 EDUCATIONAL TRAINING (STIPENDS) 045 FARM EXPENSE 046 SUBSISTENCE 051 MISCELLANEOUS 052 TRAINING & DEVELOPMENT 053 POSTAL & FREIGHT 054 COMPUTER SUPPLIES	3,216.47 2,338.47 6,972.11 23,747.09 1,598.78 1,117,921.81 18,658.39 27,510.92 11,502.33 320.00 0.00 23,148.61 12,015.68 19,362.76 4,946.59 0.00 0.00 6,259.92 7,717.88 0.00 0.00 15,569.61 0.00 22,607.54 0.00 1,681.08	0% 7% 93% 2% 0% 34% 80% 27% 23% 1% 0% 42% 63% 30% 0% 10% 40% 0% 62% 0% 37% 0% 100%	11 5 7 2 5 652 4 6 7 1 0 7 13 4 9 0 0 1 15 0 0 7 0 1 0 0 0 1 0 0 0 0 0 0 0 0 0 0 0	1,083,581.93 32,812.23 550.00 1,137,459.32 328,381.56 2,175,877.59 4,800.00 74,876.65 38,129.47 25,625.00 0.00 31,816.62 25,668.29 11,223.64 11,437.51 49,055.57 0.00 0.58,890.79 11,714.95 0.00 0.00 9,702.58 0.00 38,186.93 1,309.00 0.00	100% 93% 7% 98% 100% 66% 20% 73% 77% 99% 0% 58% 68% 37% 70% 100% 90% 60% 0% 0% 0% 0% 0% 0% 100%	13 4 1 6 9 180 2 6 40 1 0 9 30 4 7 6 0 0 14 7 0 0 0 0 15 0 0 0 0 0 0 0 0 0 0 0 0 0 0	0.00 0.00 0.00 0.00 0.00 0.00 0.00 0.0	0% 0% 0% 0% 0% 0% 0% 0% 0% 0% 0% 0% 0% 0		1,086,798.40 35,150.70 7,522.11 1,161,206.41 329,980.34 3,293,799.40 23,458.39 102,387.57 49,631.80 25,945.00 0.00 54,965.23 37,673.97 30,586.40 16,384.10 49,055.57 0.00 65,150.71 19,432.83 0.00 0.00 25,272.19 0.00 60,794.47 1,309.00 1,681.08	100% 100% 100% 100% 100% 100% 100% 100%	24 9 8 8 14 832 6 12 47 2 0 16 43 8 16 6 0 15 22 0 0 36 0 11 22 0 0 0 15 16 17 17 18 18 18 18 18 18 18 18 18 18	
057 ATTORNEY REIMBURSABLE EXPENSES 058 MISCELLANEOUS EQUIPMENT PURCHASES	320.21 2,646.29	100%	1 3	0.00 128,563.21	0% 98%	0 17	0.00 0.00	0% 0%	0 0	320.21 131,209.50	100% 100%	1 20	
TOTAL CURRENT EXPENSE	\$1,330,062.54	20%	782	\$5,279,652.84	80%	377	\$0.00	0%	0	\$6,609,715.38	100%	1,159	
REPAIRS & ALTERATIONS													
061 OFFICE & COMMUNICATIONS EQUIP. REPAIRS 062 RESEARCH, EDUCATION & MED. EQUIP. REPAIRS 063 BUILDING & HOUSEHOLD EQUIP. REPAIRS 064 ROUTINE MAINTENANCE OF BUILDINGS 065 VEHICLE REPAIRS 066 ROUTINE MAINTENANCE OF GROUNDS 067 FARM & CONSTRUCTION EQUIP. REPAIRS 068 OTHER REPAIRS & ALTERATIONS	71,238.84 7,550.34 12,831.81 143,379.19 1,393.07 9,608.30 0.00 89.61	91% 74% 72% 97% 63% 23% 0% 1%	5 3 2 8 2 4 0 1	6,865.45 2,629.38 4,980.02 4,630.00 806.63 32,724.11 0.00 5,986.90	9% 26% 28% 3% 37% 77% 0% 99%	7 3 2 2 1 2 0 3	0.00 0.00 0.00 0.00 0.00 0.00 0.00	0% 0% 0% 0% 0% 0% 0%	0 0 0 0 0 0	78,104.29 10,179.72 17,811.83 148,009.19 2,199.70 42,332.41 0.00 6,076.51	100% 100% 100% 100% 100% 100% 0% 100%	12 6 4 10 3 6 0 4	
TOTAL REPAIRS & ALTERATIONS	\$246,091.16	81%	25	\$58,622.49	19%	20	\$0.00	0%	0	\$304,713.65	100%	45	

WEST LIBERTY STATE COLLEGE HIGHER EDUCATION REPORT CARD OF WEST VIRGINIA BUSINESSES EQUIPMENT, COMMODITIES AND SERVICES FOR FISCAL YEAR 2003 JULY 01, 2002 THROUGH JUNE 30, 2003

							OUT OF STA WITH WES					
EQUIDMENT COMMODITY OF CERVICE	WEST VIRGIN			OUT OF STA			BRANCH			TOTALS FOR A		
EQUIPMENT, COMMODITY OR SERVICE	AMOUNT	PCT N	<u>IUMBER</u>	AMOUNT	PCIN	NUMBER _	AMOUNT	PCT N	<u>UMBER</u>	AMOUNT	PCT	NUMBER
ASSETS												
070 OFFICE & COMMUNICATIONS EQUIPMENT	0.00	0%	0	2,992.95	100%	2	0.00	0%	0	2,992.95	100%	2
071 MEDICAL EQUPMENT	0.00	0%	0	0.00	0%	0	0.00	0%	0	0.00	0%	0
072 RESEARCH & EDUCATIONAL EQUIPMENT	16,400.00	24%	1	52,685.63	76%	7	0.00	0%	0	69,085.63	100%	8
073 HOUSEHOLD EQUIP. & FURNISHINGS	0.00	0%	0 1	4,239.87	100%	1 0	0.00	0%	0 0	4,239.87	100% 100%	1
074 BUILDING EQUIPMENT 075 VEHICLES	5,305.00 0.00	100% 100%	0	0.00 22.013.01	0% 100%	0	0.00 0.00	0% 0%	0	5,305.00 22.013.01	100%	1
076 LIVESTOCK, FARM & CONSTRUCTION EQUIPMENT	4.925.00	100%	1	0.00	0%	0	0.00	0%	0	4,925.00	100%	1
077 BOOKS & PERIODICALS	0.00	0%	Ó	54.362.60	100%	7	0.00	0%	0	54.362.60	100%	7
078 OTHER CAPITAL EQUIPMENT	0.00	0%	0	7,021.54	100%	1	0.00	0%	0	7,021.54		1
120 CONTRACTOR PAYMENTS FOR CAPITAL ASSET PROJ	0.00	0%	ŏ	0.00	0%	Ö	0.00	0%	ŏ	0.00	0%	ò
121 PURCHASE OF MATERIALS AND SUPPLIES	0.00	0%	0	0.00	0%	0	0.00	0%	0	0.00	0%	0
122 CONSULTANT PAYMENTS FOR CAPITAL ASSET PROJE	0.00	0%	0	96,044.14	100%	2	0.00	0%	0	96,044.14	100%	2
143 BUILDING IMPROVEMENTS	277,063.78	70%	4	121,362.28	30%	2	0.00	0%	0	398,426.06	100%	6
144 RECLAMATION OF STATE OWNED PROPERTY	0.00	0%	0	0.00	0%	0	0.00	0%	0	0.00	0%	0
148 LAND IMPROVEMENTS	7,790.00	47%	2	8,777.00	53%	1	0.00	0%	0	16,567.00	100%	3
149 LAND PURCHASES	0.00	0%	0	0.00	0%	0	0.00	0%	0	0.00	0%	0
150 BUILDING PURCHASE OR CONSTRUCTION 170 COMPUTER EQUIPMENT	0.00 8,200.00	0% 16%	0 1	0.00 42,714.15	0% 84%	0 3	0.00 0.00	0% 0%	0 0	0.00 50,914.15	0% 100%	0 4
171 COMPUTER EQUIPMENT 171 COMPUTER SOFTWARE	1,500.00	11%	1	12.352.42	89%	3	0.00	0%	0	13,852.42	100%	4
1/1 COMPUTER SOFTWARE	1,500.00	1170	1	12,302.42	0970	3	0.00	0 70	U	13,032.42	100%	4
TOTAL ASSETS	\$321,183.78	43%	11	\$424,565.59	57%	30	\$0.00	0%	0	\$745,749.37	100%	41
OTHER DISBURSEMENTS												
086 TAX MAPPING	0.00	0%	0	0.00	0%	0	0.00	0%	0	0.00	0%	0
088 BOND SALE COSTS	0.00	0%	0	0.00	0%	0	0.00	0%	0	0.00	0%	0
089 BANK COSTS	22,027.50	100%	1	0.00	0%	0	0.00	0%	0	22,027.50	100%	1
094 MISCELLANEOUS LAND EXPENSE	0.00	0%	0	0.00	0%	0	0.00	0%	0	0.00	0%	0
096 OTHER INTEREST & PENALTIES	0.00	0%	0	0.00	0%	0	0.00	0%	0	0.00	0%	0
153 DEBT SERVICE (LEASES - PRINCIPAL)	0.00	0%	0	0.00	0%	0	0.00	0%	0	0.00	0%	0
154 DEBT SERVICE (LEASES - INTEREST)	0.00	0%	0	0.00	0%	0	0.00	0%	0	0.00	0%	0
156 MEDICAL SERVICE PAYMENTS	0.00	0%	0	0.00	0%	0	0.00	0%	0	0.00	0%	0
TOTAL OTHER DISBURSEMENTS	\$22,027.50	100%	1	\$0.00	0%	0	\$0.00	0%	0	\$22,027.50	100%	1
FISCAL YEAR TOTAL	\$1,919,364.98	25%	819	\$5,762,840.92	75%	427	\$0.00	0%	0	\$7,682,205.90	100%	1,246

Note: This report was generated by WVFIMS, the State's Financial Information System. WVFIMS does not recognize the Out-of-State Vendor with West Virginia Branch Office parameter, so vendors in this category are included in the Out-of-State Vendor columns.

WEST VIRGINIA NORTHERN COMMUNITY COLLEGE HIGHER EDUCATION REPORT CARD OF WEST VIRGINIA BUSINESSES EQUIPMENT, COMMODITIES AND SERVICES FOR FISCAL YEAR 2003 JULY 01, 2002 THROUGH JUNE 30, 2003

EQUIPMENT, COMMODITY OR SERVICE	WEST VIRGINIA VENDOR AMOUNT PCT NUMBER			OUT OF STA AMOUNT		OOR NUMBER	OUT OF STA WITH WEST BRANCH AMOUNT	VIRGINIA		TOTALS FOR A AMOUNT		ORS IUMBER
CURRENT EXPENSE												
020 OFFICE EXPENSE 021 PRINTING & BINDING 022 RENTAL EXPENSE 023 UTILITIES 024 TELECOMMUNICATIONS 025 CONTRACTUAL & PROFESSIONAL 029 VEHICLE RENTAL 030 RENTALS (MACHINES & MISC.) 031 ASSOC. DUES & PROFESSIONAL MEMBERSHIPS 032 FIRE, AUTO, BOND & OTHER INSURANCE 033 FOOD PRODUCTS 034 CLOTHING, HOUSEHOLD & RECREATION SUPPLIES 035 ADVERTISING & PROMOTION 036 VEHICLE OPERATING EXPENSE 037 RESEARCH, EDUCATIONAL & MEDICAL SUPPLIES 038 ROUTINE MAINTENANCE CONTRACTS 039 MANUFACTURING SUPPLIES 040 MERCHANDISE FOR RESALE 042 HOSPITALITY 043 EDUCATIONAL TRAINING (STIPENDS) 045 FARM EXPENSE 046 SUBSISTENCE 051 MISCELLANEOUS 052 TRAINING & DEVELOPMENT 053 POSTAL & FREIGHT 054 COMPUTER SUPPLIES 056 ATTORNEY REIMBURSABLE EXPENSES	8,203.50 24,053.74 46,845.43 46,750.37 0.00 257,596.03 2,142.67 0.00 1,229.00 0.00 5,390.80 63,205.92 397.19 25,440.36 0.00 0.00 6,326.83 0.00 0.00 4,721.12 0.00 43,785.43 411.35 0.00	16% 90% 100% 19% 0% 65% 24% 0% 11% 0% 16% 59% 15% 0% 0% 0% 0% 0% 0% 0% 0% 0% 0% 0%	11 5 8 6 0 44 5 0 10 0 0 12 23 4 6 0 0 0 21 0 0 0	44,501.20 2,807.76 0.00 197,316.76 218,333.51 136,057.04 6,889.84 140,482.92 9,772.00 0.00 28,307.70 44,370.03 2,313.11 297,700.78 12,608.50 0.00 581.26 7,782.73 0.00 0.00 24,445.00 1,999.39 20,125.65 0.00 750.00	84% 10% 0% 81% 100% 35% 76% 100% 89% 0% 41% 85% 100% 55% 0% 0% 44% 98% 0% 44% 98%	11 20 6 11 23 1 2 9 0 0 4 17 4 16 4 0 0 0 0 11 0 0 0 0 0 11 0 0 0 0 0 0 0	0.00 0.00 0.00 0.00 0.00 0.00 0.00 0.0	0% 0% 0% 0% 0% 0% 0% 0% 0% 0% 0% 0% 0% 0	0 0 0 0 0 0 0 0 0 0 0 0 0 0 0 0 0 0 0	52,704.70 26,861.50 46,845.43 244,067.13 218,333.51 393,653.07 9,032.51 140,482.92 11,001.00 0.00 33,698.50 107,575.95 2,710.30 323,141.14 12,608.50 0.00 581.26 14,109.56 0.00 0.00 29,166.14 0.00 45,784.82 20,537.00 0.00 750.00	100% 100% 100% 100% 100% 100% 100% 100%	22 7 8 12 11 67 6 2 19 0 16 40 8 22 4 0 2 23 0 0 0 10 6 10 10 10 10 10 10 10 10 10 10
057 ATTORNEY REIMBURSABLE EXPENSES 058 MISCELLANEOUS EQUIPMENT PURCHASES	0.00 11,329.00	0% 15%	0 2	750.00 63,524.52	100% 85%	1 6	0.00 0.00	0% 0%	0	750.00 74,853.52	100% 100%	1 8
TOTAL CURRENT EXPENSE	\$547,828.74	30%	183	\$1,260,669.72	70%	141	\$0.00	0%	0	\$1,808,498.46	100%	324
REPAIRS & ALTERATIONS												
061 OFFICE & COMMUNICATIONS EQUIP. REPAIRS 062 RESEARCH, EDUCATION & MED. EQUIP. REPAIRS 063 BUILDING & HOUSEHOLD EQUIP. REPAIRS 064 ROUTINE MAINTENANCE OF BUILDINGS 065 VEHICLE REPAIRS 066 ROUTINE MAINTENANCE OF GROUNDS 067 FARM & CONSTRUCTION EQUIP. REPAIRS 068 OTHER REPAIRS & ALTERATIONS	2,547.50 1,061.08 11,729.74 29,269.09 2,615.31 0.00 0.00	86% 42% 73% 73% 68% 0% 0%	6 2 4 9 3 0 0	399.16 1,474.83 4,365.43 10,843.74 1,230.36 0.00 0.00	14% 58% 27% 27% 32% 0% 0%	2 3 2 6 1 0 0	0.00 0.00 0.00 0.00 0.00 0.00 0.00	0% 0% 0% 0% 0% 0% 0%	0 0 0 0 0	2,946,66 2,535,91 16,095.17 40,112.83 3,845.67 0.00 0.00	100% 100% 100% 100% 100% 0% 0%	8 5 6 15 4 0 0
TOTAL REPAIRS & ALTERATIONS	\$47,222.72	72%	24	\$18,313.52	28%	14	\$0.00	0%	0	\$65,536.24	100%	38

WEST VIRGINIA NORTHERN COMMUNITY COLLEGE HIGHER EDUCATION REPORT CARD OF WEST VIRGINIA BUSINESSES EQUIPMENT, COMMODITIES AND SERVICES FOR FISCAL YEAR 2003 JULY 01, 2002 THROUGH JUNE 30, 2003

							OUT OF STA WITH WES					
	WEST VIRGIN			OUT OF STA			BRANCH			TOTALS FOR A		
EQUIPMENT, COMMODITY OR SERVICE	AMOUNT	PCT N	IUMBER	AMOUNT	PCT N	<u>IUMBER</u>	AMOUNT	PCT N	UMBER _	AMOUNT	PCT	NUMBER
ASSETS												
070 OFFICE & COMMUNICATIONS EQUIPMENT	0.00	0%	0	36,655.29	100%	3	0.00	0%	0	36,655.29	100%	3
071 MEDICAL EQUPMENT	0.00	0%	0	0.00	0%	0	0.00	0%	0	0.00	0%	0
072 RESEARCH & EDUCATIONAL EQUIPMENT	0.00	0%	0	67,184.79	100%	8	0.00	0%	0	67,184.79	100%	8
073 HOUSEHOLD EQUIP. & FURNISHINGS	5,800.00	94% 0%	1	356.16	6%	1	0.00	0%	0 0	6,156.16	100%	2
074 BUILDING EQUIPMENT 075 VEHICLES	0.00 8.454.50	100%	0 1	0.00 0.00	0% 0%	0 0	0.00	0% 0%	0	0.00 8.454.50	0% 100%	0
075 VEHICLES 076 LIVESTOCK, FARM & CONSTRUCTION EQUIPMENT	0.00	0%	0	0.00	0%	0	0.00	0%	0	0,454.50	0%	0
077 BOOKS & PERIODICALS	493.83	1%	7	66.997.18	99%	15	0.00	0%	0	67.491.01	100%	22
078 OTHER CAPITAL EQUIPMENT	0.00	0%	0	1,258.52	100%	1	0.00	0%	0	1,258.52	100%	1
120 CONTRACTOR PAYMENTS FOR CAPITAL ASSET PROJ	0.00	0%	Ö	0.00	0%	Ö	0.00	0%	ő	0.00	0%	Ö
121 PURCHASE OF MATERIALS AND SUPPLIES	0.00	0%	Ö	0.00	0%	Ö	0.00	0%	Ö	0.00	0%	Ö
122 CONSULTANT PAYMENTS FOR CAPITAL ASSET PROJE	0.00	0%	0	0.00	0%	0	0.00	0%	0	0.00	0%	0
143 BUILDING IMPROVEMENTS	0.00	0%	0	0.00	0%	0	0.00	0%	0	0.00	0%	0
144 RECLAMATION OF STATE OWNED PROPERTY	0.00	0%	0	0.00	0%	0	0.00	0%	0	0.00	0%	0
148 LAND IMPROVEMENTS	0.00	0%	0	0.00	0%	0	0.00	0%	0	0.00	0%	0
149 LAND PURCHASES	0.00	0%	0	0.00	0%	0	0.00	0%	0	0.00	0%	0
150 BUILDING PURCHASE OR CONSTRUCTION	0.00	0%	0	0.00	0%	0 7	0.00	0%	0	0.00	0%	0
170 COMPUTER EQUIPMENT	21,280.00	26%	1	61,713.78	74%	•	0.00	0%	0	82,993.78	100%	8
171 COMPUTER SOFTWARE	0.00	0%	0	31,903.71	100%	9	0.00	0%	0	31,903.71	100%	9
TOTAL ASSETS	\$36,028.33	12%	10	\$266,069.43	88%	44	\$0.00	0%	0	\$302,097.76	100%	54
OTHER DISBURSEMENTS												
086 TAX MAPPING	0.00	0%	0	0.00	0%	0	0.00	0%	0	0.00	0%	0
088 BOND SALE COSTS	0.00	0%	0	0.00	0%	0	0.00	0%	0	0.00	0%	0
089 BANK COSTS	5,957.37	100%	1	0.00	0%	0	0.00	0%	0	5,957.37	100%	1
094 MISCELLANEOUS LAND EXPENSE	0.00	0%	0	0.00	0%	0	0.00	0%	0	0.00	0%	0
096 OTHER INTEREST & PENALTIES	0.00	0%	0	0.00	0%	0	0.00	0%	0	0.00	0%	0
153 DEBT SERVICE (LEASES - PRINCIPAL)	0.00	0%	0	0.00	0%	0	0.00	0%	0	0.00	0%	0
154 DEBT SERVICE (LEASES - INTEREST)	0.00	0%	0	0.00	0%	0	0.00	0%	0	0.00	0%	0
156 MEDICAL SERVICE PAYMENTS	0.00	0%	0	0.00	0%	0	0.00	0%	0	0.00	0%	0
TOTAL OTHER DISBURSEMENTS	\$5,957.37	100%	1	\$0.00	0%	0	\$0.00	0%	0	\$5,957.37	100%	1
FISCAL YEAR TOTAL	\$637,037.16	29%	218	\$1,545,052.67	71%	199	\$0.00	0%	0	\$2,182,089.83	100%	417

Note: This report was generated by WVFIMS, the State's Financial Information System. WVFIMS does not recognize the Out-of-State Vendor with West Virginia Branch Office parameter, so vendors in this category are included in the Out-of-State Vendor columns.

WEST VIRGINIA STATE COLLEGE HIGHER EDUCATION REPORT CARD OF WEST VIRGINIA BUSINESSES EQUIPMENT, COMMODITIES AND SERVICES FOR FISCAL YEAR 2003 JULY 01, 2002 THROUGH JUNE 30, 2003

EQUIPMENT, COMMODITY OR SERVICE	WEST VIRGINIA VENDOR AMOUNT PCT NUMBER			OUT OF STA ⁻ AMOUNT		OOR NUMBER	OUT OF STA WITH WES' BRANCH AMOUNT	T VIRGII OFFICE	NIA	TOTALS FOR A AMOUNT		OORS NUMBER
CURRENT EXPENSE												
020 OFFICE EXPENSE 021 PRINTING & BINDING 022 RENTAL EXPENSE 023 UTILITIES 024 TELECOMMUNICATIONS 025 CONTRACTUAL & PROFESSIONAL 029 VEHICLE RENTAL 030 RENTALS (MACHINES & MISC.) 031 ASSOC. DUES & PROFESSIONAL MEMBERSHIPS 032 FIRE, AUTO, BOND & OTHER INSURANCE 033 FOOD PRODUCTS 034 CLOTHING, HOUSEHOLD & RECREATION SUPPLIES 035 ADVERTISING & PROMOTION 036 VEHICLE OPERATING EXPENSE 037 RESEARCH, EDUCATIONAL & MEDICAL SUPPLIES 038 ROUTINE MAINTENANCE CONTRACTS 039 MANUFACTURING SUPPLIES 040 MERCHANDISE FOR RESALE 042 HOSPITALITY 043 EDUCATIONAL TRAINING (STIPENDS) 045 FARM EXPENSE 046 SUBSISTENCE 051 MISCELLANEOUS 052 TRAINING & DEVELOPMENT 053 POSTAL & FREIGHT 054 COMPUTER SUPPLIES	1,937.98 20,154.20 4,755.76 284,401.18 19,588.28 538,482.24 41,784.69 16,143.32 37,911.00 0.00 21,393.47 52,596.18 33,520.56 11,824.95 11,096.44 0.00 33,061.64 26,653.86 0.00 0.00 17,961.64 0.00 135,071.48 6,818.80 0.00	12% 51% 100% 23% 8% 26% 100% 44% 42% 0% 56% 76% 22% 11% 0% 22% 67% 0% 0% 0% 37% 0% 85% 34%	19 3 1 6 12 152 4 6 30 0 13 22 5 28 2 0 6 38 0 0 17 0 4 6 30 0 0 17 18 19 19 19 19 19 19 19 19 19 19	14,383.78 19,732.06 0.00 0.00 4,343.43 268,943.68 0.00 51,386.00 24,222.20 0.00 16,835.54 16,647.54 8,864.46 42,673.58 34,785.45 0.00 1,326,030.84 596.25 0.00 0.00 28,788.94 0.00 18,583.14 8,110.01	88% 49% 0% 0% 2% 13% 0% 58% 100% 44% 21% 78% 35% 0% 98% 2% 0% 0% 60% 12% 40% 40%	24 2 0 0 0 2 39 0 0 32 2 0 3 10 1 32 4 0 0 34 1 0 0 0 1 1 0 0 0 0 0 0 0 0 0 0 0 0 0	0.00 0.00 0.00 940,291.71 235,841.64 1,236,606.49 0.00 0.00 0.00 0.00 0.00 0.00 0.00 0	0% 0% 0% 77% 91% 60% 0% 0% 0% 0% 0% 31% 0% 31% 0% 33% 0% 36% 0%	0 0 0 2 3 3 0 0 0 0 0 0 0 0 0 0 1 0 0 1 0 0 1 0 0 0 1 0 0 0 0 1 0 0 0 0 0 1 0 0 0 0 0 0 1 0	16,321.76 39,886.26 4,755.76 1,224,692.89 259,773.35 2,044,032.41 41,784.69 37,072.13 89,297.00 24,222.20 0.00 38,229.01 69,243.72 42,385.02 54,498.53 99,703.70 0.00 1,359,092.48 39,615.11 0.00 0.00 0.00 48,100.58 0.00 158,811.00 20,258.95 0.00	100% 100% 100% 100% 100% 100% 100% 100%	43 5 1 8 17 194 4 8 62 2 0 16 32 6 6 0 40 40 0 0 0 14 12 0
057 ATTORNEY REIMBURSABLE EXPENSES 058 MISCELLANEOUS EQUIPMENT PURCHASES	0.00 21.599.99	0% 32%	0 7	0.00 39,443.81	0% 59%	0	0.00 6,276.00	0% 9%	0	0.00 67,319.80	0% 100%	0 12
TOTAL CURRENT EXPENSE	\$1,336,757.66	23%	380	\$1,924,370.71	33%	215	\$2,517,967.98	44%	18	\$5,779,096.35	100%	613
REPAIRS & ALTERATIONS												
061 OFFICE & COMMUNICATIONS EQUIP. REPAIRS 062 RESEARCH, EDUCATION & MED. EQUIP. REPAIRS 063 BUILDING & HOUSEHOLD EQUIP. REPAIRS 064 ROUTINE MAINTENANCE OF BUILDINGS 065 VEHICLE REPAIRS 066 ROUTINE MAINTENANCE OF GROUNDS 067 FARM & CONSTRUCTION EQUIP. REPAIRS 068 OTHER REPAIRS & ALTERATIONS	4,021.85 2,171.35 50,543.48 118,754.17 13,079.84 7,886.02 410.00	58% 43% 84% 87% 88% 62% 100% 0%	5 2 20 22 5 9 2	2,924.69 730.02 6,375.37 11,737.56 1,850.00 3,605.00 0.00	42% 14% 11% 9% 12% 28% 0%	2 1 5 5 1 2 0	0.00 2,199.60 3,287.48 5,796.28 0.00 1,267.01 0.00 0.00	0% 43% 5% 4% 0% 10% 0%	0 1 3 1 0 1 0	6,946.54 5,100.97 60,206.33 136,288.01 14,929.84 12,758.03 410.00	100% 100% 100% 100% 100% 100% 100% 0%	7 4 28 28 6 12 2
TOTAL REPAIRS & ALTERATIONS	\$196,866.71	83%	65	\$27,222.64	12%	16	\$12,550.37	5%	6	\$236,639.72	100%	87

WEST VIRGINIA STATE COLLEGE HIGHER EDUCATION REPORT CARD OF WEST VIRGINIA BUSINESSES EQUIPMENT, COMMODITIES AND SERVICES FOR FISCAL YEAR 2003 JULY 01, 2002 THROUGH JUNE 30, 2003

EQUIPMENT, COMMODITY OR SERVICE ASSETS	WEST VIRGIN AMOUNT	PCT	NUMBER	OUT OF STA AMOUNT	PCT N	NUMBER	OUT OF STA WITH WES BRANCH AMOUNT	T VIRGII OFFICE PCT N	NIA E <u>IUMBER</u> _	TOTALS FOR A AMOUNT	PCT	NUMBER
070 OFFICE & COMMUNICATIONS EQUIPMENT 071 MEDICAL EQUPMENT	6,459.14 0.00	100% 0%	3 0	0.00 8.588.00	0% 100%	0	0.00 0.00	0% 0%	0	6,459.14 8.588.00	100% 100%	3
072 RESEARCH & EDUCATIONAL EQUIPMENT	7.702.74	22%	2	21.844.92	63%	4	5,165.00	15%	2	34.712.66	100%	8
073 HOUSEHOLD EQUIP. & FURNISHINGS	8,373.00	65%	2	4,516.40	35%	1	0.00	0%	0	12,889.40	100%	3
074 BUILDING EQUIPMENT	291,850.83	98%	5	4,677.63	2%	1	0.00	0%	0	296,528.46		6
075 VEHICLES	0.00	0%	0	0.00	0%	0	0.00	0%	0	0.00	0%	0
076 LIVESTOCK, FARM & CONSTRUCTION EQUIPMENT	3,595.74	100%	3	0.00	0%	0	0.00	0%	0	3,595.74	100%	3
077 BOOKS & PERIODICALS	564.95	0%	3	160,203.18	100%	17	0.00	0%	0	160,768.13	100%	20
078 OTHER CAPITAL EQUIPMENT 120 CONTRACTOR PAYMENTS FOR CAPITAL ASSET PROJ	4,155.00 0.00	27% 0%	1 0	11,367.75 0.00	73% 0%	3 0	0.00 0.00	0% 0%	0 0	15,522.75 0.00	100% 0%	4 0
121 PURCHASE OF MATERIALS AND SUPPLIES	0.00	0%	0	0.00	0%	0	0.00	0%	0	0.00	0%	0
122 CONSULTANT PAYMENTS FOR CAPITAL ASSET PROJE	0.00	0%	0	0.00	0%	0	0.00	0%	0	0.00	0%	0
143 BUILDING IMPROVEMENTS	55.960.04	86%	8	2.602.00	4%	ž	6.549.74	10%	ĭ	65.111.78	100%	11
144 RECLAMATION OF STATE OWNED PROPERTY	0.00	0%	0	0.00	0%	0	0.00	0%	0	0.00	0%	0
148 LAND IMPROVEMENTS	45,500.99	81%	5	2,812.50	5%	1	8,058.37	14%	2	56,371.86	100%	8
149 LAND PURCHASES	1,380.85	100%	2	0.00	0%	0	0.00	0%	0	1,380.85	100%	2
150 BUILDING PURCHASE OR CONSTRUCTION	0.00	0%	0	0.00	0%	0	0.00	0%	0	0.00	0%	0
170 COMPUTER EQUIPMENT	14,740.00	11%	2	113,081.22	81%	6	12,400.00	9%	3	140,221.22	100%	11
171 COMPUTER SOFTWARE	0.00	0%	0	24,689.94	100%	4	0.00	0%	0	24,689.94	100%	4
TOTAL ASSETS	\$440,283.28	53%	36	\$354,383.54	43%	40	\$32,173.11	4%	8	\$826,839.93	100%	84
OTHER DISBURSEMENTS												
086 TAX MAPPING	0.00	0%	0	0.00	0%	0	0.00	0%	0	0.00	0%	0
088 BOND SALE COSTS	0.00	0%	Ō	0.00	0%	Ō	0.00	0%	Ö	0.00	0%	Ō
089 BANK COSTS	43,077.66	100%	1	0.00	0%	0	0.00	0%	0	43,077.66	100%	1
094 MISCELLANEOUS LAND EXPENSE	0.00	0%	0	0.00	0%	0	0.00	0%	0	0.00	0%	0
096 OTHER INTEREST & PENALTIES	0.00	0%	0	0.00	0%	0	0.00	0%	0	0.00	0%	0
153 DEBT SERVICE (LEASES - PRINCIPAL)	0.00	0%	0	0.00	0%	0	0.00	0%	0	0.00	0%	0
154 DEBT SERVICE (LEASES - INTEREST) 156 MEDICAL SERVICE PAYMENTS	0.00 0.00	0% 0%	0 0	0.00 0.00	0% 0%	0 0	0.00 0.00	0% 0%	0	0.00 0.00	0% 0%	0 0
130 MEDICAL SERVICE PAYMENTS	0.00	0%	U	0.00	0%	U	0.00	0%	U	0.00	0%	U
TOTAL OTHER DISBURSEMENTS	\$43,077.66	100%	1	\$0.00	0%	0	\$0.00	0%	0	\$43,077.66	100%	1
FISCAL YEAR TOTAL	\$2,016,985.31	29%	482	\$2,305,976.89	33%	271	\$2,562,691.46	37%	32	\$6,885,653.66	100%	785

WEST VIRGINIA SCHOOL OF OSTEOPATHIC MEDICINE HIGHER EDUCATION REPORT CARD OF WEST VIRGINIA BUSINESSES EQUIPMENT, COMMODITIES AND SERVICES FOR FISCAL YEAR 2003 JULY 01, 2002 THROUGH JUNE 30, 2003

EQUIPMENT, COMMODITY OR SERVICE	WEST VIRGINIA VENDOR AMOUNT PCT NUMBER			OUT OF STATAMOUNT		OR IUMBER	OUT OF STA WITH WES BRANCH AMOUNT	T VIRGIN	AIV	TOTALS FOR A AMOUNT		ORS IUMBER
CURRENT EXPENSE												
020 OFFICE EXPENSE 021 PRINTING & BINDING 022 RENTAL EXPENSE 023 UTILITIES 024 TELECOMMUNICATIONS 025 CONTRACTUAL & PROFESSIONAL 029 VEHICLE RENTAL 030 RENTALS (MACHINES & MISC.) 031 ASSOC. DUES & PROFESSIONAL MEMBERSHIPS 032 FIRE, AUTO, BOND & OTHER INSURANCE 033 FOOD PRODUCTS 034 CLOTHING, HOUSEHOLD & RECREATION SUPPLIES 035 ADVERTISING & PROMOTION 036 VEHICLE OPERATING EXPENSE 037 RESEARCH, EDUCATIONAL & MEDICAL SUPPLIES 038 ROUTINE MAINTENANCE CONTRACTS 039 MANUFACTURING SUPPLIES 040 MERCHANDISE FOR RESALE 042 HOSPITALITY 043 EDUCATIONAL TRAINING (STIPENDS) 045 FARM EXPENSE 046 SUBSISTENCE 051 MISCELLANEOUS 052 TRAINING & DEVELOPMENT 053 POSTAL & FREIGHT 054 COMPUTER SUPPLIES	4,933.00 43,228.00 3,412.00 45,893.15 4,742.56 713,788.78 0.00 1,250.00 51,531.00 0.00 0.00 3,828.26 0.00 9,405.87 0.00 20,075.55 19,714.56 0.00 0.00 12,150.02 0.00 889.00 3,349.10	6% 59% 60% 13% 6% 80% 0% 1% 0% 21% 0% 5% 0% 0% 24% 0% 0% 14% 0% 28% 0%	10 4 2 5 3 204 0 1 8 0 0 0 4 0 8 0 0 9 25 0 0 0 4 0 0 4 0 0 0 0 0 0 0 0 0 0 0 0	1,373.40 7,012.07 0.00 0.00 0.00 173,441.06 0.00 2,403.06 38,026.00 0.00 0.00 0.00 7,395.85 132,960.77 4,469.50 0.00 75,221.93 0.00 0.00 0.00 0.00 45,698.88 0.00 1,934.18	2% 10% 0% 0% 20% 3% 42% 0% 67% 74% 70% 25% 0% 0% 52% 0% 52% 0% 3%	5 2 0 0 78 0 1 14 0 0 0 0 1 33 3 0 17 0 0 0 6 0 0 0 0 17 0 0 0 0 0 0 0 0 0 0 0 0 0 0	81,263,45 22,665,52 2,268,00 313,333,18 77,632,93 0,00 0,00 0,00 0,00 0,00 60,178,53 14,066,88 3,653,74 36,743,41 56,799,42 0,00 0,00 205,218,86 50,209,49 0,00 0,00 29,609,73 0,00 53,455,73 39,488,68	31% 40% 87% 94% 0% 96% 0% 0% 100% 79% 33% 21%	1 1 1 3 5 0 0 0 0 1 1 1 1 2 0 3 1 0 0 0 1 0 0 1 0 0 1 0 0 0 0 1 0	87,569.85 72,905.59 5,680.00 359,226.33 82,375.49 887,229.84 0.00 85,613.56 89,557.00 0.00 60,178.53 17,895.14 11,049.59 179,110.05 61,268.92 0.00 300,516.34 69,924.05 0.00 0.00 0.00 87,458.63 0.00 56,279.15 45,840.80	100% 100% 100% 100% 100% 0% 0% 100% 100	16 7 3 8 8 282 0 5 22 0 0 1 1 5 2 42 5 0 29 26 0 0 34 0 10 10 10 10 10 10 10 10 10 10 10 10 1
056 ATTORNEY LEGAL SERVICE PAYMENTS	0.00	0%	0	0.00	0%	0	0.00	0%	Ö	0.00	0%	0
057 ATTORNEY REIMBURSABLE EXPENSES 058 MISCELLANEOUS EQUIPMENT PURCHASES	0.00 15,415.96	0% 14%	0 4	0.00 22,304.65	0% 20%	0 4	0.00 72,735.40	0% 66%	0 2	0.00 110,456.01	0% 100%	0 10
TOTAL CURRENT EXPENSE	\$953,606.81	36%	322	\$515,244.37	19%	170	\$1,201,283.69	45%	31	\$2,670,134.87	100%	523
REPAIRS & ALTERATIONS												
061 OFFICE & COMMUNICATIONS EQUIP. REPAIRS 062 RESEARCH, EDUCATION & MED. EQUIP. REPAIRS 063 BUILDING & HOUSEHOLD EQUIP. REPAIRS 064 ROUTINE MAINTENANCE OF BUILDINGS 065 VEHICLE REPAIRS 066 ROUTINE MAINTENANCE OF GROUNDS 067 FARM & CONSTRUCTION EQUIP. REPAIRS 068 OTHER REPAIRS & ALTERATIONS	4,375.25 1,550.00 15,276.00 3,160.00 0.00 14,778.56 34.33 17,866.25	60% 18% 24% 27% 0% 71% 2% 77%	2 1 2 1 0 5 1 3	0.00 1,435.00 10,395.00 0.00 0.00 0.00 0.00 1,719.20	0% 17% 17% 0% 0% 0% 0% 7%	0 1 1 0 0 0 0	2,861.95 5,573.24 36,726.32 8,337.51 4,381.30 6,047.60 1,879.37 3,622.14	65% 59% 73% 100% 29% 98%	1 1 1 1 1 1	7,237.20 8,558.24 62,397.32 11,497.51 4,381.30 20,826.16 1,913.70 23,207.59	100% 100% 100% 100% 100% 100% 100%	3 4 2 1 6 2 5
TOTAL REPAIRS & ALTERATIONS	\$57,040.39	41%	15	\$13,549.20	10%	3	\$69,429.43	50%	8	\$140,019.02	100%	26

WEST VIRGINIA SCHOOL OF OSTEOPATHIC MEDICINE HIGHER EDUCATION REPORT CARD OF WEST VIRGINIA BUSINESSES EQUIPMENT, COMMODITIES AND SERVICES FOR FISCAL YEAR 2003 JULY 01, 2002 THROUGH JUNE 30, 2003

EQUIPMENT, COMMODITY OR SERVICE ASSETS	AMOUNT PCT NUMBER AM			OUT OF STA AMOUNT	TE VEND PCT N		OUT OF STA WITH WES BRANCH AMOUNT	T VIRGII OFFICE	NIA	TOTALS FOR A AMOUNT		DORS NUMBER
070 OFFICE & COMMUNICATIONS EQUIPMENT 071 MEDICAL EQUPMENT 072 RESEARCH & EDUCATIONAL EQUIPMENT 073 HOUSEHOLD EQUIP. & FURNISHINGS 074 BUILDING EQUIPMENT 075 VEHICLES 076 LIVESTOCK, FARM & CONSTRUCTION EQUIPMENT 077 BOOKS & PERIODICALS 078 OTHER CAPITAL EQUIPMENT 120 CONTRACTOR PAYMENTS FOR CAPITAL ASSET PROJ 121 PURCHASE OF MATERIALS AND SUPPLIES 122 CONSULTANT PAYMENTS FOR CAPITAL ASSET PROJE 143 BUILDING IMPROVEMENTS 144 RECLAMATION OF STATE OWNED PROPERTY 148 LAND IMPROVEMENTS 149 LAND PURCHASES 150 BUILDING PURCHASE OR CONSTRUCTION 170 COMPUTER EQUIPMENT 171 COMPUTER SOFTWARE	19,840.00 0.00 0.00 22,369.39 16,172.00 14,454.00 0.00 8.00 46,025.00 0.00 215,630.67 296,230.41 0.00 82,212.68 184,256.12 1,074,076.85 0.00 0.00	82% 0% 0% 100% 100% 100% 0% 56% 0% 100% 100% 100% 100%	1 0 0 1 1 1 0 0 1 6 0 5 2 2 0 0	2,544.23 0.00 32,472.00 0.00 0.00 0.00 5,170.87 25,843.00 0.00	11% 0% 91% 0% 0% 0% 22% 32% 0% 0% 0% 0% 0%	2 0 5 0 0 0 0 2 2 0 0 0 0 0 0 0 0 0 0 0	1,700.00 0.00 3,351.00 0.00 0.00 0.00 17,803.10 9,982.14 0.00 0	7% 0% 9% 0% 0% 0% 77% 12% 0% 0% 0% 0% 10% 0%	1 0 1 0 0 0 0 1 1 1 0 0 0 0 0 0 0 0 0 0	24,084.23 0.00 35,823.00 22,369.39 16,172.00 14,454.00 0.00 22,981.97 81,850.14 0.00 215,630.67 389,153.21 0.00 82,212.68 184,256.12 1,074,076.85 107,755.70 24,188.24	100% 0% 100% 100% 100% 100% 100% 100% 1	4 0 6 1 1 1 0 4 4 0 0 1 8 0 5 2 2 2 3 4
TOTAL ASSETS	\$1,971,275.12	86%	22	\$234,224.40	10%	17	\$89,508.68	4%	7	\$2,295,008.20	100%	46
OTHER DISBURSEMENTS 086 TAX MAPPING 088 BOND SALE COSTS 089 BANK COSTS 094 MISCELLANEOUS LAND EXPENSE 096 OTHER INTEREST & PENALTIES 153 DEBT SERVICE (LEASES - PRINCIPAL) 154 DEBT SERVICE (LEASES - INTEREST) 156 MEDICAL SERVICE PAYMENTS TOTAL OTHER DISBURSEMENTS	0.00 0.00 0.00 0.00 0.00 0.00 0.00 0.0	0% 0% 0% 0% 0% 0% 0%	0 0 0 0 0 0 0	0.00 0.00 0.00 0.00 0.00 0.00 0.00 0.0	0% 0% 0% 0% 0% 0% 0%	0 0 0 0 0 0	0.00 0.00 19,257.60 0.00 0.00 0.00 0.00 0.00 \$19,257.60	0% 0% 0% 0% 0%	0 0 1 0 0 0 0	0.00 0.00 19,257.60 0.00 0.00 0.00 0.00 0.00 \$19,257.60	0% 0% 100% 0% 0% 0% 0%	0 0 1 0 0 0 0
FISCAL YEAR TOTAL	\$2,981,922.32	58%	359	\$763,017.97	15%	190	\$1,379,479.40	27%	47	\$5,124,419.69	100%	596

WEST VIRGINIA UNIVERSITY HIGHER EDUCATION REPORT CARD OF WEST VIRGINIA BUSINESSES EQUIPMENT, COMMODITIES AND SERVICES FOR FISCAL YEAR 2003 JULY 01, 2002 THROUGH JUNE 30, 2003

EQUIPMENT, COMMODITY OR SERVICE	WEST VIRGINIA VENDORAMOUNT PCT_NUMBER			OUT OF STA		OOR NUMBER	OUT OF STA WITH WES BRANCH AMOUNT	T VIRGI I OFFIC	INIA	TOTALS FOR A AMOUNT		OORS NUMBER
CURRENT EXPENSE												
020 OFFICE EXPENSE 021 PRINTING & BINDING 022 RENTAL EXPENSE 023 UTILITIES 024 TELECOMMUNICATIONS 025 CONTRACTUAL & PROFESSIONAL 029 VEHICLE RENTAL 030 RENTALS (MACHINES & MISC.) 031 ASSOC. DUES & PROFESSIONAL MEMBERSHIPS 032 FIRE, AUTO, BOND & OTHER INSURANCE 033 FOOD PRODUCTS	47,091.61 653,687.00 3,252,422.37 8,827,412.52 57,217.68 2,086,244.01 10,217.48 93,493.63 1,840.00 2,342.00 0.00	1% 25% 97% 48% 1% 16% 12% 2% 0%	55 34 38 14 12 946 7 14 11 2	148,002.54 468,829.19 52,229.46 3,357.33 1,175,845.22 9,518,711.03 987,740.54 96,235.91 77,500.50 633,541.80 0.00	4% 18% 2% 0% 29% 75% 73% 12% 96% 100%	64 31 5 2 28 317 7 21 97 6	3,879,723.72 1,490,159.75 40,655.27 9,468,233.62 2,811,544.25 1,129,110.87 361,433.26 582,321.49 1,784.00 0.00 10,781.83	57% 1% 52% 70% 9% 27% 75% 2% 0% 100%	10 3 4 19 6 34 2 4 2 0	4,074,817.87 2,612,675.94 3,345,307.10 18,299,003.47 4,044,607.15 12,734,065.91 1,359,391.28 772,051.03 81,124.50 635,883.80 10,781.83	100% 100% 100% 100% 100% 100% 100% 100%	129 68 47 35 46 1,297 16 39 110 8
034 CLOTHING, HOUSEHOLD & RECREATION SUPPLIES 035 ADVERTISING & PROMOTION 036 VEHICLE OPERATING EXPENSE 037 RESEARCH, EDUCATIONAL & MEDICAL SUPPLIES 038 ROUTINE MAINTENANCE CONTRACTS 039 MANUFACTURING SUPPLIES 040 MERCHANDISE FOR RESALE 042 HOSPITALITY 043 EDUCATIONAL TRAINING (STIPENDS) 045 FARM EXPENSE 046 SUBSISTENCE 051 MISCELLANEOUS 052 TRAINING & DEVELOPMENT 053 POSTAL & FREIGHT 054 COMPUTER SUPPLIES 056 ATTORNEY LEGAL SERVICE PAYMENTS 057 ATTORNEY REIMBURSABLE EXPENSES	237,418.46 187,569.38 139,180.75 79,538.60 18,664.85 0.00 83,207.30 70,923.87 0.00 85,474.98 0.00 49,330.00 0.00 14,934.10 35,750.06 44,640.25 4,407.27	13% 22% 22% 3% 1% 0% 2% 10% 0% 57% 0% 55% 0% 13% 100%	15 67 9 120 6 0 16 55 0 9 0 41 0 35 13	342,972.68 232,745.07 157,156.41 227,664.86 888,802.04 0.00 634,075.23 22,793.96 0.00 5,817.04 0.00 355,954.63 0.00 1,123,305.57 657,314.03 0.00	18% 28% 25% 8% 51% 0% 15% 3% 0% 2% 0% 39% 0% 50% 50%	34 41 4 145 32 0 37 14 0 7 0 68 0 104 59	1,305,828.80 425,609.32 341,609.25 2,541,967.19 837,010.30 0.00 3,502,703.88 639,431.69 0.00 223,590.71 0.00 497,109.97 0.00 328,884.07 633,564.23 0.00 0.00	69% 50% 54% 89% 48% 0% 83% 87% 0% 55% 0% 22% 48% 0%	2 1 3 11 8 0 2 5 0 1 0 5 0 6 12 0	1,886,219.94 845,923.77 637,946.41 2,849,170.65 1,744,477.19 0.00 4,219,986.41 733,149.52 0.00 314,882.73 0.00 902,394.60 0.00 1,467,123.74 1,326,628.32 44,640.25 4,407.27	100% 100% 100% 100% 100% 0% 100% 0% 100% 0% 100% 100% 100% 100%	51 109 16 276 46 0 55 74 0 17 0 114 0 145 84 5
058 MISCELLANEOUS EQUIPMENT PURCHASES TOTAL CURRENT EXPENSE	554,636.86 \$16,637,645.03	20% 25%	46 1,571	1,299,366.41 \$19.109.961.45	48% 28%	80 1.203	862,643.76 \$31,915,701.23	32% 47%	20 161	2,716,647.03 \$67,663,307.71	100% 100%	146 2,935
REPAIRS & ALTERATIONS 061 OFFICE & COMMUNICATIONS EQUIP, REPAIRS		8%	7	25.110.15		,	53,349.02		3	84.849.92	100%	ŕ
061 OFFICE & COMMUNICATIONS EQUIP. REPAIRS 062 RESEARCH, EDUCATION & MED. EQUIP. REPAIRS 063 BUILDING & HOUSEHOLD EQUIP. REPAIRS 064 ROUTINE MAINTENANCE OF BUILDINGS 065 VEHICLE REPAIRS 066 ROUTINE MAINTENANCE OF GROUNDS 067 FARM & CONSTRUCTION EQUIP. REPAIRS 068 OTHER REPAIRS & ALTERATIONS TOTAL REPAIRS & ALTERATIONS	6,390.75 42,000.00 125,192.90 113,439.81 24,524.04 19,955.00 185.00 74,508.75	8% 39% 10% 27% 10% 8% 1% 16%	7 2 23 9 11 3 1 14	25,110.15 17,290.92 165,314.42 30,039.17 26,008.66 17,529.35 4,446.24 270,618.85	30% 16% 13% 7% 10% 7% 15% 58%	11 11 24 7 4 5 2 21	53,349.02 48,350.24 1,020,581.27 276,262.40 199,149.56 202,126.86 25,184.39 123,980.91 \$1,948,984.65	45% 78% 66% 80% 84% 84% 26%	3 1 11 3 2 2 1 3	84,849.92 107,641.16 1,311,088.59 419,741.38 249,682.26 239,611.21 29,815.63 469,108.51 \$2,911,538.66	100% 100% 100% 100% 100% 100% 100%	21 14 58 19 17 10 4 38
I U I AL REPAIRS & ALTERATIONS	\$400, 190.25	1470	70	\$330,337.76	1970	၀၁	φ1,940,904.05	0/70	20	\$∠,911,538.00	100%	101

WEST VIRGINIA UNIVERSITY HIGHER EDUCATION REPORT CARD OF WEST VIRGINIA BUSINESSES EQUIPMENT, COMMODITIES AND SERVICES FOR FISCAL YEAR 2003 JULY 01, 2002 THROUGH JUNE 30, 2003

EQUIPMENT, COMMODITY OR SERVICE ASSETS 070 OFFICE & COMMUNICATIONS EQUIPMENT	WEST VIRGIN AMOUNT 420,228.12		DOR NUMBER 13	OUT OF STA AMOUNT 257,830.95		OOR NUMBER 22	OUT OF STA WITH WES BRANCH AMOUNT	T VIRGI I OFFIC	INIA	TOTALS FOR A AMOUNT 810,256.48		DORS NUMBER 40
071 MEDICAL EQUPMENT	0.00	0%	0	76,545.00	95%	1	3,868.64	5%	1	80,413.64	100%	2
072 RESEARCH & EDUCATIONAL EQUIPMENT	187,266.95	12%	5	1,352,773.93	84%	78	65,951.84	4%	3	1,605,992.72	100%	86
073 HOUSEHOLD EQUIP. & FURNISHINGS	294,434.40	68%	17	62,947.29	15%	10	72,874.22	17%	4	430,255.91	100%	31
074 BUILDING EQUIPMENT	605,170.86	83%	9	47,060.83	6%	6	74,874.42		3	727,106.11		18
075 VEHICLES	243,801.45	75%	10	79,216.00	25%	3	0.00	0%	0	323,017.45	100%	13
076 LIVESTOCK, FARM & CONSTRUCTION EQUIPMENT	46,152.20	20%	4	92,522.00	41%	8	86,876.73	39%	2	225,550.93	100%	14
077 BOOKS & PERIODICALS	109,639.72	3%	32	3,529,020.07	81%	74	716,924.95	16%	5	4,355,584.74	100%	111
078 OTHER CAPITAL EQUIPMENT	822,794.14	19%	14	3,236,247.81	75%	28	264,041.80	6%	6	4,323,083.75	100%	48
120 CONTRACTOR PAYMENTS FOR CAPITAL ASSET PROJ	163,611.11	71%	4	42,211.56	18%	2	25,530.22		2	231,352.89	100%	8
121 PURCHASE OF MATERIALS AND SUPPLIES	0.00	0%	0	0.00	0%	0	0.00	0%	0	0.00	0%	0
122 CONSULTANT PAYMENTS FOR CAPITAL ASSET PROJE 143 BUILDING IMPROVEMENTS	608,724.43 6.880.228.66	26% 78%	7	1,566,584.79 865.199.49	67% 10%	8	169,814.52 1.062.175.15	7% 12%	3 7	2,345,123.74 8.807.603.30	100% 100%	18 40
143 BUILDING IMPROVEMENTS 144 RECLAMATION OF STATE OWNED PROPERTY	0,880,228.00	78% 0%	19 0	0.00	0%	14 0	1,062,175.15	0%	0	0.00	0%	40 0
148 LAND IMPROVEMENTS	949,552.89	80%	8	112,765.00	10%	4	122,196.12	10%	3	1,184,514.01	100%	15
149 LAND PURCHASES	713,060.61	100%	1	0.00	0%	0	25.44	0%	1	713.086.05	100%	2
150 BUILDING PURCHASE OR CONSTRUCTION	13,886.00	0%	1	10,757,544.87	100%	11	7,196.56	0%	2	10.778.627.43	100%	14
170 COMPUTER EQUIPMENT	38,805.45	1%	3	4,297,910.97	85%	29	733,222.03	14%	7	5,069,938.45	100%	39
171 COMPUTER SOFTWARE	19,572.00	2%	2	1,188,623.57	91%	52	94,773.80	7%	6	1,302,969.37	100%	60
TOTAL ASSETS	\$12,116,928.99	28%	149	\$27,565,004.13	64%	350	\$3,632,543.85	8%	60	\$43,314,476.97	100%	559
OTHER DISBURSEMENTS												
086 TAX MAPPING	0.00	0%	0	0.00	0%	0	0.00	0%	0	0.00	0%	0
088 BOND SALE COSTS	0.00	0%	0	0.00	0%	0	0.00	0%	0	0.00	0%	0
089 BANK COSTS	709,642.85	96%	2	5,000.00	1%	2	25,772.36	3%	1	740,415.21	100%	5
094 MISCELLANEOUS LAND EXPENSE	0.00	0%	0	0.00	0%	0	0.00	0%	0	0.00	0%	0
096 OTHER INTEREST & PENALTIES	0.00	0%	0	0.00	0%	0	1,231.18		1	1,231.18	100%	1
153 DEBT SERVICE (LEASES - PRINCIPAL)	0.00	0%	0	0.00	0%	0	0.00	0%	0	0.00	0%	0
154 DEBT SERVICE (LEASES - INTEREST)	0.00	0%	0	0.00	0%	0	0.00	0%	0	0.00	0%	ō
156 MEDICAL SERVICE PAYMENTS	1,400.70	7%	4	0.00	0%	0	20,065.40	93%	1	21,466.10	100%	5
TOTAL OTHER DISBURSEMENTS	\$711,043.55	93%	6	\$5,000.00	1%	2	\$47,068.94	6%	3	\$763,112.49	100%	11
FISCAL YEAR TOTAL	\$29,871,813.82	26%	1,796	\$47,236,323.34	41%	1,640	\$37,544,298.67	33%	250	\$114,652,435.83	100%	3,686

POTOMAC STATE COLLEGE OF WEST VIRGINIA UNIVERSITY HIGHER EDUCATION REPORT CARD OF WEST VIRGINIA BUSINESSES EQUIPMENT, COMMODITIES AND SERVICES FOR FISCAL YEAR 2003 JULY 01, 2002 THROUGH JUNE 30, 2003

EQUIPMENT, COMMODITY OR SERVICE	WEST VIRGINIA VENDOR AMOUNT PCT NUMBER			OUT OF STA ^T AMOUNT		OR IUMBER	OUT OF STA WITH WES BRANCH AMOUNT	Γ VIRGIN	IIA	TOTALS FOR A AMOUNT		OORS NUMBER
CURRENT EXPENSE												
020 OFFICE EXPENSE 021 PRINTING & BINDING 022 RENTAL EXPENSE 023 UTILITIES 024 TELECOMMUNICATIONS 025 CONTRACTUAL & PROFESSIONAL 029 VEHICLE RENTAL 030 RENTALS (MACHINES & MISC.) 031 ASSOC. DUES & PROFESSIONAL MEMBERSHIPS 032 FIRE, AUTO, BOND & OTHER INSURANCE 033 FOOD PRODUCTS 034 CLOTHING, HOUSEHOLD & RECREATION SUPPLIES 035 ADVERTISING & PROMOTION 036 VEHICLE OPERATING EXPENSE 037 RESEARCH, EDUCATIONAL & MEDICAL SUPPLIES 038 ROUTINE MAINTENANCE CONTRACTS 039 MANUFACTURING SUPPLIES 040 MERCHANDISE FOR RESALE 042 HOSPITALITY 043 EDUCATIONAL TRAINING (STIPENDS) 045 FARM EXPENSE 046 SUBSISTENCE 051 MISCELLANEOUS 052 TRAINING & DEVELOPMENT 053 POSTAL & FREIGHT 054 COMPUTER SUPPLIES	57.75 36,177.21 80,524.56 41,359.93 113.40 38,055.55 38.50 1,256.40 475.00 370.50 0.00 3,483.45 9,871.00 528.67 79.00 3,378.00 0.00 415.24 0.00 1,807.00 0.00 267.56 0.00 40.17 0.00 0.00	0% 47% 100% 9% 0% 38% 1% 4% 6% 2% 0% 13% 1% 0% 2% 0% 17% 0% 0% 2% 0% 0% 0% 0%	2 4 2 7 1 47 1 1 1 1 0 5 6 3 2 2 0 0 4 0 0 5 0 0 0 0 0 0 0 0 0 0 0 0 0 0	205.00 0.00 0.00 0.00 0.00 50,871.06 55,768.30 5,295.00 6,749.00 20,817.70 0.00 0.00 4,614.80 27,313.19 56.20 5,479.10 0.00 0.00 275.63 0.00 26,352.66 0.00 1,109.14 0.00 39,048.49 11,054.83 0.00	0% 0% 0% 27% 56% 90% 74% 88% 0% 66% 0% 1% 0% 47% 0% 3% 0% 47% 0% 3%	1 0 0 0 3 87 2 4 7 2 0 0 3 7 2 5 0 0 1 0 1 0 0 1 0 0 1 0 0 1 0 0 0 1 0 0 0 0 1 0	0.00 27,699.57 0.00 37,165.39 0.00 5,148.76 31,464.06 0.00	53% 0% 91% 73% 7% 9% 22% 6% 0% 0% 97% 32% 100% 57% 0% 50% 0% 100% 97% 0% 100% 50% 100% 51% 100%	2 1 0 9 3 5 1 1 0 0 1 1 1 1 2 1 0 2 0 3 4 0 0 0 0 0 0 0 0 0 0 0 0 0 0 0 0 0	79,241.95 76,982.45 80,524.56 483,637.33 188,608.27 100,405.16 5,863.05 30,915.58 7,689.22 21,188.20 0.00 113,696.67 74,214.86 41,100.68 70,265.12 20,373.56 0.00 253,751.50 27,088.52 0.00 55,859.23 0.00 38,542.09 0.00 44,237.42 42,518.89	100% 100% 100% 100% 100% 100% 100% 100%	5 16 7 139 4 8 9 3 0 6 10 11 6 8 0 2 6 0 7 0 11 0 9 8 0 0 0 1 0 0 0 0 0 0 0 0 0 0 0 0 0 0 0
057 ATTORNEY REIMBURSABLE EXPENSES 058 MISCELLANEOUS EQUIPMENT PURCHASES	0.00 1,506.51	0% 1%	0 2	0.00 80,185.21	0% 54%	0 10	0.00 65,912.25	0% 45%	0 9	0.00 147,603.97	0% 100%	0 21
TOTAL CURRENT EXPENSE	\$219,805.40	11%	101	\$357,945.31	18%	149	\$1,426,557.57		53	\$2,004,308.28	100%	303
REPAIRS & ALTERATIONS												
061 OFFICE & COMMUNICATIONS EQUIP. REPAIRS 062 RESEARCH, EDUCATION & MED. EQUIP. REPAIRS 063 BUILDING & HOUSEHOLD EQUIP. REPAIRS 064 ROUTINE MAINTENANCE OF BUILDINGS 065 VEHICLE REPAIRS 066 ROUTINE MAINTENANCE OF GROUNDS 067 FARM & CONSTRUCTION EQUIP. REPAIRS 068 OTHER REPAIRS & ALTERATIONS	0.00 0.00 5,780.33 37,747.36 3,838.30 1,387.28 355.26 0.00	0% 0% 17% 38% 42% 12% 8% 0%	0 0 4 9 3 3 4 0	0.00 0.00 8,307.11 3,195.00 0.00 213.40 1,913.39 0.00	0% 0% 25% 3% 0% 2% 42% 0%	0 0 3 1 0 1 1	14,424.53 944.10 19,209.15 58,133.42 5,235.64 10,149.62 2,338.32 3,107.75	100% 58% 59% 58% 86% 51%	2 1 1 1 1 1 1	14,424.53 944.10 33,296.59 99,075.78 9,073.94 11,750.30 4,606.97 3,107.75	100% 100% 100% 100% 100% 100% 100%	2 1 8 11 4 5 6
TOTAL REPAIRS & ALTERATIONS	\$49,108.53	28%	23	\$13,628.90	8%	6	\$113,542.53	64%	9	\$176,279.96	100%	38

POTOMAC STATE COLLEGE OF WEST VIRGINIA UNIVERSITY HIGHER EDUCATION REPORT CARD OF WEST VIRGINIA BUSINESSES EQUIPMENT, COMMODITIES AND SERVICES FOR FISCAL YEAR 2003 JULY 01, 2002 THROUGH JUNE 30, 2003

							OUT OF STA WITH WES	T VIRGI	NIA			
EQUIPMENT. COMMODITY OR SERVICE	WEST VIRGIN AMOUNT	IIA VEND PCT N		OUT OF STATE	TE VEND PCT N		BRANCH AMOUNT		E NUMBER	TOTALS FOR A AMOUNT		DORS NUMBER
ASSETS												
070 OFFICE & COMMUNICATIONS EQUIPMENT	0.00	0%	0	0.00	0%	0	4,005.98	100%	1	4,005.98	100%	1
071 MEDICAL EQUPMENT	0.00	0%	0	0.00	0%	0	0.00		0	0.00	0%	0
072 RESEARCH & EDUCATIONAL EQUIPMENT	0.00	0%	0	0.00	0%	0	0.00	0%	0	0.00	0%	0
073 HOUSEHOLD EQUIP. & FURNISHINGS	6,495.00	16%	1	12,046.20	29%	2	23,146.09		3	41,687.29	100%	6
074 BUILDING EQUIPMENT 075 VEHICLES	0.00	0%	0 1	5,500.00	69% 0%	0	2,433.00		0	7,933.00 42,138.00	100% 100%	2
076 LIVESTOCK. FARM & CONSTRUCTION EQUIPMENT	42,138.00 0.00	100% 0%	0	0.00 0.00	0% 0%	0	0.00 1.786.00		0	1.786.00	100%	1
077 BOOKS & PERIODICALS	0.00	0%	0	40.657.64	53%	9	35,377.02		4	76,034.66	100%	13
078 OTHER CAPITAL EQUIPMENT	0.00	0%	0	0.00	0%	0	1.995.00		1	1.995.00	100%	13
120 CONTRACTOR PAYMENTS FOR CAPITAL ASSET PROJ	0.00	0%	ő	0.00	0%	0	0.00		Ö	0.00	0%	Ö
121 PURCHASE OF MATERIALS AND SUPPLIES	0.00	0%	Ö	0.00	0%	Ö	0.00		Õ	0.00	0%	Ö
122 CONSULTANT PAYMENTS FOR CAPITAL ASSET PROJE	0.00	0%	Ö	0.00	0%	0	0.00		Ō	0.00	0%	0
143 BUILDING IMPROVEMENTS	143,199.29	100%	3	0.00	0%	0	0.00	0%	0	143,199.29	100%	3
144 RECLAMATION OF STATE OWNED PROPERTY	0.00	0%	0	0.00	0%	0	0.00	0%	0	0.00	0%	0
148 LAND IMPROVEMENTS	0.00	0%	0	0.00	0%	0	0.00	0%	0	0.00	0%	0
149 LAND PURCHASES	0.00	0%	0	0.00	0%	0	0.00	0%	0	0.00	0%	0
150 BUILDING PURCHASE OR CONSTRUCTION	0.00	0%	0	0.00	0%	0	0.00		0	0.00	0%	0
170 COMPUTER EQUIPMENT	0.00	0%	0	140,234.49	94%	2	8,855.18		1	149,089.67	100%	3
171 COMPUTER SOFTWARE	0.00	0%	0	0.00	0%	0	1,703.16	100%	2	1,703.16	100%	2
TOTAL ASSETS	\$191,832.29	41%	5	\$198,438.33	42%	14	\$79,301.43	17%	14	\$469,572.05	100%	33
OTHER DISBURSEMENTS												
086 TAX MAPPING	0.00	0%	0	0.00	0%	0	0.00	0%	0	0.00	0%	0
088 BOND SALE COSTS	0.00	0%	0	0.00	0%	0	0.00	0%	0	0.00	0%	0
089 BANK COSTS	6,783.31	100%	1	0.00	0%	0	0.00		0	6,783.31	100%	1
094 MISCELLANEOUS LAND EXPENSE	0.00	0%	0	0.00	0%	0	0.00		0	0.00	0%	0
096 OTHER INTEREST & PENALTIES	0.00	0%	0	0.00	0%	0	0.00		0	0.00	0%	0
153 DEBT SERVICE (LEASES - PRINCIPAL)	0.00	0%	0	0.00	0%	0	0.00	0%	0	0.00	0%	0
154 DEBT SERVICE (LEASES - INTEREST)	0.00	0%	0	0.00	0%	0	0.00	0%	0	0.00	0%	0
156 MEDICAL SERVICE PAYMENTS	150.00	5%	1	1,852.13	60%	1	1,093.10	35%	1	3,095.23	100%	3
TOTAL OTHER DISBURSEMENTS	\$6,933.31	70%	2	\$1,852.13	19%	1	\$1,093.10	11%	1	\$9,878.54	100%	4
FISCAL YEAR TOTAL	\$467,679.53	18%	131	\$571,864.67	21%	170	\$1,620,494.63	61%	77	\$2,660,038.83	100%	378

WEST VIRGINIA UNIVERSITY INSTITUTE OF TECHNOLOGY HIGHER EDUCATION REPORT CARD OF WEST VIRGINIA BUSINESSES EQUIPMENT, COMMODITIES AND SERVICES FOR FISCAL YEAR 2003 JULY 01, 2002 THROUGH JUNE 30, 2003

EQUIPMENT, COMMODITY OR SERVICE	WEST VIRGINIA VENDOR AMOUNT PCT NUMBER			OUT OF STA AMOUNT		OOR NUMBER	OUT OF STA WITH WES' BRANCH AMOUNT	T VIRGIN OFFICE	NIA	TOTALS FOR A AMOUNT		OORS NUMBER
CURRENT EXPENSE												
020 OFFICE EXPENSE 021 PRINTING & BINDING 022 RENTAL EXPENSE 023 UTILITIES 024 TELECOMMUNICATIONS 025 CONTRACTUAL & PROFESSIONAL 029 VEHICLE RENTAL 030 RENTALS (MACHINES & MISC.) 031 ASSOC. DUES & PROFESSIONAL MEMBERSHIPS 032 FIRE, AUTO, BOND & OTHER INSURANCE 033 FOOD PRODUCTS 034 CLOTHING, HOUSEHOLD & RECREATION SUPPLIES 035 ADVERTISING & PROMOTION 036 VEHICLE OPERATING EXPENSE 037 RESEARCH, EDUCATIONAL & MEDICAL SUPPLIES 038 ROUTINE MAINTENANCE CONTRACTS 039 MANUFACTURING SUPPLIES 040 MERCHANDISE FOR RESALE 042 HOSPITALITY 043 EDUCATIONAL TRAINING (STIPENDS) 045 FARM EXPENSE 046 SUBSISTENCE 051 MISCELLANEOUS 052 TRAINING & DEVELOPMENT 053 POSTAL & FREIGHT 054 COMPUTER SUPPLIES	73.00 3,204.26 63,988.04 262,087.10 28,320.00 286,211.45 0.00 0.00 0.00 0.00 6,937.99 54,334.53 0.00 820.07 236,114.00 0.00 1,758.60 1,616.05 0.00 0.00 948.00 0.00 191.86 0.00 0.00 0.00	0% 5% 95% 28% 9% 24% 0% 0% 0% 5% 38% 0% 88% 0% 88% 0% 44% 0% 30% 0%	1 3 4 3 1 57 0 0 0 0 4 20 0 8 1 0 0 0 2 0 0 0 0 0 0 0 0 0 0 0 0 0 0 0	5,139.29 17,230.80 0.00 129,297.57 31,313.59 825,794.25 0.00 1,350.00 2,935.00 572.40 0.00 3,852.71 31,290.00 3,174.33 26,223.76 15,188.00 0.00 95.33 10,584.55 0.00 0.00 390.80 0.00 1,320.26 0.00	3% 30% 0% 14% 10% 69% 2% 80% 100% 3% 22% 6% 11% 6% 0% 0% 16% 0% 0% 16% 0% 0% 16% 0% 0%	2 2 0 1 4 13 0 2 8 1 0 1 8 1 4 2 0 0 1 0 0 0 0 0 0 0 0 0 0 0 0 0 0 0 0	144,783.92 37,835.04 3,570.77 528,714.11 239,862.08 86,693.10 783.70 66,603.97 752.00 0.00 31.87 115,564.60 56,719.42 48,772.42 205,288.30 17,059.55 0.00 0.00 20,444.55 53,670.86 0.00 0.00 21,770.12 0.00 5,930.01 99,726.17 0.00	65% 55% 57% 100% 98% 20% 0% 100% 91% 40% 88% 6% 094% 0% 00% 92% 81% 0% 00% 00% 94% 00% 00%	2 11 2 11 2 5 1 1 1 1 1 1 1 2 1 1 0 0 1 1 1 0 0 0 0 0	149,996.21 58,270.10 67,558.81 920,098.78 299,495.67 1,198,698.80 783.70 68,138.97 3,687.00 572.40 31.87 126,355.30 142,343.95 51,946.75 232,332.13 268,361.55 0.00 0.22,298.48 65,871.46 0.00 0.00 0.00 23,108.92 0.00 7,442.13 99,726.17 0.00 0.00	100% 100% 100% 100% 100% 100% 100% 100%	5 6 6 15 7 75 1 4 9 1 1 6 29 2 14 4 0 5 10 0 0 0 4 0 0 0 0 0 0 0 0 0 0 0 0 0 0
058 MISCELLANEOUS EQUIPMENT PURCHASES	1.846.90	1%	4	90,355.48	41%	13	129,303.26	58%	7	221,505.64	100%	24
TOTAL CURRENT EXPENSE	\$948,636.85	24%	122	\$1,196,108.12	30%	68	\$1,883,879.82		48	\$4,028,624.79	100%	238
REPAIRS & ALTERATIONS												
061 OFFICE & COMMUNICATIONS EQUIP. REPAIRS 062 RESEARCH, EDUCATION & MED. EQUIP. REPAIRS 063 BUILDING & HOUSEHOLD EQUIP. REPAIRS 064 ROUTINE MAINTENANCE OF BUILDINGS 065 VEHICLE REPAIRS 066 ROUTINE MAINTENANCE OF GROUNDS 067 FARM & CONSTRUCTION EQUIP. REPAIRS 068 OTHER REPAIRS & ALTERATIONS	0.00 0.00 0.00 18,893.00 0.00 2,794.50 0.00 2,220.75	0% 0% 0% 14% 0% 10% 0%	0 0 0 2 0 2 0 2	0.00 3,940.25 0.00 0.00 0.00 0.00 0.00 0.00	0% 25% 0% 0% 0% 0% 0%	0 2 0 0 0 0 0	2,039.16 11,815.38 1,553.71 111,913.04 19,425.67 25,348.08 0.00 13,268.62	75% 100% 86% 100% 90% 0%	1 1 1 1 1 0	2,039.16 15,755.63 1,553.71 130,806.04 19,425.67 28,142.58 0.00 15,489.37	100% 100% 100% 100% 100% 100% 0% 100%	1 3 1 3 1 3 0 3
TOTAL REPAIRS & ALTERATIONS	\$23,908.25	11%	6	\$3,940.25	2%	2	\$185,363.66	87%	7	\$213,212.16	100%	15

WEST VIRGINIA UNIVERSITY INSTITUTE OF TECHNOLOGY HIGHER EDUCATION REPORT CARD OF WEST VIRGINIA BUSINESSES EQUIPMENT, COMMODITIES AND SERVICES FOR FISCAL YEAR 2003 JULY 01, 2002 THROUGH JUNE 30, 2003

EQUIPMENT, COMMODITY OR SERVICE ASSETS 070 OFFICE & COMMUNICATIONS EQUIPMENT 071 MEDICAL EQUPMENT 072 RESEARCH & EDUCATIONAL EQUIPMENT 073 HOUSEHOLD EQUIP. & FURNISHINGS 074 BUILDING EQUIPMENT 075 VEHICLES 076 LIVESTOCK, FARM & CONSTRUCTION EQUIPMENT	WEST VIRGIN AMOUNT 21,837.00 0.00 21,968.90 2,186.26 0.00 21,393.51 0.00		DOR NUMBER	3,967.00 0.00 124,019.68 0.00 10,883.00 0.00		OOR JUMBER _ 1 0 8 0 1 0 0	OUT OF STA WITH WES' BRANCH AMOUNT 8,544.20 0.00 76,628.52 6,124.76 3,250.37 4,000.00 167.76	25% 0% 34% 74% 23% 16%	NIA	34,348.20 0.00 222,617.10 8,311.02 14,133.37 25,393.51 167.76		DORS NUMBER 4 0 11 3 2 2 1
077 BOOKS & PERIODICALS 078 OTHER CAPITAL EQUIPMENT 120 CONTRACTOR PAYMENTS FOR CAPITAL ASSET PROJ 121 PURCHASE OF MATERIALS AND SUPPLIES	10,826.50 16,531.40 0.00 0.00	5% 29% 0% 0%	2 1 0 0	146,829.06 3,532.50 0.00 0.00	72% 6% 0% 0%	9 1 0 0	46,234.79 37,832.25 0.00 0.00	23% 65% 0% 0%	6 1 0 0	203,890.35 57,896.15 0.00 0.00	100% 100% 0% 0%	17 3 0 0
122 CONSULTANT PAYMENTS FOR CAPITAL ASSET PROJE 143 BUILDING IMPROVEMENTS 144 RECLAMATION OF STATE OWNED PROPERTY 148 LAND IMPROVEMENTS	20,109.86 0.00 0.00 0.00	99% 0% 0% 0%	1 0 0 0	0.00 0.00 0.00 0.00	0% 0% 0% 0%	0 0 0	249.73 0.00 0.00 0.00	1% 0% 0% 0%	1 0 0 0	20,359.59 0.00 0.00 0.00	100% 0% 0% 0%	2 0 0
149 LAND PURCHASES 150 BUILDING PURCHASE OR CONSTRUCTION 170 COMPUTER EQUIPMENT 171 COMPUTER SOFTWARE	0.00 0.00 0.00 0.00	0% 0% 0% 0%	0 0 0 0	0.00 0.00 71,109.62 5,767.00	0% 0% 41% 16%	0 0 1 1	0.00 0.00 103,598.58 31,392.10	0% 0% 59% 84%	0 0 1 2	0.00 0.00 174,708.20 37,159.10	0% 0% 100% 100%	0 0 2 3
TOTAL ASSETS	\$114,853.43	14%	9	\$366,107.86	46%	22	\$318,023.06	40%	19	\$798,984.35	100%	50
OTHER DISBURSEMENTS												
086 TAX MAPPING 088 BOND SALE COSTS 089 BANK COSTS 094 MISCELLANEOUS LAND EXPENSE 096 OTHER INTEREST & PENALTIES 153 DEBT SERVICE (LEASES - PRINCIPAL) 154 DEBT SERVICE (LEASES - INTEREST) 156 MEDICAL SERVICE PAYMENTS TOTAL OTHER DISBURSEMENTS	0.00 0.00 16,912.54 0.00 0.00 0.00 0.00 0.00 \$16,912.54	0% 0% 100% 0% 0% 0% 0% 0%	0 0 1 0 0 0 0 0	0.00 0.00 0.00 0.00 0.00 0.00 0.00 0.0	0% 0% 0% 0% 0% 0% 0% 0%	0 0 0 0 0 0 0	0.00 0.00 0.00 753.93 0.00 0.00 656.55	0% 0%	0 0 0 0 1 0 0 1	0.00 0.00 16,912.54 0.00 753.93 0.00 0.00 656.55	0% 0% 100% 0% 100% 0% 0% 100%	0 0 1 0 1 0 0 1 3
FISCAL YEAR TOTAL	\$1,104,311.07	22%	138	\$1,566,156.23	31%	92	\$2,388,677.02	47%	76	\$5,059,144.32	100%	306

WEST VIRGINIA UNIVERSITY AT PARKERSBURG HIGHER EDUCATION REPORT CARD OF WEST VIRGINIA BUSINESSES EQUIPMENT, COMMODITIES AND SERVICES FOR FISCAL YEAR 2003 JULY 01, 2002 THROUGH JUNE 30, 2003

EQUIPMENT, COMMODITY OR SERVICE	WEST VIRGIN AMOUNT		OR IUMBER	OUT OF STATAMOUNT	OUT OF STA WITH WES BRANCH AMOUNT	T VIRGIN I OFFICE	NIA	TOTALS FOR ALL VENDORS AMOUNT PCT NUMBER				
CURRENT EXPENSE												
020 OFFICE EXPENSE 021 PRINTING & BINDING 022 RENTAL EXPENSE 023 UTILITIES 024 TELECOMMUNICATIONS 025 CONTRACTUAL & PROFESSIONAL 029 VEHICLE RENTAL 030 RENTALS (MACHINES & MISC.) 031 ASSOC. DUES & PROFESSIONAL MEMBERSHIPS 032 FIRE, AUTO, BOND & OTHER INSURANCE 033 FOOD PRODUCTS 034 CLOTHING, HOUSEHOLD & RECREATION SUPPLIES 035 ADVERTISING & PROMOTION 036 VEHICLE OPERATING EXPENSE 037 RESEARCH, EDUCATIONAL & MEDICAL SUPPLIES 038 ROUTINE MAINTENANCE CONTRACTS 039 MANUFACTURING SUPPLIES 040 MERCHANDISE FOR RESALE 042 HOSPITALITY 043 EDUCATIONAL TRAINING (STIPENDS) 045 FARM EXPENSE 046 SUBSISTENCE 051 MISCELLANEOUS 052 TRAINING & DEVELOPMENT 053 POSTAL & FREIGHT 054 COMPUTER SUPPLIES	486.29 8,150.00 52,880.85 35,605.68 3,040.78 108,669.46 0.00 6,000.00 175.00 0.00 39.65 13,711.40 91.53 14,638.04 0.00 0.00 783.40 0.00 0.00 0.00 1.00 0.00 0.00 1.00 0.00 0.00 0.00 1.00 0.00 0.00 0.00 0.00 0.00 0.00	0% 44% 97% 7% 58% 0% 99% 5% 0% 0% 22% 2% 6% 0% 0% 0% 11% 0% 0% 11% 0% 9%	6 2 2 1 1 40 0 2 1 1 0 0 2 4 2 5 0 0 0 0 0 0 0 0 0 0 0 0 0 0 0 0 0 0	6,100.00 2,717.00 0.00 213,493.00 17,960.17 59,466.89 0.00 17,271.88 3,173.00 0.00 0.00 3,235.60 8,200.00 122.14 46,201.47 10,442.10 0.00 0.00 3,616.28 0.00 0.00 1,227.28 0.00 40,966.46 995.00 0.00	6% 15% 0% 40% 29% 0% 25% 95% 0% 4% 13% 2% 10% 0% 10% 0% 10% 0% 2% 0% 91% 2% 0%	1 1 0 1 4 20 0 3 5 0 0 1 3 1 9 3 0 0 1 0 0 0 0 0 0 0 0 0 0 0 0 0 0 0 0	103,318.02 7,628.02 1,374.88 283,859.42 41,792.12 17,891.60 4,256.90 0.00 0.00 0.00 68,674.64 40,011.14 5,324.23 190,753.21 18,761.83 0.00 8,758.50 30,765.56 0.00 0.00 0.00 50,572.79 0.00 4,129.16 44,618.50 0.00	41% 3% 53% 667% 100% 66% 0% 0% 95% 65% 96% 76% 64% 100% 87% 0% 0% 87% 0% 98%	2 1 1 3 2 1 1 1 2 0 0 0 0 1 1 1 1 3 2 0 0 0 1 1 0 0 0 0 1 0 0 0 0 0 0 0 0 0	109,904.31 18,495.02 54,255.73 532,958.10 62,793.07 186,027.95 4,256.90 69,345.61 3,348.00 0.00 71,949.89 61,922.54 5,537.90 251,592.72 29,203.93 0.00 8,758.50 35,165.24 0.00 0.00 0.00 58,453.02 0.00 45,109.27 50,294.58 0.00	100% 100% 100% 100% 100% 100% 100% 100%	9 4 3 5 7 61 1 7 6 0 0 4 8 4 17 5 0 1 6 0 7 6 0
057 ATTORNEY REIMBURSABLE EXPENSES 058 MISCELLANEOUS EQUIPMENT PURCHASES	0.00 8,572.80	0% 15%	0 1	0.00 27,895.95	0% 50%	0 4	0.00 18,853.20	0% 34%	0 4	0.00 55,321.95	0% 100%	0 9
TOTAL CURRENT EXPENSE	\$264,192.56	15%	86	\$463,084.22	27%	65	\$987,417.45	58%	35	\$1,714,694.23	100%	186
REPAIRS & ALTERATIONS												
061 OFFICE & COMMUNICATIONS EQUIP. REPAIRS 062 RESEARCH, EDUCATION & MED. EQUIP. REPAIRS 063 BUILDING & HOUSEHOLD EQUIP. REPAIRS 064 ROUTINE MAINTENANCE OF BUILDINGS 065 VEHICLE REPAIRS 066 ROUTINE MAINTENANCE OF GROUNDS 067 FARM & CONSTRUCTION EQUIP. REPAIRS 068 OTHER REPAIRS & ALTERATIONS	0.00 0.00 33,284.52 11,890.00 495.83 8,072.72 0.00 442.00	0% 0% 27% 77% 21% 24% 0% 34%	0 0 4 4 1 3 0	0.00 0.00 2,940.00 0.00 0.00 10,382.00 0.00	0% 0% 2% 0% 0% 30% 0%	0 0 1 0 0 2 0	2,845.69 4,637.45 89,127.11 3,477.00 1,919.91 15,739.21 5,326.82 842.33	100% 71% 23% 79% 46%	2 1 3 1 1 1 1	2,845.69 4,637.45 125,351.63 15,367.00 2,415.74 34,193.93 5,326.82 1,284.33		2 1 8 5 2 6 1 2
TOTAL REPAIRS & ALTERATIONS	\$54,185.07	28%	13	\$13,322.00	7%	3	\$123,915.52	65%	11	\$191,422.59	100%	27

WEST VIRGINIA UNIVERSITY AT PARKERSBURG HIGHER EDUCATION REPORT CARD OF WEST VIRGINIA BUSINESSES EQUIPMENT, COMMODITIES AND SERVICES FOR FISCAL YEAR 2003 JULY 01, 2002 THROUGH JUNE 30, 2003

EQUIPMENT, COMMODITY OR SERVICE ASSETS 070 OFFICE & COMMUNICATIONS EQUIPMENT 071 MEDICAL EQUPMENT 072 RESEARCH & EDUCATIONAL EQUIPMENT	WEST VIRGIN AMOUNT 17,015.04 0.00 0.00		DOR NUMBER _ 1 0 0	OUT OF STA AMOUNT 0.00 0.00 88.971.13		OR IUMBER _ 0 0 0 6	OUT OF STA WITH WES' BRANCH AMOUNT 66,813.90 0.00 2.378.72	T VIRGII I OFFICE	NIA	TOTALS FOR A AMOUNT 83,828.94 0.00 91.349.85		DORS NUMBER 3 0 7
073 HOUSEHOLD EQUIP. & FURNISHINGS	10,882.96	70%	1	0.00	0%	0	4,612.20	30%	i	15,495.16	100%	2
074 BUILDING EQUIPMENT 075 VEHICLES 076 LIVESTOCK, FARM & CONSTRUCTION EQUIPMENT 077 BOOKS & PERIODICALS	0.00 0.00 0.00 44.95	0% 0% 0% 0%	0 0 0 1	0.00 0.00 0.00 29,757.35	0% 0% 0% 60%	0 0 0 3	2,410.00 0.00 0.00 19,511.06	0% 0% 40%	1 0 0 2	2,410.00 0.00 0.00 49,313.36	0% 0% 100%	1 0 0 6
078 OTHER CAPITAL EQUIPMENT 120 CONTRACTOR PAYMENTS FOR CAPITAL ASSET PROJ 121 PURCHASE OF MATERIALS AND SUPPLIES 122 CONSULTANT PAYMENTS FOR CAPITAL ASSET PROJE	0.00 0.00 0.00 0.00	0% 0% 0% 0%	0 0 0	247,000.00 0.00 0.00 0.00	100% 0% 0% 0%	1 0 0 0	0.00 0.00 0.00 0.00	0% 0% 0% 0%	0 0 0	247,000.00 0.00 0.00 0.00	100% 0% 0% 0%	1 0 0 0
143 BUILDING IMPROVEMENTS144 RECLAMATION OF STATE OWNED PROPERTY148 LAND IMPROVEMENTS	158,422.50 0.00 0.00	100% 0% 0%	1 0 0	0.00 0.00 0.00	0% 0% 0%	0 0 0	0.00 0.00 0.00	0% 0% 0%	0 0 0	158,422.50 0.00 0.00	100% 0% 0%	1 0 0
149 LAND PURCHASES 150 BUILDING PURCHASE OR CONSTRUCTION 170 COMPUTER EQUIPMENT 171 COMPUTER SOFTWARE	0.00 0.00 3,065.00 0.00	0% 0% 2% 0%	0 0 1 0	0.00 0.00 133,497.07 16,062.31	0% 0% 73% 34%	0 0 1 3	0.00 0.00 46,216.06 31,063.16	0% 0% 25% 66%	0 0 1 4	0.00 0.00 182,778.13 47,125.47	0% 0% 100% 100%	0 0 3 7
TOTAL ASSETS	\$189,430.45	22%	5	\$515,287.86	59%	14	\$173,005.10	20%	12	\$877,723.41	100%	31
OTHER DISBURSEMENTS												
086 TAX MAPPING 088 BOND SALE COSTS 089 BANK COSTS 094 MISCELLANEOUS LAND EXPENSE 096 OTHER INTEREST & PENALTIES 153 DEBT SERVICE (LEASES - PRINCIPAL) 154 DEBT SERVICE (LEASES - INTEREST) 156 MEDICAL SERVICE PAYMENTS TOTAL OTHER DISBURSEMENTS	0.00 0.00 0.00 0.00 0.00 0.00 0.00 0.0	0% 0% 0% 0% 0% 0% 0% 0%	0 0 0 0 0 0	0.00 0.00 0.00 0.00 0.00 0.00 0.00 0.0	0% 0% 0% 0% 0% 0% 0% 0%	0 0 0 0 0 0	0.00 0.00 0.00 0.00 0.00 0.00 0.00 0.0	0% 0% 0% 0% 0% 0% 0%	0 0 0 0 0 0 0	0.00 0.00 0.00 0.00 0.00 0.00 0.00 0.0	0% 0% 0% 0% 0% 0% 0%	0 0 0 0 0 0 0
FISCAL YEAR TOTAL	\$507,808.08	18%	104	\$991,694.08	36%	82	\$1,284,338.07	46%	58	\$2,783,840.23	100%	244

HIGHER EDUCATION POLICY COMMISSION OFFICE HIGHER EDUCATION REPORT CARD OF WEST VIRGINIA BUSINESSES EQUIPMENT, COMMODITIES AND SERVICES FOR FISCAL YEAR 2003 JULY 01, 2002 THROUGH JUNE 30, 2003

EQUIPMENT, COMMODITY OR SERVICE	WEST VIRGIN AMOUNT		OR IUMBER	OUT OF STA AMOUNT	OUT OF STAT WITH WEST BRANCH AMOUNT	VIRGIN	IA	TOTALS FOR ALL VENDORS AMOUNT PCT NUMBER				
CURRENT EXPENSE												
020 OFFICE EXPENSE 021 PRINTING & BINDING 022 RENTAL EXPENSE 023 UTILITIES 024 TELECOMMUNICATIONS 025 CONTRACTUAL & PROFESSIONAL 029 VEHICLE RENTAL 030 RENTALS (MACHINES & MISC.) 031 ASSOC. DUES & PROFESSIONAL MEMBERSHIPS 032 FIRE, AUTO, BOND & OTHER INSURANCE 033 FOOD PRODUCTS 034 CLOTHING, HOUSEHOLD & RECREATION SUPPLIES 035 ADVERTISING & PROMOTION 036 VEHICLE OPERATING EXPENSE 037 RESEARCH, EDUCATIONAL & MEDICAL SUPPLIES 038 ROUTINE MAINTENANCE CONTRACTS 039 MANUFACTURING SUPPLIES 040 MERCHANDISE FOR RESALE 042 HOSPITALITY 043 EDUCATIONAL TRAINING (STIPENDS) 045 FARM EXPENSE 046 SUBSISTENCE 051 MISCELLANEOUS 052 TRAINING & DEVELOPMENT 053 POSTAL & FREIGHT 054 COMPUTER SUPPLIES	197.87 54,999.78 405,518.45 0.00 24,986.16 283,226.70 400.00 0.00 0.00 0.00 0.00 20,865.99 30.19 0.00 13,696.00 0.00 0.00 41,243.45 0.00 0.00 787.78 0.00 51,444.82 0.00 31,855.50	0% 60% 100% 20% 29% 100% 77% 2% 0% 0% 38% 16% 0% 95% 0% 0% 53% 0% 0% 53% 0% 0%	4 9 5 0 6 87 1 4 4 0 0 0 6 1 0 0 1 0 0 0 1 1 0 0 0 0 1 0 0 0 0	91,753.76 36,180.25 1,701.06 0.00 97,003.79 705,089.66 0.00 6,193.46 24,841.00 0.00 34,253.70 161.31 0.00 731.85 0.00 0.00 37,286.25 0.00 0.00 759.78 0.00 6,976.82 26,506.22	100% 40% 0% 0% 80% 71% 0% 23% 98% 0% 0% 62% 84% 0% 5% 0% 0% 47% 0% 0% 47% 0% 0% 12%	11 1 0 11 51 0 2 22 0 0 0 7 1 0 2 0 0 0 0 0 0 0 0 0 0 0 0 0 0 0 0 0	0.00 0.00 0.00 0.00 0.00 0.00 0.00 0.0	0% 0% 0% 0% 0% 0% 0% 0% 0% 0% 0% 0% 0% 0		91,951.63 91,180.03 407,219.51 0.00 121,989.95 988,316.36 400.00 26,897.46 25,296.00 0.00 0.00 55,119.69 191.50 0.00 14,427.85 0.00 78,529.70 0.00 0.00 1,547.56 0.00 58,421.64 26,506.22 31,855.50	100% 100% 100% 100% 100% 100% 100% 0% 0% 100% 0% 100% 0% 100% 0% 100% 0% 100% 0% 100% 0%	15 10 6 0 17 138 1 6 26 0 0 13 2 0 3 0 0 21 0 0 12 0 12 0 14 5 0 0 15 0 0 0 0 0 0 0 0 0 0 0 0 0 0 0
057 ATTORNEY REIMBURSABLE EXPENSES 058 MISCELLANEOUS EQUIPMENT PURCHASES	2,371.84 3,636.48	100% 52%	1 1	0.00 3,303.83	0% 48%	0	0.00 0.00	0% 0%	0	2,371.84 6,940.31	100% 100%	1 3
TOTAL CURRENT EXPENSE	\$956,420.01	47%	168	\$1,072,742.74	53%	127	\$0.00	0%	0	\$2,029,162.75	100%	295
REPAIRS & ALTERATIONS												
061 OFFICE & COMMUNICATIONS EQUIP. REPAIRS 062 RESEARCH, EDUCATION & MED. EQUIP. REPAIRS 063 BUILDING & HOUSEHOLD EQUIP. REPAIRS 064 ROUTINE MAINTENANCE OF BUILDINGS 065 VEHICLE REPAIRS 066 ROUTINE MAINTENANCE OF GROUNDS 067 FARM & CONSTRUCTION EQUIP. REPAIRS 068 OTHER REPAIRS & ALTERATIONS	509.29 0.00 0.00 4,000.00 0.00 0.00 0.00	6% 0% 0% 100% 0% 0% 0%	1 0 0 1 0 0 0	8,088.56 0.00 0.00 0.00 1,125.73 0.00 0.00	94% 0% 0% 0% 100% 0% 0%	1 0 0 0 1 0 0	0.00 0.00 0.00 0.00 0.00 0.00 0.00	0% 0% 0% 0% 0% 0% 0%	0 0 0 0 0 0	8,597.85 0.00 0.00 4,000.00 1,125.73 0.00 0.00	100% 0% 0% 100% 100% 0% 0%	2 0 0 1 1 0 0
TOTAL REPAIRS & ALTERATIONS	\$4,509.29	33%	2	\$9,214.29	67%	2	\$0.00	0%	0	\$13,723.58	100%	4

HIGHER EDUCATION POLICY COMMISSION OFFICE HIGHER EDUCATION REPORT CARD OF WEST VIRGINIA BUSINESSES EQUIPMENT, COMMODITIES AND SERVICES FOR FISCAL YEAR 2003 JULY 01, 2002 THROUGH JUNE 30, 2003

EQUIPMENT, COMMODITY OR SERVICE	WEST VIRGIN AMOUNT		OR NUMBER _	OUT OF STA AMOUNT		OOR NUMBER _	OUT OF STA WITH WEST BRANCH AMOUNT	VIRGIN OFFICE	AIA	TOTALS FOR A AMOUNT		DORS NUMBER
ASSETS												
070 OFFICE & COMMUNICATIONS EQUIPMENT 071 MEDICAL EQUPMENT 072 RESEARCH & EDUCATIONAL EQUIPMENT 073 HOUSEHOLD EQUIP. & FURNISHINGS 074 BUILDING EQUIPMENT 075 VEHICLES 076 LIVESTOCK, FARM & CONSTRUCTION EQUIPMENT 077 BOOKS & PERIODICALS 078 OTHER CAPITAL EQUIPMENT 120 CONTRACTOR PAYMENTS FOR CAPITAL ASSET PROJ 121 PURCHASE OF MATERIALS AND SUPPLIES 122 CONSULTANT PAYMENTS FOR CAPITAL ASSET PROJE 143 BUILDING IMPROVEMENTS 144 RECLAMATION OF STATE OWNED PROPERTY 148 LAND IMPROVEMENTS	25,661.54 0.00 0.00 0.00 0.00 0.00 0.00 0.00 0.00 0.00 0.00 0.00 0.00 0.00	73% 0% 0% 0% 0% 0% 0% 0% 0% 0% 0% 0%	3 0 0 0 0 0 0 0 0 0 0	9,371.49 0.00 0.00 0.00 0.00 0.00 0.00 0.00 0.00 0.00 0.00 0.00 0.00 0.00	27% 0% 0% 0% 0% 0% 0% 0% 0% 0% 0%	3 0 0 0 0 0 0 0 0 0	0.00 0.00 0.00 0.00 0.00 0.00 0.00 0.0	0% 0% 0% 0% 0% 0% 0% 0% 0% 0% 0%	0 0 0 0 0 0 0 0 0	35,033.03 0.00 0.00 0.00 0.00 0.00 0.00 0.00 0.00 0.00 0.00 0.00 0.00 0.00	100% 0% 0% 0% 0% 0% 0% 0% 0% 0% 0%	6 0 0 0 0 0 0 0 0 0
150 BUILDING PURCHASE OR CONSTRUCTION 170 COMPUTER EQUIPMENT	0.00 0.00	0% 0%	0 0	0.00 18,106.44	0% 100%	0 4	0.00 0.00	0% 0%	0 0	0.00 18,106.44	0% 100%	0 4
171 COMPUTER SOFTWARE	0.00	0%	0	514.94	100%	1	0.00	0%	0	514.94	100%	1
TOTAL ASSETS	\$25,661.54	48%	3	\$27,992.87	52%	8	\$0.00	0%	0	\$53,654.41	100%	11
OTHER DISBURSEMENTS												
086 TAX MAPPING 088 BOND SALE COSTS 089 BANK COSTS 094 MISCELLANEOUS LAND EXPENSE 096 OTHER INTEREST & PENALTIES 153 DEBT SERVICE (LEASES - PRINCIPAL) 154 DEBT SERVICE (LEASES - INTEREST) 156 MEDICAL SERVICE PAYMENTS TOTAL OTHER DISBURSEMENTS	0.00 0.00 0.00 0.00 0.00 0.00 0.00 0.0	0% 0% 0% 0% 0% 0% 0%	0 0 0 0 0 0 0	0.00 0.00 0.00 0.00 0.00 0.00 0.00 0.0	0% 0% 0% 0% 0% 0% 0% 0%	0 0 0 0 0 0	0.00 0.00 0.00 0.00 0.00 0.00 0.00 0.0	0% 0% 0% 0% 0% 0% 0%	0 0 0 0 0 0 0	0.00 0.00 0.00 0.00 0.00 0.00 0.00 0.0	0% 0% 0% 0% 0% 0% 0%	0 0 0 0 0 0
FISCAL YEAR TOTAL	\$986,590.84	47%	173	\$1,109,949.90	53%	137	\$0.00	0%	0	\$2,096,540.74	100%	310

Note: This report was generated by WVFIMS, the State's Financial Information System. WVFIMS does not recognize the Out-of-State Vendor with West Virginia Branch Office parameter, so vendors in this category are included in the Out-of-State Vendor columns.

WEST VIRGINIA NETWORK FOR EDUCATIONAL TELECOMPUTING HIGHER EDUCATION REPORT CARD OF WEST VIRGINIA BUSINESSES EQUIPMENT, COMMODITIES AND SERVICES FOR FISCAL YEAR 2003 JULY 01, 2002 THROUGH JUNE 30, 2003

EQUIPMENT, COMMODITY OR SERVICE	WEST VIRGINIA VENDOR AMOUNT PCT NUMBER			OUT OF STA		OR IUMBER	OUT OF STA' WITH WEST BRANCH AMOUNT	VIRGIN	IIA	TOTALS FOR ALL VENDORS AMOUNT PCT NUMBER			
CURRENT EXPENSE													
020 OFFICE EXPENSE 021 PRINTING & BINDING 022 RENTAL EXPENSE 023 UTILITIES 024 TELECOMMUNICATIONS 025 CONTRACTUAL & PROFESSIONAL 029 VEHICLE RENTAL 030 RENTALS (MACHINES & MISC.) 031 ASSOC. DUES & PROFESSIONAL MEMBERSHIPS 032 FIRE, AUTO, BOND & OTHER INSURANCE 033 FOOD PRODUCTS 034 CLOTHING, HOUSEHOLD & RECREATION SUPPLIES 035 ADVERTISING & PROMOTION 036 VEHICLE OPERATING EXPENSE 037 RESEARCH, EDUCATIONAL & MEDICAL SUPPLIES 038 ROUTINE MAINTENANCE CONTRACTS 039 MANUFACTURING SUPPLIES 040 MERCHANDISE FOR RESALE 042 HOSPITALITY 043 EDUCATIONAL TRAINING (STIPENDS) 045 FARM EXPENSE 046 SUBSISTENCE 051 MISCELLANEOUS 052 TRAINING & DEVELOPMENT 053 POSTAL & FREIGHT 054 COMPUTER SUPPLIES 056 ATTORNEY LEGAL SERVICE PAYMENTS 057 ATTORNEY LEGAL SERVICE PAYMENTS 058 MISCELLANEOUS EQUIPMENT PURCHASES	89.10 0.00 1,200.00 11,201.54 414,719.81 34,207.40 0.00 15,661.63 100.00 0.00 0.00 0.00 27.00 0.00 32,326.84 0.00 0.00 300.00 0.00 0.00 0.00 0.00 0	0% 0% 99% 100% 17% 0% 19% 0% 0% 0% 0% 1% 0% 0% 0% 0% 0% 0% 0% 0% 0% 0% 0% 0% 0%	1 0 1 3 40 8 0 3 1 0 0 0 0 0 0 0 0 0 0 0 0 0 0 0 0 0	6,843.30 0.00 0.00 0.00 0.00 60,519.12 155,410.00 63,681.43 24,563.50 0.00 0.00 0.00 2,441.99 0.00 2,124,449.87 0.00 0.00 0.00 0.00 0.00 0.00 0.00 0	27% 0% 0% 0% 3% 77% 0% 78% 100% 0% 0% 0% 0% 0% 0% 0% 0% 0% 0% 0% 0%	3 0 0 0 3 5 0 5 7 0 0 0 0 0 5 0 0 0 0 0 0 0 0 0 0	18,667.00 1,790.03 7.96 0.00 1,896,358.09 13,364.48 0.00 1,879.00 0.00 0.00 2,055.37 1,576.68 0.00 371,635.96 0.00 0.00 608.75 0.00 0.00 0.00 0.00 0.00 0.00 0.00 0	100% 1% 0% 80% 7% 0% 2% 0% 0% 0%	1 1 1 0 3 1 0 0 0 0 1 1 0 0 0 0 0 0 0 0	25,599.40 1,790.03 1,207.96 111,091.54 2,371,597.02 202,981.88 0.00 81,222.06 24,663.50 0.00 0.00 2,055.37 4,045.67 0.00 0,00 2,528,412.67 0.00 0.00 908.75 0.00 0.00 0.00 9716.61 14,395.02 0.00 0.00	100% 100% 100% 100% 100% 100% 100% 0% 100% 0% 100% 0% 0% 0% 0% 0% 0% 0% 0% 0% 0% 0%	5 1 2 3 46 14 0 9 8 0 0 0 1 7 0 0 0 0 0 0 0 0 0 0 0 0 0 0 0	
TOTAL CURRENT EXPENSE	\$615,812.32	11%	64	\$2,443,058.42	45%	40	\$2,320,816.74	43%	17	\$5,379,687.48	100%	121	
REPAIRS & ALTERATIONS 061 OFFICE & COMMUNICATIONS EQUIP. REPAIRS 062 RESEARCH, EDUCATION & MED. EQUIP. REPAIRS 063 BUILDING & HOUSEHOLD EQUIP. REPAIRS 064 ROUTINE MAINTENANCE OF BUILDINGS 065 VEHICLE REPAIRS 066 ROUTINE MAINTENANCE OF GROUNDS 067 FARM & CONSTRUCTION EQUIP. REPAIRS	0.00 0.00 0.00 819.00 0.00 0.00	0% 0% 0% 100% 0% 0%	0 0 0 1 0 0	0.00 0.00 0.00 0.00 0.00 0.00 0.00	0% 0% 0% 0% 0% 0%	0 0 0 0 0	95.00 13.49 0.00 0.00 0.00 0.00		1 1 0 0 0 0	95.00 13.49 0.00 819.00 0.00 0.00	100% 100% 0% 100% 0% 0%	1 1 0 1 0 0	
068 OTHER REPAIRS & ALTERATIONS TOTAL REPAIRS & ALTERATIONS	0.00 0.00 \$819.00	0% 88%	0	0.00	0% 0%	0	0.00 0.00 \$108.49	0%	0 2	0.00 0.00 \$927.49	0% 100%	3	
I O I AL I AIRO & ALI LIVATIONO	ψυ 13.00	00 /0	'	ψ0.00	0 /0	U	ψ100.48	12/0	_	Ψ321.43	10070	3	

WEST VIRGINIA NETWORK FOR EDUCATIONAL TELECOMPUTING HIGHER EDUCATION REPORT CARD OF WEST VIRGINIA BUSINESSES EQUIPMENT, COMMODITIES AND SERVICES FOR FISCAL YEAR 2003 JULY 01, 2002 THROUGH JUNE 30, 2003

EQUIPMENT, COMMODITY OR SERVICE ASSETS	WEST VIRGIN AMOUNT	IA VENDO PCT N		OUT OF STA AMOUNT		OR IUMBER	OUT OF STA WITH WES' BRANCH AMOUNT	Γ VIRGIN	IA	TOTALS FOR A AMOUNT		DORS NUMBER
070 OFFICE & COMMUNICATIONS EQUIPMENT 071 MEDICAL EQUPMENT 072 RESEARCH & EDUCATIONAL EQUIPMENT 073 HOUSEHOLD EQUIP. & FURNISHINGS 074 BUILDING EQUIPMENT 075 VEHICLES 076 LIVESTOCK, FARM & CONSTRUCTION EQUIPMENT 077 BOOKS & PERIODICALS 078 OTHER CAPITAL EQUIPMENT 120 CONTRACTOR PAYMENTS FOR CAPITAL ASSET PROJ 121 PURCHASE OF MATERIALS AND SUPPLIES	0.00 0.00 0.00 0.00 0.00 0.00 0.00 0.0	0% 0% 0% 0% 0% 0% 0% 0% 0%	0 0 0 0 0 0 0	0.00 0.00 0.00 0.00 0.00 0.00 0.00 0.0	0% 0% 0% 0% 0% 0% 0% 0% 0%	0 0 0 0 0 0 0	1,423.50 0.00 0.00 0.00 0.00 0.00 0.00 547.00 0.00 0.00	0% 0% 0% 0% 0% 0% 100% 0% 0%	1 0 0 0 0 0 0 0	1,423.50 0.00 0.00 0.00 0.00 0.00 547.00 0.00 0.00	100% 0% 0% 0% 0% 0% 100% 0%	1 0 0 0 0 0 0 1 0 0
 122 CONSULTANT PAYMENTS FOR CAPITAL ASSET PROJE 143 BUILDING IMPROVEMENTS 144 RECLAMATION OF STATE OWNED PROPERTY 148 LAND IMPROVEMENTS 149 LAND PURCHASES 150 BUILDING PURCHASE OR CONSTRUCTION 170 COMPUTER EQUIPMENT 171 COMPUTER SOFTWARE 	0.00 0.00 0.00 0.00 0.00 0.00 3,568.40	0% 0% 0% 0% 0% 0% 7% 0%	0 0 0 0 0 0 1	0.00 0.00 0.00 0.00 0.00 0.00 3,299.00 865,354.60	0% 0% 0% 0% 0% 0% 7% 100%	0 0 0 0 0 0 1 9	0.00 0.00 0.00 0.00 0.00 0.00 42,432.49 0.00	0% 0% 0% 0% 0% 0% 86%	0 0 0 0 0 0 2	0.00 0.00 0.00 0.00 0.00 0.00 49,299.89 865,354.60	0% 0% 0% 0% 0% 0% 100%	0 0 0 0 0 0 4 9
TOTAL ASSETS OTHER DISBURSEMENTS	\$3,568.40	0%	1	\$868,653.60	95%	10	\$44,402.99	5%	4	\$916,624.99	100%	15
086 TAX MAPPING 088 BOND SALE COSTS 089 BANK COSTS 094 MISCELLANEOUS LAND EXPENSE 096 OTHER INTEREST & PENALTIES 153 DEBT SERVICE (LEASES - PRINCIPAL) 154 DEBT SERVICE (LEASES - INTEREST) 156 MEDICAL SERVICE PAYMENTS TOTAL OTHER DISBURSEMENTS	0.00 0.00 0.00 0.00 0.00 0.00 0.00 0.0	0% 0% 0% 0% 0% 0% 0%	0 0 0 0 0 0 0	0.00 0.00 0.00 0.00 0.00 0.00 0.00 0.0	0% 0% 0% 0% 0% 0% 0%	0 0 0 0 0 0	0.00 0.00 0.00 0.00 0.00 0.00 0.00 0.0	0% 0% 0% 0% 0% 0% 0%	0 0 0 0 0 0 0	0.00 0.00 0.00 0.00 0.00 0.00 0.00 0.0	0% 0% 0% 0% 0% 0% 0%	0 0 0 0 0 0 0
FISCAL YEAR TOTAL	\$620,199.72	10%	66	\$3,311,712.02	53%	50	\$2,365,328.22	38%	23	\$6,297,239.96	100%	139